


# Nuclear Power Generation in New Zealand

# Report of the Royal Commission of Inquiry





This eBook is a reproduction produced by the National Library of New Zealand from source material that we believe is not currently covered by copyright. Additional physical and digital editions are available from the National Library of New Zealand.

The original publication details are as follows:

Title: Nuclear power generation in New Zealand: report of the Royal Commission of Inquiry

Author: Royal Commission on Nuclear Power Generation in New Zealand

NLNZ Identifier: 93659

URI: http://natlib.govt.nz/records/21419129

Published: Government Printer, Wellington, N.Z., 1978

IF UNCLAIMED RETURN TO JOHN KIRK, M.P. PARLIAMENT BUILDING WELLINGTON.



## Nuclear Power Generation in New Zealand

REPORT OF THE ROYAL COMMISSION OF INQUIRY

Presented to the House of Representatives by Command of His Excellency the Governor-General

BY AUTHORITY: E. C. KEATING, GOVERNMENT PRINTER, WELLINGTON, NEW ZEALAND—1978 IF UNCLAIMED RETURN TO JOHN KIRK, M.P. PARLIAMENT BUILDING WELLINGTON.

## Nuclear Power Generation in New Zealand

REPORT OF THE ROYAL COMMISSION OF INQUIRY

Presented to the House of Representatives by Command of His Excellency the Governar-General

EATING GOVERNMENT PERVIER. WELLINGTON, NEW ZEALAND

## THE ROYAL COMMISSION ON NUCLEAR POWER GENERATION IN NEW ZEALAND

### Chairman

The Right Honourable Sir THADDEUS PEARCEY MCCARTHY, K.B.E.

### Members

IAN D. BLAIR, M.B.E. VIVIENNE M. BOYD BRUCE S. LILEY LINDSAY A. RANDERSON

## Staff

Secretary: L. T. Heath Research Officer: J. F. de Lisle Editorial Officer: H. W. Orsman

#### Secretariat

R. E. Beeby Mrs M. M. E. McDonald

## THE ROYAL COMMISSION ON NUCLEAR POWER GENERATION IN NEW ZEALAND

#### (Inderman

The Right Honourable Sir THABDEUS PEARCEY MCCARTHY, K.B.E.

Members

IAN D. BIAIR, MAR Viviesse M. Boyd Brucs S. Litey Leydray A. Randerson

Staff

Secretary: L. T. Heath Research Officer: J. F. de Liste Editorial Officer: H. W. Orsman

Secretariat R. E. Beeby Mrs M. M. E. McDonald

## TABLE OF CONTENTS

Cha	ation of Electricity by Nuclear Power	he Gener		Page
	Warrants ,	The Stre		11
	Letter of Transmittal			15
	PART I			
1				
1.	THE NATURE AND SCOPE OF THE INQUIRY			17
	Introduction			17
	Factors Shaping Our Thinking and Report		•••	18
	Background to the Inquiry			19
	Interpretation of Warrant and Range of Inquiry			22
	The Progress of the Inquiry			23
2.	THE OVERVIEW			
4.				00
	Introduction		••••	28
	Changes in Official Viewpoints			28
	Continuation of the Royal Commission's Task		•••	30
	The World Energy Scene			30
	Nuclear Power—Íts Place in the World Energy S	cene		33
	Public Acceptability			35
	Information and Education			36
	The Case for Nuclear Power in New Zealand			37
	Electricity Generation in New Zealand			38
	Future Electricity Consumption			41
	Our Appreciation of Future Demand			43
	Conclusions	Campa.		45
	Maintenance of the Nuclear Option	Ummo D		46
	Likely Consequences of a Nuclear Power Program			48
	Environmental Consequences			48
	Moral and Social Implications			50
	Consequences for Health			51
				52
	1			
	Licensing and Control			53
	The Cost of Nuclear Power			54
	Overall Future Implications			55
	Summation	···· od l		57
	DADT II			
~	PART II			
3.	THE ENERGY PROBLEM			
	Introduction			59
	Units and Definitions			59
	World Energy Consumption and Resources			60
	World Energy Consumption			61
	World Energy Resources			62
	Fossil Fuels			66
	Uranium			68
	Thorium	TIOBETO		70
155	Renewable Energy Resources	douboth		70
	New Zealand Energy Consumption and Resource	es	9	71
	Energy Strategies	he Poten		73
	New Zealand Energy Research	Domesti		74
	Energy Consumption and Social Organization	Comme		77
	Energy Consumption and Social Organisation			
	Conclusion		• • • •	79

4.	NUCLEAR POWER Introduction	TO B	LABL	·		80
	The Generation of Electricity					81
	The Steam Cycle				-	81
	Reactor Physics		lattim	r of Tures		84
	Power Reactor Types					87
	Fuel Cycles					92
	Radiation					92
	Fuel Processes	mo an				94
	The Status of Nuclear Power					97
	Cost					99
		Autoba				100
	Proliferation					101
	Safety	bu	I 10 22			102
	Future Growth					102
	E : D					103
	Fusion Reactors			arrobori		107
5.	PUBLIC ACCEPTABILITY					
5.	T					109
				1		109
	United States			0		
	Canada			Problems		111
	Britain		don antes			113
			·····			114
	New Zealand		Servers .			116
	The Phillips Study (1975)	··· Const				116
	The Ericksen Study (1975)		reciación			116
	Campaign Half Million					117
	Community Organisations	entrou Vie	debo some			118
	Information and Education					119
	PAR					
~						
6.	THE NZED PROPOSALS					100
	Introduction					122
	Estimated Demand		1 DTL			124
			i			125
	"Decision in Principle"	phonetra				126
	The Scope of the Proposal					127
	Problems Raised by the Pro	posal				128
7.	ELECTRICITY GENERATION IN	NEW ZE	ALAND			3.
	Introduction					133
						136
	Indigenous Energy Resources					140
	Future Development					149
	Load Matching					151
			25			152
8.	ELECTRICITY CONSUMPTION I	N NEW 7	FALAND			
0.	T . 1					153
	Present Patterns of Consumpt		Guong als	Keneve		155
	The Potential Markets for Elec	ctricity	Consid Da			154
	Domestic Sector	currenty	sigoin			157
	Domestic Sector Commercial and Industrial	Sectors	beed break	1. (C) Y 2.		160
	Transport Sector	Sectors	outrosho.	Process.		163
	I TAUSDOLL SECTOR					10.3

Conservation and Substit	ution	g.Britain	Excludin	.Europe	16:
Space Heating				.Britain	164
Water Heating				.Canada	16
Combined Heat and Po	ower Gen	eration	brel	A New	16
Substitution				.Conclus	16
Future Growth					16

## PART IV

9.	ENVIRONMENTAL CONSEQUENCES				
	Introduction				173
	Siting				173
	Seismic Considerations				174
	Environmental Considerations		spital Cost		175
	Engineering Considerations		no O vhueson		176
	Communication with Local People		Bo erano vel		177
	Environmental Comparisons: Hydro	and		Sol	177
	Waste Management	RINS	eral Comme		182
	Decommissioning		apital Costs	0	187
	Pollution	200 h	nit Costs (o		187
			VIER	Sum	107
10.	MORAL AND SOCIAL CONSIDERATIONS				
	Introduction		AUTOT DA		190
	The Use of the World's Resources		nononbo		191
	Possible Links with Nuclear Weapons	0009	wth Beyond	010	192
	Legacy of Radioactive Waste	O pin	eral Econori		192
	The Illicit Use of Nuclear Materials		nocess Heat		193
	Proliferation of Nuclear Weapons	cuardi	lectricity's S		196
	Civil Liberties and Nuclear Safeguards	intent	apital Sequ	0	198
		110 .	he Depiction		150
11.	HEALTH CONSEQUENCES				
255	Introduction				200
	Units of Absorbed Radiation		apital Requi	0	200
	Natural and Man-made Radiation	10103	A rewoower R		200
	The Effects of Ionising Radiation on Ce		eator Type		201
	Permitted Limits of Radiation Exposur		avironment.		202
		e			
	Surveillance and Monitoring Overseas		noteulono	····	208
12	ACCIDENTS AND COMPENSATION				
	Introduction			24	210
	Introduction Quantification of Risk	10.0	bhoW. bet		211
	Frequency of Accidents				212
	Accident Consequences				216
	Accident Consequences and New Zeala	nd			218
	Compensation and Insurance	inci	in the second		220
	Atomic Risks Pools				221
	The Nuclear Exclusion Clause				
					222
	Nuclear Insurance				
	The New Zealand Situation				224
	Recommendations for Insurance Action	n	(210		228
13.	THE REGULATORY CONTROL OF NUCLE	CAR I	NSTALLATI	ONS	
13.					229
	Regulatory Control Systems—Options	and	Choices		
	The United States				
	and Onned States				404

	Europe Excluding Britain Britain Canada A New Zealand Nuclear Reg	betitution	n and Sul	mservatio	a.,	234
	Britain		···· anite	Space.He		235
	Canada		gaita:	Water.He		236
	A New Zealand Nuclear Reg	ulatory Au	athority	Combine		237
	Conclusions			Subminut		239
14.	THE COST OF NUCLEAR POWE	ER				
	Introduction Historical Escalation of Capi	PART				241
	Historical Escalation of Capi	tal Costs	TAL CONT	ROWNER		242
	Submissions about Nuclear I	Power Cos	ts	constant out		244
	The NZED Submissions					244
	Submissions about Nuclear H The NZED Submissions Environmental Defence So	ciety Inc.	Submissi	on		254
	Capital Cost Estimates of I	Ecology A	ction (Ota	ago) Inc.		254
	Treasury Comments on the	e NZED E	Lconomic	Comparis	sons	255
	Likely Costs of Nuclear Powe	er		Common		257
	Decommissioning Costs					260
	General Comments					261
	Capital Costs					261
	Unit Costs (or Costs per k	Wh)				262
	General Comments Capital Costs Unit Costs (or Costs per k <sup>1</sup> Summary					264
	TIONS					
15.	OVERALL FUTURE IMPLICATI	ONS				
191	Introduction					265
	OVERALL FUTURE IMPLICATI Introduction Growth Beyond 2000 AD	1	/			266
	General Economic Considera	ations				268
	Process Heat Electricity's Share of the E					268
	Electricity's Share of the E	nergy Ma	rket			270
	Capital Requirements The Depletion of Indigeno Conservation Techniques					271
	The Depletion of Indigeno	us Resour	ces			272
	Conservation Techniques	23				274
						274
	Capital Requirements					276
	Manpower Requirements					276
	Reactor Type and Fuel Re	quiremen	ts			277
	Environmental Aspects					278
	A Possible Nuclear Power Pr Capital Requirements Manpower Requirements Reactor Type and Fuel Re Environmental Aspects Training Conclusion					278
	Conclusion					279
TAB						
21	Estimated World Consumption	on Recor				
J.1	Resources of Coal, Oil, and N	Jatural Ga	e 1975	COLIVES A	inu	62
39	Primary Energy Consumption	(in thousa	nds of ter	ajoules)		71
33	Consumer Energy (in thousand	ls of teraio	ules)	ajoures)		72
34	Consumer Energy Use by Secto	r 1975 (in	n netaioul	(29		72
3 5	Key features in the Three NZE.	RDC Scen	arios			76
61	Projections of Average Annua	1 Percent	age Incre	ase in T	otal	10
0.1	Energy Demand in New Zeal	and	age mere	asc m 1	otai	125
6.9	Energy Demand in New Zeal Maximum Annual Energy Pote	ential	12 hade	Suray -		131
6.2	Electrical Energy Sources Addi	tional to 1	976 Powe	r Plan		131
7 1	Possible Programme for Fun	rther Hw	dro and	Geother	mal	151
/.1	Development to the Year 200	0 AD	and and	ocomen	inai	145
79	The Completed 1977 Power Pla	n		TOTAL		149
1.4	The completed 15// Lower 116	***				110

7.3 Possible Electrical Energy Contributions in the year 2000 from Various Sources (additional to those in table 7.2) ... 150

8

8.1 Electricity Consumption by Sector	154
8.2 Typical Electricity Consumption for an Average All-Electric	155
Home (Middle region of New Zealand)	
8.3 Heat Use in Industry (GWh per year)	156
8.4 Electricity Consumption in Terms of End Use	157
8.5 Electricity Requirements for the Non-Domestic Sector for the Year 2000 (excludes large forest-based and metal-smelting	
industries)	162
8.6 The Average Delivered Price of Electricity (as at 1 April	164
1977) D. D. L. M	104
11.1 Terrestrial Gamma-Ray Background in Various Locations in	001
Wellington	201
11.2 Radiation Exposure of New Zealand Residents	202
12.1 Consequences of an Extremely Serious Accident	217
14.1 Nuclear Power Station Capital Costs	246
14.2 Comparative Costs of Alternative Forms of Base-Load	240
Electricity Generation	249
14.3 Interest and Repayment of the PWR Power Station Cost per Unit of Energy	250
14.4 Cost of Initial and Replacement Fuel for a $2 \times 600$ MWe	
Nuclear Station (PWR)	251
14.5 Operation and Maintenance Costs for Nuclear Power	
Stations	252
14.6 Other Costs for Nuclear Generation	252
14.7 Total Cost of the Energy at the Power Station: Nuclear	
(PWR)	253
14.8 Cost of Delivered Energy from a Nuclear Power Station	253
15.1 Electricity Demand 2010 and 2020	
15.2 Consumer Energy in GWh per annum	270
Appendix C. 1 Scenario Assumptions	289
Appendix C. 2 Scenario Consumptions (in thousand GWh)	290

## FIGURES

3.1 Energy Flow in the World from Natural Sources	61
3.2 Historical View of Resource-Supply Meeting Demands for the	63
Non-communist World (1955–1972)	05
3.3 Historical Resource Utilisation by Demand Sector for the Non-	~ .
communist World, 1972 (not including processing losses)	64
3.4 Non-communist World Energy Resources (billion (109) tons oil	
	65
equivalent) 3.5 Possible Non-communist World Oil Supply	67
3.6 Estimated World Resources of Uranium Recoverable at Costs	
up to \$130/kgU (as of January 1977)	69
6.1 Projections of Electricity Use to the Year 2001 (Scenario	
approach)	130
approach) 7.1 (a) New Zealand Electricity Department System 1978 (North	
	134
Island)	101
7.1 (b) New Zealand Electricity Department System 1978 (South	135
Island)	
7.2 Load Curves for Total New Zealand System	137
8.1 New Zealand Electricity Generation 1920–1991	153

9

8.2 Percentage Movement in Non-domestic Electricity Consump- tion (E <sub>t</sub> ) and Real Gross Domestic Product (GDP)	161
14.1 Flow Diagram for Calculation of the Total Cost of Electrical Energy	248
14.2 Energy Cost v. Output Factor	258
14.3 Energy Cost v. Fuel Cost	259
15.1 Coal-fired Plant-Specific Capital Cost	273
findustries)	
· 1977)	
APPENDICES and an international sectors of the sect	
A. Organisations and People Who Made Submissions	281
B. List of People, Organisations, and Establishments Visited	
Overseas	284
C. Forecasts and Scenarios for Future Electricity Use	287
D.1 Estimated Nuclear Capital and Operating Costs—United States and New Zealand Compared	294
D.2 Estimated Coal-Fired Capital and Operating Costs—United	231
States and New Zealand Compared	296
Other Costs for Nuclear Generation	
GLOSSARY	298
REFERENCES	
endix G. 2 Scenario Consumptions (in thousand GWh)	
INDEX	309

#### Royal Commission on Nuclear Power Generation

ELIZABETH THE SECOND, by the Grace of God, Queen of New Zealand and Her Other Realms and Territories, Head of the Commonwealth, Defender of the Faith:

To Our Trusty and Well-beloved the Right Honourable Sir THADDEUS PEARCEY MCCARTHY, Knight Commander of the Most Excellent Order of the British Empire, of Wellington, Doctor IAN DOUGLAS BLAIR, Member of the Most Excellent Order of the British Empire, of Christchurch, VIVIENNE MYRA BOYD, of Lower Hutt, Professor BRUCE SWEEN LILEY, of Hamilton, and LINDSAY AITKEN RANDERSON, of Wellington:

#### GREETING:

KNOW YE that We, reposing trust and confidence in your integrity, knowledge, and ability, do hereby nominate, constitute, and appoint you, the said the Right Honourable Sir THADDEUS PEARCEY MCCARTHY, IAN DOUGLAS BLAIR, VIVIENNE MYRA BOYD, BRUCE SWEEN LILEY, and LINDSAY AITKEN RANDERSON to be a Commission to inquire into and report upon the likely consequences of a nuclear power programme and, in so doing, to consider such matters as siting, licensing, environmental effects, safety factors, transport of fuel and waste, disposal of waste, and any other matters which the Commission decides should be brought to the attention of His Excellency the Governor-General.

And We hereby appoint you the said the Right Honourable Sir THADDEUS PEARCEY MCCARTHY to be the Chairman of the said Commission:

And for better enabling you to carry these presents into effect you are hereby authorised and empowered to make and conduct any inquiry or investigation under these presents in such manner and at such time and place as you think expedient, with power to adjourn from time to time and place to place as you think fit, and so that these presents shall continue in force and any such inquiry may at any time and place be resumed although not regularly adjourned from time to time or from place to place:

And you are hereby strictly charged and directed that you shall not at any time publish or otherwise disclose, save to His Excellency the Governor-General, in pursuance of these presents or by His Excellency's direction, the contents of any report so made or to be made by you, or any evidence or information obtained by you in the exercise of the powers hereby conferred on you, except such evidence or information as is received in the course of a sitting open to the public:

And it is hereby declared that the powers hereby conferred shall be exercisable notwithstanding the absence at any time of any one or any two of the members hereby appointed so long as the Chairman or a member deputed by the Chairman to act in his stead, and two other members, are present and concur in the exercise of the powers:

And We do further ordain that you have liberty to report your proceedings and findings under this Our Commission from time to time if you shall judge it expedient to do so. And using all due diligence you are required to report to His Excellency the Governor-General in writing under your hands, not later than the 31st day of December 1977 your findings and opinions on the matters aforesaid:

And, lastly, it is hereby declared that these presents are issued under the authority of the letters patent of His Late Majesty King George the Fifth, dated the 11th day of May 1917, and under the authority of and subject to the provisions of the Commissions of Inquiry Act 1908, and with the advice and consent of the Executive Council of New Zealand.

In witness whereof We have caused this Our Commission to be issued and the Seal of New Zealand to be hereunto affixed at Wellington this 13th day of September 1976.

Witness Our Right Trusty and Well-beloved Sir Edward Denis Blundell, Knight Grand Cross of Our Most Distinguished Order of Saint Michael and Saint George, Knight Grand Cross of Our Royal Victorian Order, Knight Commander of Our Most Excellent Order of the British Empire, Governor-General and Commander-in-Chief in and over New Zealand.

#### DENIS BLUNDELL, Governor-General.

#### By His Excellency's Command-

#### R. D. MULDOON, Prime Minister.

### Approved in Council-

#### P. G. MILLEN, Clerk of the Executive Council.

hereby authorised and empowered to make and conduct any inquiry or investigation under these presents in such manner and at such time and place as you think expedient, with power to adjourn from time to tinge and place to place as you think iit, and so that these presents shall continue in force and any such inquiry may at any time and place be resumed although not regularly adjourned from time to time or from place to place.

And you are hereby strictly charged and directed that you shall not at any that publish or otherwise disclose, save to His Excellency the Governor-General, in pursuance of these presents or by His Excellency's direction, the contents of any report so made or to be made by you, or any evidence or information obtained by you in the exercise of the powers hereby conferred on you, except such evidence or information as is received in the course of a sitting open to the public:

And, it is hereby declared that the powers hereby conferred shall be exercisable notsuthstanding the absence at any time of any one or any two of the members hereby appointed so long as the Chairman or a member deputed by the Chairman to act in his straid, and two other members, are present and concur in the exercise of the powers:

And We do further ordain that you have liberty to report your proceedings and findings under this Our Commission from time to time if you shall judge it expedient to do so. Extending the Time Within Which the Royal Commission on Nuclear Power Generation May Report

- ELIZABETH THE SECOND, By the Grace of God, Queen of New Zealand and Her Other Realms and Territories, Head of the Commonwealth, Defender of the Faith:
  - To Our Trusty and Well-beloved the Right Honourable Sir THADDEUS PEARCEY MCCARTHY, Knight Commander of the Most Excellent Order of the British Empire, of Wellington, Doctor IAN DOUGLAS BLAIR, Member of the Most Excellent Order of the British Empire, of Christchurch, VIVIENNE MYRA BOYD, of Lower Hutt, Professor BRUCE SWEEN LILEY, of Hamilton, and LINDSAY AITKEN RANDERSON, of Wellington:

GREETING:

WHEREAS by Our Warrant dated the 13th day of September 1976 We nominated, constituted, and appointed you, the said the Right Honourable Sir THADDEUS PEARCEY MCCARTHY, IAN DOUGLAS BLAIR, VIVIENNE MYRA BOYD, BRUCE SWEEN LILEY, and LINDSAY AITKEN RANDERSON to be a Commission to inquire into and report upon the likely consequences of a nuclear power programme:

And whereas by Our said Warrant you were required to report to His Excellency the Governor-General, not later than the 31st day of December 1977, your findings and opinions on the matters aforesaid:

And whereas it is expedient that the time for so reporting should be extended as hereinafter provided:

Now, therefore, We do hereby extend until the 30th day of April 1978, the time within which you are so required to report, without prejudice to the liberty conferred on you by Our said Warrant to report your proceedings and findings from time to time if you should judge it expedient so to do:

And We do hereby confirm Our said Warrant and the Commission thereby constituted save as modified by these presents:

And, lastly, it is hereby declared that these presents are issued under the authority of the Letters Patent of His Late Majesty King George the Fifth, dated the 11th day of May 1917, and under the authority of and subject to the provisions of the Commissions of Inquiry Act 1908, and with the advice and consent of the Executive Council of New Zealand.

In witness whereof We have caused these presents to be issued and the Seal of New Zealand to be hereunto affixed at Wellington this 28th day of November 1977.

Witness The Right Honourable Sir Keith Jacka Holyoake, Knight Grand Cross of the Most Distinguished Order of Saint Michael and Saint George, Member of the Order of the Companions of Honour, Principal Companion of the Queen's Service Order, Governor-General and Commander-in-Chief in and over New Zealand.

#### KEITH HOLYOAKE, Governor-General.

By His Excellency's Command—

B. E. TALBOYS, Acting for Prime Minister.

Approved in Council—

P. G. MILLEN, Clerk of the Executive Council.

And whereas by Our said Warrant you were required to report to His Excellency the Governor-General, not later than the 31st day of December 1977, your indings and opinions on the matters aforesaid:

And whereas it is expedient that the time for so reporting should be extended as hereinafter provided:

Now, therefore, We do hereby extend until the 30th day of April 1978, the time within which you are so required to report, without prejudice to the liberty conferred on you by Our said Warrant to report your proceedings and findings from time to time if you should judge it expedient so to do:

And We do hereby confirm Our said Warrant and the Commission thereby constituted save as modified by these presents:

And, lastly, it is hereby declared that these presents are issued under the authority of the Letters Parent of His Lare Majesty King George the Fifth, dated the 11th day of May 1917, and under the authority of and subject to the provisions of the Commissions of Inquiry Act 1908, and with the advice and consent of the Executive Gouncil of New Zealand.

In witness whereof We have caused these presents to be issued and the Seal of New Zealand to be hereunto affixed at Wellington this 28th day of November 1977.

#### Letter of Transmittal

To His Excellency The Right Honourable Sir Keith Jacka Holyoake, Knight Grand Cross of the Most Distinguished Order of Saint Michael and Saint George, Member of the Order of the Companions of Honour, Principal Companion of the Queen's Service Order, Governor-General and Commander-in-Chief in and over New Zealand.

#### MAY IT PLEASE YOUR EXCELLENCY

Your Excellency's predecessor by Warrant dated 13 September 1976 appointed us the undersigned THADDEUS PEARCEY MCCARTHY, IAN DOUGLAS BLAIR, VIVIENNE MYRA BOYD, BRUCE SWEEN LILEY, and LINDSAY AITKEN RANDERSON, to report under the terms of reference stated in that Warrant.

We were originally requested to present our report by 31 December 1977, but this date was extended by your Excellency to 30 April 1978.

We now humbly submit our report for Your Excellency's consideration.

We have the honour to be

Your Excellency's most obedient servants,

THADDEUS MCCARTHY, Chairman. IAN D. BLAIR, Member. VIVIENNE M. BOYD, Member. BRUCE S. LILEY, Member. LINDSAY A. RANDERSON, Member.

Dated at Wellington this 30th day of April 1978.

We can learn from science and technology how to build a bridge. We may, perhaps, learn from social science what some of the social, political, and economic consequences of building the bridge will be. But whether those consequences are good or bad is not a question in either physical or social science.

And so it is of all the most important questions of human existence. What is the good life? What is a good society? What is the nature and destiny of man? . . . These questions do not yield to scientific inquiry. Nor do they become nonsense, as the logical positivists would have us believe, because they are not scientific. . . . Unfortunately, the question whether there is knowledge other than scientific knowledge is one that science can never answer. It is a philosophical question.

Robert M. Hutchins The Conflict of Education, 1953.

## PART I

## Chapter 1. THE NATURE AND SCOPE OF THE INQUIRY

### INTRODUCTION

1. The terms of the Warrant of Your Excellency's predecessor are on first sight specific and confining, limiting us, it might appear, to a mere description of the likely consequences of a nuclear power programme. But such consequences must be seen in the special context of New Zealand and its needs, in a time of world-wide public debate about nuclear power. For this, among other reasons, we have felt justified in placing a broad rather than a narrow legal interpretation upon the language of the Warrant given us. Such an interpretation has affected the form and content of our report. Instead of being fashioned by the terms of its Warrant (as many such reports most aptly are, with each Warrant item dealt with specifically in a separate chapter) our report demands a different structure. We see it falling into four parts, which we now describe.

2. Part I contains an explanatory introduction to the inquiry, and an "overview" which is a general discussion of the whole energy scene and a summary of our views about the case for nuclear power in New Zealand now and in the future. Part II seeks to gather in much more detail the information we have gained on the whole energy question both in New Zealand and overseas about the present state of, and probable developments in, nuclear physics and engineering, and their expected employment in the future. We also discuss the public acceptability of nuclear power today, especially in the New Zealand context. Part III takes up the proposals of the New Zealand Electricity Department (NZED) relating to the introduction of a nuclear power programme as they appeared when we began, and as they now appear; the present and projected generation of electricity in New Zealand; and the different projections of the country's future electricity consumption and the ability of the likely available resources to meet them. Part IV discusses at length the consequences for New Zealand of adopting a nuclear programme-those specifically mentioned in our Warrant, and others.

3. This report is not the work of any one person. All members of the Royal Commission, aided greatly by our staff, have taken part in drafting it, with the result that there are perhaps some variations in style. Be that as it may, the report conveys the consensus of us all. It is, we think, the kind of report Your Excellency would require of us. We acknowledge, too, that we have drawn extensively from submissions, and in areas of detailed material especially, from those of State departments. It has not always been possible without interfering unduly with the flow of discussion to acknowledge each and every one of these borrowings, but we have done so where it seemed most desirable.

#### FACTORS SHAPING OUR THINKING AND REPORT

4. Though we aim at an acceptable standard of scientific accuracy, we have not sought to compile a textbook on any of the areas touched on by our inquiry. We are not nuclear physicists, indeed most of us are not physicists at all. We believe, moreover, that Your Excellency's predecessor's intentions were that we should conduct an inquiry and reach our conclusions rather as informed non-scientists, allowing ourselves to be influenced by all considerations which properly and reasonably affect our community. Such considerations are not exclusively scientific or technical. They introduce philosophical and moral values.

5. Change, someone has written, is the only constant in the field of nuclear power. We have been impressed with its inevitability and speed. It has added to our difficulties-for example, in producing a report which does not seem almost out of date by the time it is released. Even in the short time of our inquiry, administrative structures have altered considerably here and overseas. Nuclear technology is still quite new. As recently as 1956 the first commercial reactor, Britain's Calder Hall, fed electricity into a national grid. Though technology has developed rapidly since then, and many countries are now designing and making nuclear plant, the industry is still in its infancy. The large rises in oil prices in 1973-74 have led to intensified research (and development) not only into producing energy by nuclear fission in ways now well understood, but also into the more complex fast-breeder reactors, and into the possibility of producing electricity from nuclear fusion. Thus the timing of any decision to introduce nuclear power to New Zealand, if that step is to be taken, is of prime importance. We have therefore given it a prominent place in our considerations.

6. Coincident with the rise of nuclear technology, there has been a growing realisation that the world's reserves of fossil fuels are quickly being depleted, and could become critically scarce before the end of the century. The rises in oil prices in the 1970s brought this home. One result is a spate of reports and documentary material from various official commissions and boards of inquiry in New Zealand and overseas, from manufacturers of nuclear hardware, from scientists who favour or oppose nuclear programmes, and from a very articulate opposition in environmental and anti-nuclear organisations. We have found all these a most fertile and varied source of information. Indeed, we have had the greatest difficulty in assimilating the wealth of material given us as well as that which we gathered during our investigations overseas. This information has added to our sense of the inevitability and rapidity of change in nuclear power development, and in the development of alternative resources. It has fortified our belief that this climate of change and discovery is a most important factor to be considered when the question is asked whether a final decision to introduce, or to reject, nuclear power can best be made now or later.

7. There can be no doubt that in New Zealand and elsewhere many citizens fear the consequences of nuclear power generation. Their motivations are numerous, complex, and sometimes emotionally-based rather than informed. Radiation is, and has always been, perhaps the most common external influence to which human beings are exposed by nature. But the memory of the first major use of nuclear power as a devastating weapon has coloured the whole subject. This, with a growing awareness of the health and genetic consequences of escapes of man-made radiation,

and an increasing dissatisfaction with modern industrialised communities, has created a climate in which it would be inappropriate for us to regard our inquiry as calling for scientifically-based approaches only. As we have said, we accept that philosophical and moral issues affect the judgments of men and women on the nuclear question (as on all questions about the quality of life we should seek), and are therefore most important in any decisions which are to be made about nuclear power generation, especially for New Zealand where this technology has not yet been used.

8. But it is not only nuclear power that has problems. All large power plants can have their undesirable consequences. Hydro-electric installations can destroy the beauty of valleys, lakes, and rivers, and have disastrous effects on natural habitats. Coal-fired and oil-fired thermal stations are usually ugly, and poison the atmosphere; and there are many eminent scientists who believe that the changes in the atmosphere produced by accumulations of carbon dioxide from burning fossil fuels could ultimately prove more worrying for mankind than the products of nuclear fission. Oil has its own acute pollution risk, especially when carried by sea. So does the transportation of natural gas. Moreover, serious moral questions are inherent in the consumption of oil, gas, and, in some countries, coal in ways which deprive future generations of those valuable fossil deposits for uses perhaps more advantageous than the production of power. It was this ferment of conflicting considerations, values, and community divisions which led Sir John Hill, the Chairman of the United Kingdom Atomic Energy Authority (UKAEA), to say recently that the principal problems of nuclear power are now not engineering nor technical but those of political will and public acceptability.

#### BACKGROUND TO THE INQUIRY

9. From the seemingly inexhaustible colonial resources of wood and coal, New Zealand passed for its energy needs to hydro-electricity, again apparently inexhaustible. But the rate of growth of electric power outstripped that of all other forms of energy, so much so that from the Second World War to March 1976, the major hydro resources of the North Island and the most suitable remaining bodies of water in the South (including the present Upper Waitaki and the projected Clutha schemes) were committed. In 1977 hydro-generation produced about 80 percent of the national electricity supply, geothermal 8 percent, and fossil fuels, including highly expensive imported oil, the remaining 12 percent.

10. The Planning Committee on Electric Power Development (PCEPD) presents a power plan to the Government each year, and recommends how future needs can be met. It first introduced nuclear power in the 1968 Power Plan as being necessary to meet forecasted demand. The discovery of the Kapuni and Maui gas fields, and a recent slacking-off in electricity consumption, allowed the timing of the proposed introduction of nuclear power to be somewhat postponed. But the 1976 Power Plan still saw nuclear power as one of the main options for thermal generation beyond 1990, and maintained (because of the long "lead-time" needed to introduce the complex nuclear technology) that a Government "decision in principle" to introduce it would be needed in 1977 or shortly thereafter.

11. Nuclear power was first considered in New Zealand's electricity planning in a period of optimism when nuclear power programmes spread in the western world accompanied by confident estimates of safe, cheap, and almost unlimited electrical energy. But later, as doubts grew, nuclear power was strenuously questioned on counts of safety, cost, and reliability; first in the United States, then in other countries. In New Zealand there has been widespread, articulate questioning and protest, with demands for public debate and public inquiry. It is against this background that our inquiry was set up.

12. Politically, the interest reflected a bipartisan approach. In late 1975, the Labour Government set up an independent fact-finding group of scientists and other informed people to examine the possible environmental consequences of nuclear power production compared with those of possible alternatives. This Fact Finding Group on Nuclear Power (FFGNP) was chaired by Sir Malcolm Burns, K.B.E., formerly Principal of Lincoln College and at the time President of the Royal Society of New Zealand. Later in the same year, the National Party, then in opposition, presented an election manifesto in which it undertook not "to introduce nuclear power generation in New Zealand until a public inquiry into all aspects of this source of energy has taken place and until it is convinced that the technological aspects have been satisfactorily resolved". In November 1976 a petition was presented to Parliament containing 333 088 signatures advocating an entirely non-nuclear future for New Zealand.

13. Finally, in September 1976, the present National Government set up this Royal Commission. Its purposes, which at first sight would seem very similar to those for which the FFGNP was established, were to inquire into and report upon the likely consequences of nuclear power, and in so doing, to give special consideration to a number of specified areas. But the character of the inquiry was obviously to be different from that made by the FFGNP which was to operate as a scientifically qualified investigating group. Though it did initially intend to invite submissions from the public, the setting-up of this Royal Commission led to a change of mind, public involvement appearing then to be no longer necessary. In contrast, our inquiry was, we thought, intended as a less scientific review; one at which the public could be heard and to which it could bring its needs, its doubts, its fears. We would have to give attention and weight to these. All this we discuss again in this chapter when we explain why we deliberately placed a broad reading on the language of the Warrant defining the extent of our inquiry.

14. Meanwhile, independently, the New Zealand Energy Research and Development Committee (NZERDC), under the chairmanship of Dr C. J. Maiden, had established an energy research group led by Dr Garth Harris, Executive Officer of the Committee, to explore a range of energy choices open to New Zealand, and to identify policies which would match those choices. It decided to construct three scenarios based on different forms of industrial, economic, and population growths to show how our energy needs would be affected by these different assumptions of growth. These were not designed as a forecast but as a feasibility study, and, as their authors emphasised, imply an unlikely degree of consensus by the whole community. They outline ways in which their three objectives might be reached. They are described in detail in chapter 3.

15. The activity in New Zealand was in line with what was going on overseas. Many investigations were under way, and many reports have come to our notice. We mention the more important. First, the sixth report of the Royal Commission on Environmental Pollution in Britain, chaired by Sir Brian Flowers (the Flowers report) became available to us

shortly after we began. Next came the First Report of the Ranger Uranium Environmental Inquiry in Australia, chaired by the Hon. Mr Justice R. W. Fox (the Fox report). Third were the three Maiden scenarios which we have just mentioned. Fourth were the preliminary papers of the Royal Commission on Electric Power Planning in Ontario. chaired by Dr Arthur Porter. Fifth was the report of the Nuclear Energy Policy Study Group sponsored by the Ford Foundation and administered by the MITRE Corporation in the United States (Ford Foundation -MITRE report), a discussion on nuclear power issues and choices by a committee of individuals with a wide variety of expertise, experience, and viewpoints, none of whom had taken a strong position for or against nuclear power. It was issued in January 1977. Sixth was the report of the FFGNP. These reports added greatly to the material available to us and were relied upon by participants in our inquiry to buttress their various arguments. We shall refer to them from time to time, and in far more detail in their particular areas of relevance.

16. During our inquiry governmental and scientific sources made many statements indicating that a decision on nuclear power was not now nearly as urgent as was previously thought. The Maiden scenarios and the FFGNP report (both in March 1977) suggested that if appropriate steps were taken there would be at least some delay before a decision to introduce nuclear power must be made. The Minister of Energy Resources shortly afterwards stated his opinion that this was possibly so. On 1 June 1977, the general manager of the NZED, Mr P. W. Blakeley, was reported as saying that the fall-off in demand had reached the point where even the official 1976 projection that two 600 MW nuclear reactors would be needed by 1991 was "a thing of the past".

17. Next, in July 1977, the Budget gave prominence and support to energy research, to the ascertainment and development of indigenous resources, and to incentives for energy conservation of various kinds. Later in the year the Minister of Energy Resources repeated his belief that there was "no need for a decision [about nuclear power] at present or probably for a few years". This was followed by the tabling in Parliament of the report of the PCEPD which reduced its earlier predictions of future demands for electricity, and dropped nuclear power as an alternative possibly needed within the next 15 years.

18. These manifest changes of opinion, coupled with the statutory creation of a Ministry of Energy designed to bring the departments primarily associated with energy under one central control and to promote greater efficiency in research, investigation, and development, caused the question to be asked in the later months of 1977: had not this Royal Commission already sufficiently fulfilled its purpose by influencing considerably the turn of these very events? It was also suggested that little further was to be gained by our preparing and publishing a report. But for reasons given in the overview in chapter 2, we have felt obliged to complete the work we undertook, though necessarily events have influenced greatly the form which our report now takes as well as reducing the tensions surrounding our inquiry, and making our task easier and more pleasant.

#### INTERPRETATION OF WARRANT AND RANGE OF INQUIRY

19. In interpreting the wording of our Warrant, we thought it essential to bear in mind the environment which we have sought to explain in the preceding section, and to be influenced by what we saw as the general purpose of the inquiry. The text of the direction of our Warrant reads:

... to inquire into and report upon the likely consequences of a nuclear power programme and, in so doing, to consider such matters as siting, licensing, environmental effects, safety factors, transport of fuel and waste, disposal of waste, and any other matters which the Commission decides should be brought to the attention of His Excellency the Governor-General.

But we could not possibly see our task as being limited to a scientificallybased exposition of the consequences specified in the above and similar quotations. Therefore, we have rejected a strict literal interpretation and adopted a broad liberal one. Moreover, the Government through the then Minister of Energy Resources, the Hon. E. S. F. Holland, in answer to criticism of the limitations thought to be imposed by the Warrant, expressed the hope that the Royal Commission would take a wide view of its powers, a hope that was repeated by his successor, the Hon. G. F. Gair. So in the course of his directions made at the opening of our sittings in November 1976, the Chairman said:

The matter upon which many await a statement from us, is the interpretation which we intend to place upon the definition of our task as it is set out in His Excellency's Warrant. The definitive words in that Warrant are "to inquire into and report upon the likely consequences of a nuclear power programme and, in so doing, to consider such matters as siting, licensing, environmental effects, safety factors, transport of fuel and waste, disposal of waste, and any other matters which the Commission decides should be brought to the attention of His Excellency the Governor-General". It will be seen that the dominant phrases in that citation are "the likely consequences" and "in so doing". This definition of our function or task has been drawn in a way which patently limits the inquiry to the likely consequences of a nuclear programme. That is not to imply that the Government has decided upon such a programme, but it appears that it does wish to know, in the event of its having to make a decision one way or the other, what are likely to be the consequences of the adoption of a nuclear programme. After asking us to report upon such likely consequences, the Warrant lists a class of matters to which we can turn our attention when examining consequences. I have read the description of that class. In that relation, the words "in so doing" are most important. It could be argued from the phraseology of the description of the class of matters that notwithstanding the general words at the end of that description, the class is of a quite restricted technical nature, that is, it is limited to the class of matter specifically stated. Nevertheless, we hope to take as broad as possible an approach to our task, and we do not propose to exclude any matter which on a fair interpretation of our Order can be said to relate to consequences. Of course, our Order does not permit us to say whether nuclear power should or should not be introduced; but it is for us to draw attention to likely consequences favourable and unfavourable which a Government would have to take into account in determining that ultimate question. In this regard it should be noted that although we are not explicitly asked to consider alternatives, it may be that a fair measure of the consequences of one particular course of action can be obtained only by comparison with possibilities. We shall be willing to hear submissions on that proposition.

We recognise that all this is general, and perhaps not as helpful to you as you would wish; but it is impossible for us, at this stage, to be more precise or to list the matters which fairly can be said to bear on matters we are directed to inquire into. That can only be decided from time to time as we hear the submissions or evidence. Let us be clear about this: a Royal Commission has no jurisdiction whatsoever to go outside the limits of its Warrant no matter what considerations might be said to exist in favour of that course. A Royal Commission does not draw its own Warrant. But we are heartened by the expressed wish of Government that we should interpret our Warrant as liberally as we fairly can. We shall endeavour to do that and, as we have indicated, we will not confine you unnecessarily. But we must be clear and avoid any misleading. Though we shall take as broad as permissible a view of the matters which relate to consequences, we cannot go beyond that area. As we have already said, no Royal Commission is entitled to disregard the directions of its Warrant and, as it were, to redraft the Warrant in a way it may consider it could have been drawn. Therefore, do not expect us to investigate matters which are plainly outside the parameters of the document which defines our task. Only His Excellency the Governor-General, on the advice of his Government, can authorise that.

20. As the inquiry progressed, we became fortified in our belief that whether nuclear power was suitable for and needed in New Zealand (considering alternative available sources) were primary issues in any worthwhile inquiry. Evidence on these and other matters bearing on the possible choices of action open to the Government was freely admitted. We found it hard to draw the boundaries between evidence which could be admitted on our construction of the Warrant and that which must be rejected as relating to matters which could not on any acceptable liberal interpretation be held to be included. We chose to err on the side of liberality of admission rather than on that of rigidity of exclusion.

21. This is not the sort of study which calls for detailed recommendations as an examination of an existing New Zealand structure would, nor do the terms of our Warrant call for them. We have been concerned to study primarily the need for nuclear power in this country now and in the future, to portray the consequences which are apparent in such countries as have adopted that form of electricity generation, and to visualise how these consequences might apply in New Zealand. Most of the conclusions or recommendations made in the course of preparing this report are not of central importance and emerge sufficiently clearly in the text. They do not justify a gathering together. Our most important are summarised at the end of the overview which follows.

22. In short then our task as we have seen it has been to consider the consequences of introducing a nuclear power programme in the light of the country's present and estimated future energy needs, its present and projected indigenous or imported resources, the choices open to those who are responsible for ensuring that energy is available to meet all proper claims for it, and finally, the most appropriate times at which decisions can be made about a commitment to, or rejection of, nuclear energy. To deal with these basic questions at all adequately we have necessarily had to cover a wide field: how wide it is emerges, we believe, from a reading of this report.

#### THE PROGRESS OF THE INQUIRY

#### Procedure

23. The Warrant appointing the Royal Commission was published in the New Zealand Gazette No. 100 of 16 September 1976. Advertisements inviting submissions were placed in metropolitan and provincial newspapers on 25 September 1976. Further advertisements were placed in local papers at Auckland, Christchurch, and Dunedin as the Commission was about to move to these cities for hearings. Our first public sitting at Wellington on 3 November 1976 was limited to a roll-call of those organisations and people who would be taking part, and the opening remarks of the Chairman, in which he informed those present of the stand taken by the Royal Commission about the scope of the inquiry and the procedures to be adopted. He explained that he intended to allow crossexamination freely, provided it was conducted in a proper manner and was not unduly repetitive. All taking part in the hearing would be allowed to cross-examine without engaging counsel.

#### Public Hearings

24. The first submissions were heard in public on 10 December 1976 in Wellington, and hearings continued until 17 November 1977. Sittings were held in Auckland from 2–6 May; Dunedin, 16–18 May; and Christchurch, 13–16 June. A verbatim record of the submissions and cross-examination was kept throughout. At the first hearing in December the main State departments concerned presented background submissions about their role in the energy field. Then in February 1977 the public hearings of general submissions received from departments, organisations, and individuals were begun.

25. Although at first there was some tension between the main groups representing those seeking approval of a nuclear programme and those opposing—the latter groups were plainly somewhat apprehensive of the procedures which would be followed—by the time the hearings were completed there was, obviously, a general feeling of goodwill and of satisfaction with our procedures.

26. At no time did we refuse to allow cross-examination. Indeed, after each submission, those present who had an interest in the matter under consideration were invited to ask questions. These invitations were accepted freely, and although at times some of the cross-examination was rather long and perhaps too detailed, permission to cross-examine was never abused. We fully appreciated the co-operative attitude of those who attended our hearings. The inquiry was, as a result, much more pleasant for all than it might otherwise have been.

27. During 3 November 1976 to 17 November 1977 when public hearings were held, the Commission sat for a total of 52 days, and 141 submissions were presented. Appendix A gives a list of the organisations and individuals who made submissions. No use was made of the provision for submissions to be presented in confidence outside the public hearings. We sat mainly in Wellington with hearings also in Auckland, Christchurch, and Dunedin. At first the intention had been to go only to Auckland and Christchurch, but there was pressure for us to hold a hearing in Dunedin, and this was agreed to. The number of submissions heard at this hearing was only 5, but the visit proved fruitful.

#### **Overseas** Visits

28. In addition to hearing submissions in New Zealand, all members of the Royal Commission and the secretary travelled overseas in September and October 1977 interviewing people and organisations and seeing energy installations in the United States, Canada, Britain, France, Sweden, Switzerland, Austria, and South Africa. Before we set out, the chief organisations taking part in our inquiry were asked to submit the names of people whom they thought we should interview, and the places

we should visit. As was to be expected a very large list of names and places was supplied and these had to be culled to those who were given the highest priority by the bodies putting their names forward. We tried to see as many as possible. Over 70 interviews and visits took place. Besides State departments and agencies, we visited utilities and other organisations concerned in the production and distribution of energy. We took opportunities to visit such celebrated laboratories as Lawrence Livermore in California, Oak Ridge in Tennessee, and Harwell and Culham in Britain. We visited many atomic plants, including 6 of the 19 plants operating in Britain at the time. As often as possible we discussed with members of local communities the impact of these plants on them.

29. A check on the priority list provided by Environment and Conservation Organisations of New Zealand (ECO), who collated the requests of most of the organisations opposing nuclear power, shows that 75 percent of the 28 people and organisations recommended were interviewed. This is a high percentage indeed when it is remembered that these were busy people scattered over the different countries, and often not readily available for interview. The arrangements for these interviews and visits fell in the main on overseas staff of the Ministry of Foreign Affairs. The smooth operation of our programme was due in no small measure to the excellent work of the ministry, for which we are grateful.

30. We believe that this overseas exercise was well worthwhile. Though we did not gain any information which was essentially new in the sense that we had not heard of it before, we were able to supplement greatly our information and knowledge about many aspects. We received a great deal of written material from the people and places we visited, and this has been made available to all who have taken part in our inquiry. But of even more importance than this, were the fruitful opportunities to talk to people and to sense their reactions to the presence of nuclear energy in their midst. On the one hand there were those opposed to nuclear power-some implacably opposed, others ready to accept it only should there be no satisfactory alternative. On the other, there were people in and about the industry, those engaged in planning the nuclear programmes, those working with them, and those living in the vicinity of nuclear power plants who took a contrary view. All this brought a measure of realism and insight which until then was inevitably lacking in our experience. No amount of printed matter, be it in books or submissions, can possibly substitute for the experience of seeing nuclear reactors being built or operated, with their extensive control and safety systems, or convey the feelings of those who live within range of the possible effects of an accidental release of radioactive material. The reactions of these people are of special importance, and are discussed in a later chapter of this report.

#### Comments on the Evidence

31. Copies of submissions were received in advance and distributed to departments, organisations, and interested people as soon as their receipt had been announced at a hearing. This enabled those people and organisations to prepare themselves to cross-examine on the various submissions. A total of 114 submissions were presented in person, and 27 were merely registered and made available to people concerned. A verbatim record of the evidence (submissions and cross-examination) totalling 6335 pages was kept and copies distributed. Copies of all submissions and cross-examination were sent to the Auckland, Wellington, Christchurch, and Dunedin public libraries, and a copy was maintained for public inspection in our Wellington office. Two copies have been sent to the General Assembly Library.

32. Generally speaking, the submissions received were of a high standard. Some were excellent indeed. Of those supplied by State departments, we would mention especially the background papers submitted by the Department of Scientific and Industrial Research (DSIR). These were of an extraordinarily high quality; we have seen nothing better anywhere, and we would suggest that they deserve publication in a form which ensures greater availability. The submissions of the NZED, the Ministry of Works and Development (MWD), and the Ministry of Energy Resources (MER) also deserve commendation for care in preparation and detail. Indeed, all State departments deserve our thanks for their cooperation and help though we confess that we were somewhat disappointed with the assistance we received from the Treasury. It did not think it necessary to give evidence in the form of a submission and appeared only after it was made clear that the Commission insisted upon an appropriate appearance. Its reasons were basically that, as in its opinion a decision on nuclear power would not be needed for 20 years, it was consequently irrelevant to discuss issues of costs and their impact on the economy at this time. Treasury's attitude was criticised by the Friends of the Earth who described its contribution as being "grossly inadequate". We had expected a more helpful approach to our problems. We also expected but did not receive submissions from the electricity supply authorities, the Manufacturers' Federation, and the Chambers of Commerce-organisations which we would have thought would be sufficiently concerned about the energy situation of this country in the years to come to have made representations to us.

33. Of the non-departmental submissions, we mention especially those supplied by the Friends of the Earth (Dr D. Hocking), The Campaign for Non-Nuclear Futures (Mrs M. Melhuish), and Ecology Action (Otago) Incorporated. We mention too, the submissions of Dr E. Geiringer who attended our hearings constantly in the role of a concerned citizen, and whose contribution to the inquiry was valuable and stimulating.

#### The News Media

34. We were disappointed at the extent and quality of the coverage given by the news media. We do not underestimate the difficulties of obtaining reporters or news commentators sufficiently conversant with the technical problems of nuclear energy to enable balanced reports of submissions, nor of those of maintaining a continuous attendance at an inquiry of great length. Nevertheless, we felt that with some exceptions the media, in addition to the intermittent character of their participation, were over-inclined to give prominence to the views of some witnesses rather than to the better balanced evidence of more knowledgeable people. As a result the media did not help as fully as we would have wished the Government's objective of promoting an informed public debate by means of our inquiry. We found that this was often the experience of overseas inquiries into nuclear power, though now that this technology is established in North America and Europe, the media there appear to be improving their coverage of developments and unresolved issues.

35. The New Zealand public needs objective information about what nuclear power and technology involves and entails. For that reason, in presenting our report we have aimed to compile a source of information that will assist lay or non-expert understanding of a technology that could, in the foreseeable future, be even more prominent in the world.

## Chapter 2. THE OVERVIEW

#### INTRODUCTION

(. Here we seek to present in short form, and as far as possible in nontechnical language, a statement of our views about the desirability and need for nuclear electricity generation in New Zealand, and the consequences of its introduceton. This is more than a summary of our report and in form is somewhat different. It is designed to give the general reader a useful 'overview' of our thinking. Those wishing detail and more scientific discussion should turn to later chapters. Inevitably in those (hapters we look at specific topics from different viewpoints. This may give an impression of unnecessary duplication—something we have tried to avoid. But some such duplication is unavoidable.

 A the introductory chapter 1, we have sought to explain a number of significant matters;

- the changing energy scene and the emerging public concern about nuclear power as a form of electricity generation which led the present Government to establish a Royal Commission of families
- the scenarialy restricted scope of the inquiry as appeared from the terms of our Warrant which, on its face, would confine us to an examination of the consequences of a nuclear power programme in New Zealand;
- bow we thought it meaningless and unprofitable to consider consequences without first considering the need for, and advantages of, nuclear power in New Zealand, without weighing its consequences against those of the alternatives, and without taking into account the time scales involved;
- how we felt obliged to take a very broad view of the areas which the Watrant permitted us to survey with the result that during our hearings we allowed discussion to range over almost all aspects of the nuclear debate;

We have also sought to explain the marked changes which have taken place in official thinking since our inquiry began. This is an important matter which must be stressed even at the expense of some repetition.

#### Changes in Official Viewbointh

3 In 1976 when the Royal Commission was established, the Committee to Review Power Requirements (CRPR) forecast that electricity demand in 1990 could reach 49 774 GWh a year, with up to 80 400 GWh a year being needed at the end of the century. But the more recent CRPR report of 30 May 1977, which was not released until September when we were oversess on our investigatory study has greatly reduced its excluse 85. The New Zealand public needs objective information about what nuclear power and technology involves and entails. For that reason, in presenting our report we have aimed to compile a source of information that will assist lay or non-expert understanding of a technology that could, in the foreseeable future, be even more prominent in the world.

## Chapter 2. THE OVERVIEW

#### INTRODUCTION

1. Here we seek to present in short form, and as far as possible in nontechnical language, a statement of our views about the desirability and need for nuclear electricity generation in New Zealand, and the consequences of its introduction. This is more than a summary of our report, and in form is somewhat different. It is designed to give the general reader a useful "overview" of our thinking. Those wishing detail and more scientific discussion should turn to later chapters. Inevitably in those chapters we look at specific topics from different viewpoints. This may give an impression of unnecessary duplication—something we have tried to avoid. But some such duplication is unavoidable.

2. In the introductory chapter 1, we have sought to explain a number of significant matters:

- the changing energy scene and the emerging public concern about nuclear power as a form of electricity generation which led the present Government to establish a Royal Commission of Inquiry;
- the seemingly restricted scope of the inquiry as appeared from the terms of our Warrant which, on its face, would confine us to an examination of the consequences of a nuclear power programme in New Zealand;
- how we thought it meaningless and unprofitable to consider consequences without first considering the need for, and advantages of, nuclear power in New Zealand, without weighing its consequences against those of the alternatives, and without taking into account the time scales involved;
- how we felt obliged to take a very broad view of the areas which the Warrant permitted us to survey with the result that during our hearings we allowed discussion to range over almost all aspects of the nuclear debate;

We have also sought to explain the marked changes which have taken place in official thinking since our inquiry began. This is an important matter which must be stressed even at the expense of some repetition.

#### .Changes in Official Viewpoints

3. In 1976 when the Royal Commission was established, the Committee to Review Power Requirements (CRPR) forecast that electricity demand in 1990 could reach 49 774 GWh a year, with up to 80 400 GWh a year being needed at the end of the century. But the more recent CRPR report of 30 May 1977, which was not released until September when we were overseas on our investigatory study, has greatly reduced its earlier

forecast. The majority of the Committee now forecasts a demand of 47 664 GWh a year for the year 1991-1992; the minority arrives at 41 747 GWh a year. More significantly perhaps from our point of view, the PCEPD, which submits to the Government a plan for developing generating capacity to meet the load forecasts of the CRPR, no longer sees nuclear power as a likely need within the Committee's planning period of 15 years though formerly considering it as one of the most important options for electricity generation beyond 1990. To keep that option open an early decision whether it was to be adopted was necessary. The Committee now believes that a nuclear power station will not be needed to satisfy load growth in the next 15 years. This is not intended to mean that nuclear power can be disregarded as a future energy option. The Committee repeatedly stresses that State departments should continue to keep in close touch with developments overseas, and advance their expertise in, and understanding of, nuclear technology so that its value for electricity generation can be kept in perspective. In its view, a decision to proceed with nuclear power no longer needs to be made in the immediate future.

4. Doubtless there are many reasons for these changes in attitude. We think the Committee's present opinions reflect what seems to be a fairly general belief in the community that taking up the nuclear option is at least not as urgent as many officials previously thought. Plainly, the department most closely involved, the NZED, now agrees. It no longer holds to its former view that nuclear power would probably be needed in the early 1990s, and it has reduced its estimates of future demand at the turn of the century to 60 000–70 000 GWh a year. However, it still seeks authority to take necessary steps to ensure that the nuclear option is available after the PCEPD's 15-year survey period. We discuss this later. But the NZED does not claim that nuclear power will definitely be needed at any time before the year 2000—nor even then. No one now makes such a positive assertion.

5. We imagine that the general falling off in the growth of demand over the last 4 years has modified the views of the CRPR and the NZED, though they are well aware that this decrease (for detail see chapter 6) could prove to be, in part at least, merely temporary. In the United States and Canada, for example, where growth rates have fallen substantially in recent years, there are signs that peak demands are rising again, though the earlier high figures have not been attained.

6. The Maiden scenarios and the report of the FFGNP have also influenced the departments most concerned. But we feel entitled to claim that our inquiry probably as much as (if not more than) anything else has led to these substantial changes in viewpoint, as well as achieving a relaxation of the divisions between the two sides to the argument. During our hearings, the forecasts, past and present, of the CRPR and of the NZED were under sustained attack as extravagant and tending to stimulate consumption rather than conservation. Because of this, as well as the present trends in Gross National Product (GNP) and population growths, departmental officers felt obliged to re-examine their earlier estimates of demand and available resources, and to support their estimates under cross-examination. Moreover, it emerged that not all departments involved were completely in agreement, although, as we shall later see, they came to much closer agreement by the time our public hearings were over. 7. At present, as we see it, no one asserts that New Zealand will certainly need nuclear power before the year 2000, or indeed after. This, we repeat, is a striking change from some official attitudes which obtained when the inquiry was set up. Thus it would be unacceptable for us to advocate an early commitment to nuclear power unless we were satisfied that there was no escape from that commitment, or that the advantages of a decision now in favour of nuclear power were overwhelming. We shall later say that we are not so satisfied.

### Continuation of the Royal Commission's Task

8. The question may well be asked then whether, after these changed attitudes emerged, there was a sufficient need for this Royal Commission to continue. It would seem reasonable to say that the Royal Commission had already completed the main work given it by aiding the public debate, and by contributing to a consensus that there was no need for an early nuclear commitment. Furthermore, it was said that much of any technical detail we might write would be well out of date by the time a firm decision on a nuclear programme could be necessary. We were ourselves troubled by such thoughts about our duties. To write a report which might seem to do little more than help to postpone a final decision, and which could date rapidly in a fast changing world, is not a stimulating task. But apart from the obligations imposed by our Warrant, from which we have not asked to be relieved, we have felt that we must go on if only to satisfy ourselves whether, in spite of the changes in official thinking about a nuclear commitment, the forecasts and viewpoints of the CRPR and the PCEPD should be accepted as soundly based. Moreover, we hope that what we write may be a helpful foundation for the further reviews which will be necessary from time to time to keep the nuclear option effectively open, as we will say it should be. We hope too that it will prove helpful in educating our community in the general problems of energy, and in those of nuclear energy in particular. However, in all these circumstances, we have thought it justifiable to aim at a somewhat different form of report than we might otherwise have produced.

#### THE WORLD ENERGY SCENE

9. An obvious basic, indeed pivotal, decision for us is whether we share the view that nuclear power is not likely to be needed in New Zealand in this century. That in turn will depend on our own judgments of what a reasonable and justifiable demand is likely to be, and what means other than nuclear power should be available to meet that demand over the coming 22 years. But electricity is only one form of energy and it cannot be considered in isolation from other forms. We, like most overseas inquiries into electricity generation, have found it necessary to look at the world energy scene, in particular at electricity, before turning to the local, and to consider the different energy strategies which are open to New Zealand.

10. So in chapter 3 we survey briefly the world's energy consumption and resources, and then the New Zealand situation. The "energy crisis" resulting from the substantial rises in oil price in 1973–74 brought home to the world the long warned of dangers of depending unduly on specific forms of energy, especially oil. The world will never run completely out of energy, for its forms are multiple and inexhaustible; but mankind does, at

least in the short term, face a most serious shortage of those forms of energy that can be readily used at an economic price. It is on these forms which the way of life of developed countries has very largely been built. In the long term, new usable forms of energy (such as those relying on fusion) may provide an abundance for everyone. Oil is at present the source of our greatest concern.

11. In 1975 oil supplied 45 percent of the world's primary energy including that used for electricity (Fox report, page 37). The chairman of the UKAEA, Sir John Hill, has said recently that nearly three-quarters of the world's effective energy input comes from oil or gas. These figures may be questioned, but there is little room for doubt now that the world's oil resources are being rapidly depleted, and although at the moment oil is still readily available, it will not be for long. When exactly oil production will peak, and demand overtake supply, is a matter of debate, but the consensus of evidence given to us, and of the information we obtained overseas, points to a probable date of between 1985 and 1990. From then on oil could become increasingly expensive. Fresh discoveries could of course prolong the period of availability, but new fields such as the North Sea or Alaska would need to be discovered every 1 or 2 years to maintain present patterns of consumption through to the eighties and into the nineties. Many oil experts consider that by the year 2000 it will be extremely scarce and will be likely to be used selectively, for example for petrochemicals, rather than lavishly for transport.

12. The impending shortage of the world's conventional transport fuels has led to an intense scientific search for economically priced substitutes; for example, the conversion of coal or biomass into transport fuels, and the like use of hydrogen which is limitless in the oceans. But at present, cost proves the stumbling block, though we were told that South Africa has had for a long time a pilot plant making transport fuel from coal and at present supplying a small percentage of that country's needs at costs reasonably comparable with imported oil. It has been so successful that a decision has been made to build a substantial plant which, it is hoped, will meet 30 percent of South Africa's predicted transport fuel needs in the mid-1980s. South Africa has immense quantities of cheap coal which make this possible. Other countries too have immense coal reserves though possibly the extraction costs are higher. But New Zealand's coal resources are not large and there are no liquid petroleum products yet located, other than a small amount of condensate from the Kapuni and Maui gas fields. Thus, New Zealand has a grave problem with fuel to keep our transport moving in years to come. Many authorities think it the greatest problem for the economies of all countries placed as New Zealand is. The search for oil continues, with some hope of success. But if no substantial field is discovered, New Zealand could be in a most difficult position by the turn of the century. Any oil then available to us is unlikely to be used for generating electricity. Such arguments lend strength to the case for future nuclear generation in New Zealand.

13. The size of the problem is seen in all its seriousness when we know that until very recently 60 percent of the country's total energy needs was supplied by imported oil at an annual cost of close on \$550 million. When natural gas becomes more available, the proportion is expected to drop to about 40 percent—still a most substantial and expensive percentage. We add that if some heavy consumers of oil such as the United States and the EEC countries are forced by internal or external pressures to abandon or delay their nuclear programmes, their demands for oil will most probably grow. New Zealand's position as a relatively small buyer with little economic bargaining power would then be even more precarious. The present Minister of Energy, the Hon. G. F. Gair, has rightly made this point in public statements.

14. The New Zealander, contrary to the beliefs of many, is not a high total energy consumer. Our per capita consumption has been below that of industrialised countries. Precise figures are not easy to come by, and are often out-of-date, but it seems that our per capita consumption is about a quarter of that of the United States, one-third of that of Canada, and not much more than a half of that of Britain, Sweden, Denmark, and Australia. It is lower than that of France, Japan, and Switzerland. It is close to that of Italy. On the other hand, owing no doubt to the hitherto cheap electricity from hydro sources, our per capita electricity consumption has been among the highest in the world, being exceeded only by Canada, Sweden, and the United States.

15. Nevertheless, many witnesses during our inquiry strongly criticised the level of New Zealand's total energy consumption, seeing it as causing much that is objectionable in modern industrial life. They would urge a much simpler life-style. Some advocated a movement towards a "sustainable" society, or a "conserver" rather than a "consumer" society, by more efficient use of non-renewable resources, greater conservation of energy (especially electricity), and more emphasis on developing renewable resources, accompanied by simpler styles of life. They would contrast the so-called "hard" technology unfavourably with the "soft" technology of using renewable energy resources. Though most advocates of such changes are academically qualified, intelligent people, we remain unconvinced that most New Zealanders share their views. Even if it were possible to gain a consensus that simpler life-styles are desirable social aims, we were given little indication of how the aims could be achieved, or of how society could be induced to change its values without prejudicing the personal freedoms which these same witnesses so strongly advocated. Moreover, we strongly believe that economic growth and energy consumption (including electricity) are closely related. Most countries have found that, as they become wealthier, the convenience of electricity has attracted more uses. The United States is an example. An average annual growth of 4 percent in the economy (in real terms) from 1964-74 was accompanied by a 6 percent a year growth in electrical production. The British figures were 2.5 percent and 5 percent respectively, and for the world as a whole, 5 percent and 7 percent. NZED and Treasury figures tend to show that for New Zealand an annual 2.5 percent per annum growth rate in real Gross Domestic Product (GDP) has been accompanied by growth rates of about 5 percent in non-domestic electricity consumption. In general, however, such relationships are complex, and can change with time (see chapter 8)

16. The general pattern of past consumption has been interrupted and perhaps permanently slowed down in many countries by the energy crisis of recent years, which has, besides inhibiting economic growth, led to campaigns to reduce consumption. The long-term effects of these movements are still uncertain, but, as Terence Price in his *The Balance of Uranium Supply and Demand* said in August 1977, "Trends in the cost of nuclear power, relative to fossil-fuelled generation, imply that it will increasingly be the rational economic choice, if judged on the basis of

energy economics. The hope it holds out in the longer term, of greatly reducing the need for fuel-imports, will also make it strategically attractive. But in some countries the desire to utilise indigenous resources, to safeguard employment amongst coal miners, or to maintain diversity of energy supply, may influence the choice—and thus add to the uncertainty of nuclear forecasting".

17. Whether a continuing economic growth will improve the "quality of life" as well as the economic standard of living is a matter of opinion, but we would agree that some growth is necessary "to maintain employment in increasing populations, to improve the conditions of the poor, finance the cleaning up of the environment, and to maintain favourable positions in international relations, particularly with regard to trade, balance of payments, and defence". (*Economic Growth in the Future*, The Edison Electric Institute, 1976).

18. Many of those who oppose economic growth talk about the world, not as it is, but as they want it to be. But in a democracy such as New Zealand, a Government has to face the realities of existing life-styles, and the wishes of a majority. We have had this reality in mind when considering the many "scenarios" constructed here and overseas to demonstrate possible ways of life having low energy consumptions. The "Maiden Scenarios" in particular are a most valuable contribution. They themselves make it plain that they are not intended to say what should be done, but rather to test and compare the possible consequences of different policy choices. In the end, of course, as their authors recognise, it is the public who will decide what life-styles they want. We remain unconvinced that most New Zealanders are in 1978 ready to adopt a way of life which is greatly different from that which our society has enjoyed for the last 30 years.

#### NUCLEAR POWER—ITS PLACE IN THE WORLD ENERGY SCENE

19. Nuclear power is a relative newcomer to the world energy scene, confined for many years almost entirely to military objectives. This early and unfortunate association has bedevilled its later use for power production, and is partly at least responsible for the cloud of suspicion and distrust which envelops it today. Nevertheless, its use for power production has grown remarkably, and is thought by most people concerned with electricity production to be likely to climb during the rest of this century. In chapter 4 we discuss nuclear fission, and the way it is employed for electricity generation, touching on the extent of its present use, probable developments in technology, and what use may be made of it in the future.

20. Most New Zealanders are aware that a number of countries have for some years used nuclear energy to produce electricity. Nevertheless, they still view it as an emerging technology, novel and esoteric. They have no clear idea of to what extent, and for how long; it has been used. They know still less about its expected development. Electricity from nuclear power was first produced commercially at Calder Hall in England in 1956. Since then, in many countries, 1400 reactor years of commercial power have been accumulated, incidentally without a single accident leading to a radiation-related disability to the public. But there has come about in recent years a widespread protest against its use. This, with the recent economic down-turn in western Europe and the United States, has resulted in few new orders for nuclear plant, some postponements of new installations, and in some cases, cancellations.

21. Though this state of affairs has not been confined to nuclear plant, some of the construction side of the industry has been affected by pessimism—it has been described as "sick". Certainly it appears that some earlier forecasts of growth were unjustifiably optimistic, making any forecast of growth suspect. Nevertheless, it was our experience that the officials and engineers responsible for delivering electricity to the nations we visited were almost unanimous that nuclear power was a necessary and irreplaceable source of the future energy for mankind in the short and in the longer term.

22. To get the widest possible view of the world's nuclear scene—the extent of its use at present and its plans for the future—we turned to the records of the International Atomic Energy Agency (IAEA) of 1 March 1977. (Other figures obtained from the Atomic Industrial Forum (AIF) detailed in chapter 4 are in places higher, because the information was collected on different dates.) The following are assessments from the IAEA records:

- 19 countries were producing electric power by nuclear means, from a total of 197 reactors with an aggregate capacity of 88 248 MWe.
- 33 countries (including 18 of the 19 mentioned above) had plans to extend their production, or to enter the field. There will almost certainly be delays in planned construction, but the figures were taken from committed programmes on which construction had begun or for which at least letters of intent had been signed. The aggregate planned was 564 reactors producing 428 597 MWe of which 356 337 MWe were expected to be available by the year 1984.
- Much of this will be developed outside the United States and British programmes. The communist countries are moving rapidly to an increased commitment. The Soviet Union had 26 operating reactors producing 6616 MWe. Its formed plans are to expand to 57 reactors producing 34 816 MWe. The German Democratic Republic (presently at only 879 MWe) plans to increase its output to 4959 MWe. The developing countries, too, are heavily involved. Plants are operating in five developing countries. Twelve other developing countries have nuclear plants under construction, or planned for operation by 1985, with an aggregate capacity of 28 000 MWe.

23. Planned programmes are not confined to the present types of nuclear reactors. Despite the opposition to the Fast Breeder Reactor (FBR) as promoting a plutonium economy, it is now increasingly recognised as a logical and an acceptable development. Five nations are now developing them-Japan, United States, Britain, France, and the Soviet Union. Indeed, in France and the Soviet Union, liquid-metal cooled FBRs are now entering their third stage of development with the building of the French 1200 MWe "Super Phenix", and a Russian 1600 MWe project. Even in the United States, despite President Carter's opposition to the substantial Clinch River programme, the FBR option still appears to be open. The predominant opinion among the nuclear power experts we met overseas was that, in the years to come, fuel considerations will most probably make FBRs inevitable. In Britain, the Royal Society considers that a credible nuclear policy must in the long run be based on them. There is also the possibility of using thorium in reactors of the breeder type.

24. At the International Conference on Nuclear Power and its Fuel Cycle held at Salzburg in May 1977, the Director-General of the IAEA, Dr Sigvard Eklund, summed up the future scene thus:

For the world as a whole the indicated ranges of nuclear power capacity are of the order of 200 000 MW(e) for 1980, 900 000 MW(e) for 1990 and 1 300 000 MW(e) for the year 2000. The share of nuclear power which is today less than 10 percent of electricity and less than 3 percent of primary energy will grow to some 35 percent of electrical energy and 15 percent of primary energy by the turn of the century.

In his closing remarks Dr Eklund asserted agreement between the delegates present on these two points:

- (a) In the short term nuclear power offers an immediate substitute for the oil and gas used for electricity production and represents for many countries deficient not only in hydrocarbons but also in coal resources, a substantial alleviation of their dependence on foreign imports.
- (b) In the longer term it holds out to the world a technologically mature solution to its increasing energy needs and places a safety net under the future development of mankind; for the ultimate potential of solar energy remains difficult to assess and nuclear fusion is still at a laboratory stage.

25. These projected growths can all be affected by the flowing tide of objections by people concerned, usually deeply, about the moral, environmental, and health consequences of a nuclear programme. Such opposition could more seriously affect the projected figures than has often been allowed for; indeed, as we have already observed in chapter 1, the chairman of the UKAEA, Sir John Hill, has said that "the problems of nuclear power are not now engineering or technical, but problems of political will and public acceptability".

#### Public Acceptability

26. Any Government, weighing the advantages and disadvantages of a nuclear power programme, must of course take into account public acceptability or lack of it. The subject was covered at length during our inquiry, and full detail may be found in chapter 5. From the experience gained from our hearings, interviews, and visits, we discuss contemporary attitudes in New Zealand and overseas. Though it is difficult to identify the moral and social implications of a nuclear power programme, we deal with them in some detail in Part IV which is directed towards the consequences of introducing nuclear power.

27. We have remarked earlier that the history of nuclear power is one of official enthusiasm, early public acceptance or apathy, and then of rising opposition. Especially when the environmental movement directed attention to the wasteful use of global resources and to the high consumption of energy in developed countries, nuclear power provided a focal point for their arguments. Differing opinions held by eminent scientists have not helped resolve the conflict in the public mind. Voting in State polls in the United States, as well as opinion surveys there, show a two-to-one majority in favour of nuclear power. In Canada an opinion poll showed that nearly half the population knew little about nuclear power, but of those who did, 56 percent thought it "worth the risks" involved, with the rest divided between the undecided and the opponents.

28. In Britain, initially perhaps the leader in the new technology, nuclear power at first seemed to be welcomed enthusiastically, and several nuclear power stations were built in different places, in most cases after

the holding of local public hearings. Partly because other forms of energy later became available, no such planning hearings have been needed for some years, until the 1977 Whitehaven Inquiry into the proposed extension of the Windscale reprocessing plant made possible expressions of present public opinion on nuclear power. We formed the clear impression during our visit that in Britain there does not seem to be any appreciable opposition from those living in the neighbourhood of nuclear plants, and we noted the wide opportunities to communicate with plant staff through local liaison committees. But there are certainly some national environmental groups who object to nuclear generation, and who question Britain's needs for more electricity, and there are those who are worried by the moral issues arising from even the peaceful use of nuclear power.

29. It is well known that opposition to nuclear power has recently built up markedly in Sweden, West Germany, Switzerland, Austria, and France, with varied, but usually delaying effects on planned construction. At present the only European countries apparently able to proceed with their nuclear programmes unhindered by public opposition seem to be those of the communist bloc, most of which have substantial nuclear programmes.

30. The only scientific sampling of New Zealand opinion about nuclear power appears as a small part of a wider study of household energy consumption. In this postal survey, only 24 percent favoured nuclear power over oil-fired or coal-fired plants, though in a parallel survey of engineers, 41 percent favoured nuclear power. In a small pilot study based on Birkenhead and done in more detail, only 25 percent favoured nuclear power. The most extensive effort to mobilise New Zealand opinion against nuclear power has been Campaign Half Million whose petition attracted 333 088 signatures.

31. Whether a numerical count of submissions to our inquiry is a reliable guide to public opinion might be a matter of argument. Numerically, they have been heavily opposed to nuclear power. Most of the organisations which had sampled their members' opinions found very little support for introducing nuclear power into New Zealand. They considered it an expensive, dangerous, imported technology. However, it should not be overlooked that, though New Zealand with no established nuclear industries has no strong pro-nuclear lobby, it has a strong environmental lobby.

32. On one significant point New Zealand opinion appears to differ from that of many other countries. That is in the attitude of the trade unions. In the United States trade unions have generally supported the nuclear industry in various State initiatives as important for employment, and as far as we can gather the same view is generally accepted by the similar unions in Britain. But the New Zealand Federation of Labour stated that it was firmly opposed to introducing nuclear power until it could be shown to be "safe and not harmful to the environment". We imagine that any Government would consider trade union opposition a formidable factor to take into account in decision-making.

#### Information and Education

33. The origins of nuclear technology in weaponry did not for a long time encourage free exchange and dissemination of information about its peaceful uses. Recently, the opposite trend seems to be taking place, witness the almost notorious detail and bulk of the widely-known Rasmussen study on reactor safety. Articles, magazines, books, technical

and popular, appear daily. Much of the writing is identified with one side or the other of the nuclear controversy and so is suspect to those of the opposing view. It has been our hope throughout that our inquiry would stimulate the nuclear debate in New Zealand and help clarify the issues for the public. The way that participants in the hearings established communication with one another and exchanged opinions was greatly encouraging. We have, however, as we remark in chapter 1, been somewhat disappointed by the reporting of the hearings by the news media. Such reports as were made seemed insufficient to allow the New Zealand public to get more to grips with the mass of objective information at present available about nuclear power.

34. We heard various suggestions about possible public discussion programmes, and discussed their worth with people who have been promoting and running similar programmes in many countries overseas. We are left with reservations about the effectiveness of such methods of informing and involving the public. But we do see a positive need for more and better balanced education on energy matters, and especially for nuclear power to be discussed and taught in its proper place as one aspect only of the total energy scene, not as a separate isolated subject. Only if it is seen in such a setting and weighed along with its alternatives, can the educational process be of value. We believe that discussion programmes are more effective when they are based on small groups rather than on large formal debates. In Austria recently an ambitious attempt to promote wide public interest and education by formal debates proved disappointing. It was hard to find suitable participants and to get full and objective reporting. Such schemes can easily polarise opinion, and too often only the sensational parts are reported in the media.

### THE CASE FOR NUCLEAR POWER IN NEW ZEALAND

35. As we have noted earlier, official attitudes towards the case for a nuclear power programme have changed considerably since we began this inquiry. Until recently the official forecast of electricity demand was 49 774 GWh a year in 1990, with perhaps 80 400 being needed by the end of the century. The shortfall in generating capacity in 1990 was likely to be 1200 MW. With no clear indication that this could be met in time from alternative indigenous resources, and with nuclear power being a commercially proven technology, an early "decision in principle" for a nuclear power programme was thought desirable. The proposal came in for much criticism, and, with the forecasts on which it was based, was considerably modified. In chapter 6 we discuss the 1977 CRPR forecasts and the changes in the NZED proposals-especially the reduction to a generation figure of 60-70 000 GWh a year for the year 2000, and the replacing of the request for an early "decision in principle" with a case for preparing for a nuclear power programme should that ever prove to be necessary.

36. In chapters 7 and 8 we reach the point where we must make the pivotal judgment of whether, despite the changes in general, and present official, viewpoints, nuclear power is, or is not, likely to be needed in this country in this century. That judgment requires as a preliminary step a survey of present generating capacity, patterns of consumption, the indigenous resources likely to be available, and their ability to meet the officially projected growth in demand. We outline now, as simply as practicable, our main considerations and conclusions on these matters.

## Electricity Generation in New Zealand

37. At 1 July 1977, New Zealand's estimated generating capacity was 5324 MW (3488 MW hydro, 1836 MW thermal), and the estimated energy consumption for the year 1977–78 was 22 080 GWh (16 356 GWh hydro and 5724 GWh thermal). The actual net energy generated in the year 1976–77 was 20 915 GWh. Present patterns of consumption correspond to an annual load factor of 59 percent. (Load factor is the ratio of the average power demand to the peak power demand in any year.) At the moment, base load amounts to about 60 percent, intermediate load to about 37 percent, and peak load to only 3 percent of the energy output. The generating capacities in the different categories are about 45 percent base, 35 percent intermediate, and 20 percent peak load plant.

38. Two official 1977 forecasts for the years up to 1991–1992 have been made, the more rapidly growing of the two giving 47 664 GWh with an estimated generating capacity of 11 087 MW for that year. The 1977 PCEPD plan is based on this more rapid forecast. When fully completed it should be capable of supplying 49 000 GWh a year, the corresponding generating capacity being 11 422 MW. But irrespective of the date when the existing plan is completed, the prime concern of the Royal Commission is with developments beyond that date, and, as our terms of reference relate solely to the introduction of nuclear power, our inquiry must be orientated towards the introduction and type of further base-load plant, because nuclear power, though suitable for base load, is in its present development, not really suitable for intermediate and peak loads.

39. Looking beyond the 1977 plan, it is conceivable that there could be another 40 000–42 000 GWh a year available by the end of the century, 6000 GWh from North Island coal, 6000 GWh from South Island coal, 13 000 GWh from hydro, 7000 GWh from geothermal, 3–4000 GWh from small hydro, and 5–6000 from a number of other sources (see chapter 7). It is unlikely, however, that all of this could be developed by the year 2000 even if it were needed. For these later years the MWD put forward an accelerated feasible plan to develop the 20 000 GWh of hydro and geothermal power, considering that this was all that would be realistic. This programme could only be completed by the end of the century if there were no major environmental objection, and if the necessary manpower and finance were provided. It could result in some overcapacity in the earlier years of implementation.

40. For the years beyond the existing power plan (that is beyond 1992), the alternatives to nuclear seem to us to be either geothermal or coal. Because it is ideally suited for intermediate and peak load, hydro power should in the future preferably not be used for base load if there is a suitable alternative. The MWD programme is capital intensive, but the resulting unit cost of electricity from the geothermal plants is considered by the NZED to be 1.6 cents per kWh, and from the hydro plants 2.5 cents per kWh, which may be compared with the NZED estimate of 2.9 cents per kWh as the comparable nuclear cost.

41. A longstanding difficulty in the way of extended use of geothermal power is disposing of the waste water containing noxious substances brought up from underground. It appears that the problems of disposal may have now been solved. The water can be either treated and disposed of in natural waters, or (probably the more satisfactory choice) injected around the perimeter of the geothermal field. In either case the cost is only about 5 percent of the total cost of the electricity produced. Considered

purely as "mines" for hot water, the geothermal fields can be regarded as renewable for periods of at least 100 years, perhaps longer.

42. As we have said, the NZED estimate of demand for the year 2000 is now, allowing for uncertainties, 60–70 000 GWh. The MWD programme could just meet the upper limit of the forecast but may have to be supplemented by another Cook Strait cable and associated further development of the North Island coalfields. This could be done. But major development of the coalfields is limited by technological, environmental, and skilled manpower factors. Although coalfields could probably meet needs to 1992, coal-fired base-load stations using indigenous resources cannot be regarded as an alternative to nuclear power up to the turn of the century. The most promising indigenous alternative is, in our view, geothermal power.

43. We do not see further discoveries of natural gas providing a suitable alternative for base-load generation, although such stations could perhaps be built as combined cycle plants for intermediate loads, or as total energy systems. Nor do we see unorthodox sources—wind, waves, biomass, or solar radiation—making a significant contribution before the year 2000. New Zealand's low tidal ranges make the possibility of using tidal power negligible.

44. After the year 2000, there could be yet further contributions from hydro, geothermal, and coal. However, the use of coal for electrical generation would have to be carefully weighed against other possibly better uses, especially to replace oil for process heat in industry and for conversion to liquid fuel. For intermediate load, wind power is a possibility, and discovering further oilfields could contribute significantly.

45. It is doubtless possible, as we say later, that the levels of consumption by the year 2001 could be substantially less than 70 000 GWh a year. This would leave significant known reserves remaining. So in our view, with all suitable coal and geothermal resources in use (including others additional to those mentioned), it could be about 2005–2007 before an operating nuclear plant would be needed (see chapter 15). But beyond this time, considering that then existing base-load plant such as Auckland No. 1 and 2, Huntly, and perhaps even certain South Island hydro must be replaced as base-load units, the need for nuclear power becomes then a very real possibility.

46. It is not for us to construct a future overall energy policy for New Zealand. Such a policy is presently being considered by the Minister of Energy aided by a committee of officials. Nevertheless, as we have already indicated, because the case for nuclear power is founded entirely on an alleged need for further electricity generation in the future, we believe it essential that we investigate the most suitable means for reaching the production needed, the extent of local resources, and how they can best be husbanded. In this, we have had unavoidably to impinge on matters of general energy policy. We hope that our thoughts will be of some help to those who have to frame policy.

47. Certain steps can be taken to face the projected future. Summarised they are:

• For the moment planning should be based on the assumption that about 70 000 GWh (a figure later discussed and confirmed in this overview) could be needed for the year 2000. This figure could change as future trends become more apparent.

- The programmes of coal exploration and investigation of geothermal potential should continue to be accelerated.
- All necessary financial and manpower resources should be made available as needed to implement the MWD hydro and geothermal programme.
- There should be a complete demonstration, associated with the Broadlands geothermal project, of the adequate disposal of waste geothermal waters.
- The potential of unorthodox sources such as wind, wave, solar, and biomass should be continually investigated and surveyed. It is recognised, however, that developments in these areas primarily depend on overseas technological progress.
- Nuclear power should be retained as an option for the future with a possible commissioning date of 2005–2007 in mind. This timing may need to be revised as future trends become more apparent.

48. It is to be noted that these conclusions receive support from the FFGNP which, in a careful and extensive survey of New Zealand's resources, believes that, if they are fully developed, they could provide 70 500 GWh a year by the year 2000. The report stresses that to achieve these figures, electric power development must be given high national priority, and that the figure of 70 500 is probably the upper limit of what could be reached by orthodox methods of generation. Indeed, because of the huge effect of such a programme, the FFGNP considers that it might be difficult to reach, or even approach, the potential figure. As already implied, the MWD considers that similar figures can be reached by 2000 by adding more geothermal and hydro stations to the production set down in the 1977 power plan. It adds no fossil-fuelled stations beyond those specified in the plan, nor does it allow anything for unorthodox forms of generation. It, too, emphasises that these figures could be reached only if the necessary resources of manpower, time, and finance are made available. It considers that there is a reasonable expectation that the manpower resources could be found without introducing serious imbalances in the national construction industry, but it is doubtful if the programme could be further accelerated. The NZED, though accepting that full development of indigenous resources could meet its projected consumption figures of 60-70 000 GWh a year, thinks that development unlikely because of environmental and feasibility restrictions.

49. We agree that attaining a capacity of about 70 000 GWh a year will depend mainly on the resolution of the country to do it and on the priority given it. We believe that it can be reached by extending our geothermal and hydro potential, though (as we discuss in chapter 7) some increased use of domestic coal reserves will be necessary, and we do not overlook the forceful exposition of the special difficulties in the way of increased coal mining given by the Secretary of Mines, Mr I. D. Dick. Certainly it will call for resolution. The provision made by the Government in its 1977 budget statement setting up an intensified programme of geothermal investigation, and coal and petroleum exploration, indicates an understanding of the problem, and a resolve to ascertain the extent of our resources and to develop new ways of making energy available.

50. We believe that nuclear power is unwarranted in New Zealand until at least the end of this century. Doubtless the introduction of nuclear technology, with its demands for new skills and quality assurance, could stimulate and develop our manufacturing sector, an important consideration in a world where exporting is highly competitive. But whatever the advantages of introducing nuclear generation, there are at this time decided advantages in delaying its introduction. The technology is going through intense activity and development. Improvements in design and construction of established forms are emerging. The FBR is in the stage of exploitation in several countries. Thorium may prove to be a more acceptable and more abundant fuel than uranium. Nuclear fusion presents exciting possibilities for the future. Moreover, the industry, presently facing articulate and widespread opposition and meeting rises in the capital costs of plants, is accepting standardisation along with the need for improvements in quality and safety. Finally, but most importantly, there are uncertainties in the supply of fuel and the disposal of waste. A satisfactory fuel supply must be reasonably certain before the unavoidably large capital investment of a nuclear programme could be justified. Shortages and steep price rises, as well as the political attitudes of supplying countries, could also present great difficulties in the future. The problems of final high-level waste disposal are being studied, but have not yet been demonstrated to be successfully solved though it is likely that they will be. Clearly the balance of argument is heavily on the side of postponing a decision.

51. But whether New Zealand can do without nuclear power does not depend on governmental action alone. To achieve that, the people of this country will have to accept the environmental consequences of enlarged programmes of hydro, geothermal, and coal development. The present levels of electricity production will not meet the needs of the years ahead. Further generating capacity must be installed. In the choice of the form of generation, nuclear power should be judged on its own objective intrinsic suitability and desirability; it should not be justified by fears of shortages brought about by subjective opposition. Nevertheless, the attitudes adopted by some organisations and witnesses during our inquiry oblige us to say quite firmly that unreasonable obstruction to the environmental impacts which the enlarged hydro, geothermal, and coal production will necessarily entail, could make the adoption of nuclear power inevitable, perhaps even in this century. This situation was not, in our view, always sufficiently faced by opponents of nuclear power who attended our inquiry, especially by environmental groups. On the other hand, we were impressed by the fact that comparable groups in Britain and the United States realised better the force of what we are saying-that unreasonable opposition to developing additional generation by conventional means could result in the case for nuclear power being made overwhelming, through the existence of unsatisfied demands which the opposition itself has helped to create. If New Zealand wants more electricity, and we are sure it will, some environmental price will have to be paid.

#### Future Electricity Consumption

52. Is the official figure of 60-70 000 GWh a year by the year 2000 a reasonable estimate of the demand of that time? We have thought it necessary to attempt our own estimate (chapter 8), primarily to understand the problems and assumptions involved. In doing this we have been guided by the methods used by the NZED, but we have tried to give our own tests of the validity of the departmental estimates. We have broken down the potential and likely market into its various economic sectors, and sought to estimate the growth and extent of the future sector demands. In so doing we have specifically considered end use, probable

growths of population, involvement of industry, and possible changes in life-styles, including an increased desire for space heating and cooling. We have also taken account of the probable effects of conservation and substitution, of the contribution from combined heat and power generation, from the substitution of one source of energy for another, and the adoption of some still largely undeveloped forms of energy use such as district heating. In the end we estimate that electricity consumption for the year 2000 should be in the range 50–70 000 GWh a year, and that the most likely demand which must be met by the NZED is about 60 000 GWh, though planning should take into account an upper limit of 70 000. All this is very much in line with the NZED forecast.

53. All methods of forecasting future markets or consumption are suspect for each must make assumptions which may or may not prove to be correct. Nevertheless, because at this point we are at the heart of any examination of the need for nuclear power, we think it desirable to recount here the more important of the factors and calculations which give rise to our estimates, (for detail see chapter 8).

54. The present pattern of electricity consumption by economic sectors is: domestic, 45 percent; commercial (including public services, etc.), 15 percent; total industrial, 40 percent; and transport almost nil. During 1969–76 the large industries (that is the forest-based and metal-smelting industries) were responsible for 42 percent of the increment in consumption. However, it is believed that this sector's share is likely to decrease rather than increase by the end of the century.

55. The present pattern of consumption by end use is: low-grade hot water, 30 percent; space heating, 9 percent; high-grade heat (other than specialist applications in industry), 7 percent; and "fixed", 54 percent. (By "fixed" we mean that there is no really suitable alternative to electricity.) This value for the fixed component is considerably higher than often stated. The practical acceptance of various conservation techniques would at present probably lead to only about a 15 percent saving. The MER claims that even by 1990–91 conservation techniques are likely to lead to only a 10 percent saving. The use of electricity to produce low-grade heat in industry appears to amount to only about 5 percent of the total electricity used by industry, and in the case of high-grade heat it is only about 16 percent, apparently used for specialist purposes.

56. A major problem in forecasting future demand is the inadequate identification of potential markets. The domestic sector has been extremely well researched, even down to consumption by individual household appliances, but the same cannot be said of other sectors. It was, however, apparent from cross-examination that both past and present work by the NZED and the NZERDC is quickly correcting this deficiency. The use of electricity in the large industries and the transport sector is, of course, well defined; but in the commercial and other parts of the industrial sector, mathematical models appear to be necessary. It is well recognised that automation could lead to significant growths in demand.

57. In the domestic sector, space heating is of most concern. Though most New Zealanders are at present satisfied with a low level of comfort heating, demands for more heating are expected to grow rapidly. However, subject to certain qualifications, we do not see this as of great importance, for, as the demand increases, certain conservation techniques will become economically attractive. Insulation and the use of heat pumps

are two of these, and in the long term, district heating is a possibility. In the end, of course, there will be only an apparent rather than a real saving in electricity, if all it results in is merely increased comfort.

58. Of these conservation practices, insulation is already economic, but heat pumps are not, though they would be, even now, if North American levels of thermal comfort were sought here. There could be many heat pumps in New Zealand by the end of the century, curbing the demand for electricity for space heating. In situations (especially in the commercial sector) where heat pumps are likely to be economic, we think they should be encouraged now. Although this may not lead to immediate savings, it is essential that an adequate sales and maintenance service should develop to support a large domestic market if and when this should occur. It would be unfortunate if heat pumps were rejected by the public because of inadequate servicing.

59. Air conditioning, in the form of summer cooling, appears to be unwarranted in New Zealand in the domestic, but possibly warranted in the commercial sector. At present the economics of solar hot-water heaters are uncertain, and further studies are being made. Obviously their economic comparisons with other fuels would improve if the price of electricity should be raised to near marginal costs, or the installation costs of solar heaters decrease substantially. Their future certainly appears promising.

60. Considering reserves of natural gas, we estimate that at most about 4500 GWh a year or less is likely to be saved by 2001 by substituting gas for electricity. Very recent announcements about increases in those reserves would correspond to only a 13 percent increase in the figures used in chapter 8. However, to be economic, gas must be used for two out of three functions of cooking, space heating, and water heating; and to save 4500 GWh a year, at least 300 000 houses (out of New Zealand's estimated 1.6–1.7 million by 2001) must have gas laid on.

61. In industry the first essential for saving electricity is good housekeeping. Tariff structures can help in this. The combined production of heat and power should be encouraged, although as this is capital intensive, governmental incentives may be necessary. We estimate that by the year 2001, the demand on NZED generation could be reduced by such practices by 3000 GWh a year. We also believe that there must be more attention paid in architectural design to passive techniques of energy conservation in all sectors.

#### Our Appreciation of Future Demand

62. Past patterns of growth and consumption lead to an estimate that New Zealand could need 68 000 GWh of NZED electricity supply for the year 2000. The figure is based on present rates of population growth, and a  $3\frac{1}{2}$  percent per annum rate of increase in real GDP, this being the upper limit suggested for New Zealand over the next decade by the OECD. This 68 000 GWh may be broken down by sector: 26 000 GWh domestic, 28 000 GWh total industrial, 11 000 GWh commercial, and about 3000 GWh transport. Present plans for the large industries could result in this figure being about 4000 GWh too high. If this were so, our base figure would reduce to 64 000 GWh for the year 2000. But an increase in the rate of change of real GDP to 4 percent, with a corresponding increase in population, could return it to about 68 000 GWh. 63. We recognise that certain possible large-scale movements could reduce the lower base figure of 64 000 GWh considerably, even down to 50 000 GWh. As we have said, the use of gas in 300 000 houses could save 4500 GWh. Industry producing some of its own electricity by total energy systems (TES) could save 3000 GWh. From "in-house" production, there could be a saving in the transport sector of 1500 GWh, and a further saving of 1500 GWh by using solar water heaters. Improvements in transmission could save about another 1000 GWh. Furthermore, real price rises over the next 20 years could curb demand in an absolute sense by about 5 percent. In total there could be a reduction of about 14 000 GWh. Even further savings could be stimulated by an increased use of TES in industry, and by adopting other techniques of economic conservation in all sectors.

64. We believe that conservation techniques are unlikely to succeed unless they demonstrate a well-defined economic advantage. Thus, the public must be made plainly aware of the magnitude of the advantage. The examples deserving encouragement are especially household insulation and heat pumps.

65. In arriving at our initial figure of 68 000 GWh we made the following assumptions: (a) that the pattern of use of electricity in the industrial sector for producing process heat will be virtually no different from that of today; and (b) that there will be no major developments in the electrification of the private transport sector, although the public sector was allowed for. If much private transport should be electrified, we would think it desirable to use present (and if need be introduce new) oil-fired power stations. It would result in a more efficient use of primary fuel, and the capital cost of such stations is low; they can be built relatively quickly, and respond quickly to demand. Nuclear power does not need to be introduced for this purpose at least initially. For these various reasons, we believe 50 000–70 000 GWh for the year 2000 to be a reasonable estimate of the range of possible demands.

66. Our higher base figure of 68 000 GWh is very much less than the socalled historical value of 124 000 for the year 2000, which projections of past growth would imply. It became apparent during the inquiry that "historical" rates of growth really only apply to the periods during which they occurred. Nevertheless, if all houses end up being all-electric, and all are heated to suggested levels of thermal comfort by electrical resistance alone, and if the transport sector is completely electrified, then the figure of 124 000 GWh might well prove to be accurate. At the present time, however, one can detect signs of saturation in all sectors apart from transport (where negligible electricity is at present used). Further analytical studies could help much to clarify this aspect. Again, our figure of 68 000 GWh for the year 2000 falls within the NZED range of 60– 70 000 GWh. This is not surprising as we adopted a similar approach, though we tested the assumptions and limitations in a somewhat different way.

way. 67. Finally, we mention the steps which we would like to see adopted now in relation to future electricity consumption:

- (i) The use of heat pumps should be encouraged wherever a distinct economic advantage can be shown.
- (ii) As a minimum all houses should have ceiling insulation of one form or another.
- (iii) The use of electricity for producing process heat in industry should be constantly monitored.

- (iv) Space heating (with particular emphasis on the criteria for thermal comfort) should be exhaustively studied.
- (v) Analytical techniques for forecasting and predictions should be further developed. Although these may give incomplete views or inadequate analyses, they could be very sensitive indicators of departures from past patterns of consumption.
- (vi) Every encouragement short of coercion (which we believe to be unnecessary) should be given to adopting economically viable techniques in an attempt to limit demand on NZED generation. If demand can be reduced to about 50 000 GWh for the year 2000, New Zealand should enter the next century with a surplus of resources. It would then have many options open to it.

#### Conclusions

68. It is our view then that, subject to certain conditions, nuclear power is not justified for New Zealand until about the turn of the century, or even perhaps later. But this does not mean that a decision to adopt or reject it can with certainty be postponed until the year 2000. In the course of our overseas study we discussed the lead times (the period between the decision and the coming on stream of a nuclear station) with a number of utilities and construction firms presently engaged in nuclear work. Owing in no small part to the opposition of environmentalist and other groups opposed to nuclear power, the lead times have recently been considerably extended in all except communist countries. Little opposition is reported in the communist bloc to their substantial present and projected nuclear programmes. Many power plants now being built in the non-communist world are years behind their schedule dates. The advice which we received from many places (including the IAEA and the International Energy Agency (IEA) ) is that in a country like New Zealand, which has not already begun a nuclear programme and where opposition to it is likely to arise, a lead time of 15 years should be allowed for. The NZED also suggests 15 years as an appropriate period. If this be accepted, then it is all the more clear that consumption and production figures must be constantly watched, as indeed they are. Moreover, it also follows that the question of nuclear power or not should again (as we have already indicated) be considered in depth before too long, say no later than 1985. Furthermore, we believe that the Government should, as the PCEPD urges, take the necessary steps to ensure that New Zealand maintains and updates its knowledge of nuclear generation as well as evaluating and proving alternative means, so that it is to that extent qualified to avail itself of the nuclear option should it prove desirable. The MWD, the MER, and the NZED share this view.

69. Of course, it could be argued (though it was not) that even though nuclear power may not be necessary to meet our demands up to the end of the century, nevertheless nuclear generation has such advantages (for example, in cost and convenience) that it should, to meet the demands, be preferred *now* to further reliance on those conventional present or available methods of electricity generation. For reasons which we detail later in discussing the consequences of a nuclear programme compared with the consequences of alternatives, we are far from the view that, in this decade of the 20th century, nuclear power has advantages for New Zealand which markedly outweigh its disadvantages. Indeed, as we have said, we believe that the balance of considerations heavily favours delaying its introduction for as long as is reasonably possible.

70. We conclude then that in these circumstances nuclear power should only be adopted if there is no really satisfactory alternative, or if it is shown to be so much better for New Zealand than other methods of generation that to reject it would be unwise. Neither of these situations exists now. But things could change in the not too distant future, when, as is confidently expected by scientists overseas, many of the contemporary difficulties and disadvantages of nuclear power generation will have been overcome. Nuclear power could, indeed, well prove in years to come to be a cheaper, more efficient, and wiser choice than using much of our remaining hydro and geothermal potential.

#### Maintenance of the Nuclear Option

71. We have said that no one now asks for a recommendation that nuclear power should be made available before the year 2000. When this inquiry began there was some advocacy, especially from the MER and the NZED, for a "decision in principle" to be made quickly. The phrase seemed to us an unfortunate piece of administrative jargon of uncertain meaning. It soon became clear that it meant different things to different people. To some it clearly implied a substantial but undefined degree of final decision and commitment; to others it was less final. However, the MER and the NZED eventually conceded that no decision in principle in the sense of any commitment need be taken at this stage, though both stressed that New Zealand must keep itself continually informed about nuclear development. Specifically, the NZED asked that we endorse preparatory steps which would keep it informed about nuclear energy and its application to New Zealand. These were:

- (i) Monitoring world activity in unresolved areas (for example, waste disposal facilities, the development of multinational fuel cycle centres, uranium availability, cost escalation).
- (ii) Studying other important developments in nuclear energy (for example, new technologies, standardised designs).
- (iii) Establishing the viability of reactor sites in New Zealand.
  - (iv) Investigating in a New Zealand context the disposal of radioactive wastes, including spent fuel.
- (v) Sending staff overseas for training in nuclear technology to maintain a small core of staff with a suitable depth of knowledge and experience.
- (vi) Actively promoting understanding and discussion of the issues associated with nuclear power and energy in general.

We view these activities as being in line with the recommendation of the PCEPD that New Zealand should maintain and keep up to date its knowledge of nuclear generation—a recommendation which we support. We think it appropriate that the NZED should pursue these particular activities.

72. Two other preparatory steps were recommended as desirable for any future nuclear programme should that prove to be needed: that a research/training reactor be bought; and that there be a "timely" establishment of a licensing authority to which, if it were decided to begin

a nuclear programme, application could be made for licences to build and run a particular station. The first of these was raised in two different contexts. The New Zealand Institution of Engineers favoured an early purchase for training purposes independent of a decision to proceed with a nuclear power programme. The MWD, NZED, and the DSIR on the other hand saw the purchase of this form of reactor as part of a nuclear power programme already decided upon, arguing that it would give incentive and opportunity for the preliminary administrative steps to be undertaken without the pressure of dead-line dates. In that context the plant would not be bought until after a firm decision to adopt nuclear power had been made.

73. On our overseas investigations we inquired at research institutions whether a training reactor was worth its high cost. Almost invariably the response was unfavourable. We were told, even in places where research reactors were operated, that they had little value for training, certainly before a firm commitment to nuclear power, unless the institution could do, and did do, original nuclear research. Otherwise nuclear scientists of ability would quickly lose interest, as such things as making isotopes and sterilising pharmaceuticals are not enough to maintain it. Greater training value seems to come from sending scientists overseas to the great centres of nuclear research and engineering. A cadre of about 5 or 6 trained scientists and engineers are needed to start a nuclear programme, and a larger number must be trained to ensure that this many are always available. Training is costly, but the cost is small compared with that of trying to start a programme without sufficient local expertise.

74. Although a research reactor could possibly have some value even now for training purposes and for educating the public in the nuclear debate, we remain unsatisfied that it would be presently worthwhile here. Moreover, there is little doubt that the opponents of nuclear power would see its purchase as indicating a firm intention to follow the nuclear path. But if and when a firm commitment to a nuclear programme is made, a training reactor could possibly be justified. However, we have no sufficient evidence to convince us that that will be so, and we prefer to leave the question entirely open to be dealt with in the light of future circumstances.

75. We take a like approach to departmental requests for the "timely" establishment of a licensing authority as essential to prepare for any introduction of nuclear power. If by "timely" the departments mean establishing such an authority in the near future, we would not favour it as it is unnecessary at present. Opponents of nuclear power would certainly see the setting up of such an authority as a step in a firm commitment to nuclear power. But if (as we think clearly emerges from the evidence of the NZED's Chief Engineer—Development, Mr K. D. McCool) all the departments ask is that a regulatory authority be set up soon *after* a firm decision on a nuclear power programme is made, without prejudicing the decision or the timing of it, then we would agree that it would be a necessary early step so that the authority could give guidance and rulings from the start of planning.

76. Chapter 13 discusses in detail suitable regulatory and administrative procedures for a nuclear programme, and draws attention to the basic principles of setting up a licensing authority, even though such an authority is unnecessary at this stage. Chapter 13, too, mentions the help in the matter that can be obtained from the IAEA, which has already assisted other countries in setting up regulatory and licensing processes. The IAEA Secretariat in Vienna has said that it would be prepared to send a task force to New Zealand for this purpose, and furthermore, that it would help hire experts to act in a licensing authority, either as members or as advisers, until New Zealand can train its own. The advantages of these services could be kept in mind.

## LIKELY CONSEQUENCES OF A NUCLEAR POWER PROGRAMME

77. Though we conclude that an *early* final decision on nuclear power cannot be justified, our Warrant obliges us to consider and report on the likely consequences of adopting it for electricity generation. In Part IV the consequences, as they now appear, are discussed. But we must stress that these consequences are being constantly affected by further scientific discovery and invention, by engineering developments and experience, and by changing political and social attitudes. So much so that even if a decision were made now, there must be over the lead time (at least 15 years) which would elapse before the first nuclear station could be operating, many significant changes in technology which could alter those very consequences—for example, a final solution to the high-level wastedisposal problem. If the decision is postponed, as we suggest, there are far greater probabilities of change. So though Part IV deals with these consequences at quite some length, a more summary treatment is given in this overview.

#### Environmental Consequences

78. It is not surprising, given modern concern about protecting natural environments, that there was much argument during the inquiry about the environmental effects of a nuclear power programme. Chapter 9 deals with the effects on the physical environment. Chapters 10 and 11 deal with the impacts a nuclear programme may have on human beings.

79. In debates about nuclear power it is too often overlooked that environmental changes result from the generation of electricity whatever the means adopted, be it from fossil fuel, hydro, or any unconventional method. The changes may be seen in land use, water resources, air quality, noise and visual impact, and in social conditions. So always a comparison of methods should be made. In chapter 9 we include a study prepared by the MWD comparing the likely impacts of nuclear and hydro stations. Though long, it is novel and most valuable. Which method is preferable depends largely on matters of opinion influenced by the standpoint from which each is regarded, or the particular aspect considered to be important. The difference between the two in environmental terms is not as marked as might have been expected.

80. Siting is a major aspect of any decision on nuclear power, and has a special bearing on environmental effects. The site must meet a number of stringent geological and engineering conditions. We observed while overseas that near urban siting is not unusual. Public safety is thought to be protected by high standards of design and construction rather than by the remoteness of the site. A New Zealand installation would probably be on a coastal or estuarine site with low seismic susceptibility. Most nuclear

reactors overseas are built in areas where the seismic risk is considerably lower than that of most parts of New Zealand where no part of the country could be considered free from the possibility of a large earthquake. This country, with its record of earthquakes and volcanic eruptions, must pay greater attention to detailed geological considerations in site selection if only because the level of seismicity varies considerably over the whole country. Though certain preliminary work has been done towards selecting sites most suitable from a seismic point of view, up to now no really suitable site has been located. The Geological Society of New Zealand is by no means certain that one will ever be found. However, nuclear reactors have been built in Japan and California, both highly earthquake-prone regions. There, geological factors have dominated site selection, and strict codes covering selection, and reactor construction, are enforced. New Zealand would need to do the same.

81. It goes without saying that, in the event of a nuclear power programme in New Zealand, arrangements must be made for the management of radioactive waste. This is discussed in detail in chapter 9. Chapter 4 discusses the origin and nature of this waste. Intermediate- and low-level wastes could be managed locally in accordance with procedures described to us overseas. It is unlikely that a New Zealand programme would justify the establishment of a fuel reprocessing plant to extract plutonium for reuse in the fuel cycle. We believe quite firmly that before any decision is made to establish a nuclear power plant in New Zealand, suitable arrangements for the disposal of high-level radioactive waste must be convincingly demonstrated. We share this view with the Flowers report.

82. The problem of dealing with a nuclear power station at the end of its effective life (about 30 years) must be regarded as another aspect of waste disposal. Decommissioning presents three prospects: lock up with surveillance ("mothballing"); conversion and restricted site access ("entombment"); and unrestricted site access ("dismantling"). It should be stressed that no large nuclear station has yet been decommissioned anywhere. Nevertheless, one can say that the cost of the process will be a further charge on any programme (see chapter 14). The plan, and financial provision, for decommissioning should be laid down at the time of the initial planning of the siting, design, and construction so that the ultimate environmental impact of the decommissioned facility is thought through and felt to be acceptable.

83. Today many eminent scientists are drawing attention to the possibility of a large global increase in the thermal generation of electricity bringing about major changes in both local and world climates. Changes may occur in two ways: by the emission to the atmosphere of waste heat from nuclear parks; and, especially, by the emission of carbon dioxide and particulate matter from fossil-fuelled stations. Levels of carbon dioxide are expected to double early next century, and theoretical calculations predict a rise of several degrees in global temperatures. The effects on climate and sea level could be disastrous. But this area of possible grave danger is at present inadequately understood, though steps are being taken, especially in the United States, to increase research efforts. It may well be that in future years findings from these investigations will materially influence the choice of methods of electricity generation.

### Moral and Social Implications

84. Many people were concerned with the moral and social implications of a nuclear programme and its consequences. Such concern will, we think, increase. Chapter 10 discusses these moral and social issues, though they are not easy to identify, and are almost impossible to quantify. The moral implications raised by the submissions related mainly to possible links of nuclear electricity with weapons development; to the issues of prodigal and unequal use of the world's resources; and to the legacy of radioactive waste left to future generations.

85. Although the origins of the peaceful nuclear technology are to be found in the same scientific research which led to nuclear weapons, the extent of present connections between the peaceful and military uses of the power from the atom are less readily established. Some witnesses contended that New Zealand, if it were to reject all nuclear technology, including nuclear generated electricity, would set a moral example to the rest of the world. We doubt that many people in other countries would so view it. The general issues involved in the increasingly large use of energy (electricity in particular), the depletion of global resources, and the whole matter of waste disposal, are all discussed elsewhere in this report. However, as these raise pointed moral issues, it is important to realise, as we have said, that all methods of generating energy make demands on the environment. However unpopular a heritage of nuclear waste (probably the most troublesome aspect) would be, its impact, both present and future, must be compared with that of the alternatives. Undue depletion of fossil fuels, a process which is already well under way, can surely be regarded as morally irresponsible conduct towards future generations. Another proposal of some environmental groups, that New Zealand should concentrate on exports with a low energy content, and so save its own resources at the expense of some other country's power for further processing, does not seem to us to be a moral solution of the problem. Indeed, some even suggested that it was an attempt to evade responsibility for consumption and pollution.

86. One of the few advocates of nuclear power raised a moral argument specifically and directly linked to reactor safety. He argued that its risks are so much more meticulously investigated and documented than are those from other forms of power generation that they should be morally the most acceptable. This argument raises an interesting point of view, but ignores other moral aspects of introducing nuclear power.

87. The most frequently cited social effect of nuclear power was its constant need of stringent security measures to protect all parts of the fuel cycle. Fissile material must be safe-guarded so that it cannot be diverted to the manufacture of nuclear weapons, or used for threats either by terrorists or by nations, especially those who have not signed the Non-Proliferation Treaty. Nuclear plants must also be protected both from actual sabotage, and from a credible threat of sabotage being used as blackmail. Such protection is not always objectionably visible. Our own observations of security checks at overseas nuclear plants showed them to be unobtrusive in Britain and Canada, and though more obvious and stringent in the United States, still comparable with other industrial security arrangements there.

88. The matter of security assumes another dimension where the socalled plutonium economy is concerned. It was this aspect of the possible development of breeder reactors and fuel recycling which led to those

comments of the Flowers report which were so often quoted: that Britain should not rely for energy supply on a process that produces such a dangerous substance as plutonium unless there is no reasonable alternative. This attitude could change if fuel cycles suitably resistant to proliferation were developed. The Atomic Energy (Special Constables) Act providing for the arming of guards is now in force in Britain. When we visited the country only four establishments (those involved with plutonium) appeared to employ armed guards.

89. The methods which would be needed to counter the threats of nuclear fuel diversion or blackmail would not be welcomed by New Zealanders who value an informal, relaxed way of life, and were considered by some witnesses to be the chief threat to civil liberties which a nuclear programme might produce. We are doubtful whether such measures would really threaten civil liberties, or would more significantly affect the country's social climate than do present measures to counter serious crime. We do not see this as one of the more substantial arguments against introducing nuclear power.

#### Consequences for Health

90. Some lay people and organisations were afraid of the possible effects on man from even the routine operation of a nuclear power programme. We found also marked differences of opinion among scientists and medical witnesses, especially on the genetic effects of ionising radiation. The differences indicate uncertainties in some areas of radiobiology. We are not competent to resolve them but must discuss them to show where the differences lie, and to bring them into some perspective. This is done in chapter 11.

91. The quantitative effects nuclear power may have on health must be fully compared with the corresponding effects of alternative energy sources, and the background radiation to which we are all exposed, if they are to be put in perspective. Radiation exposure of workers in the nuclear power industry appears to us to be kept firmly within the dose limits recognised as safe by the International Commission on Radiological Protection (ICRP). Moreover, the exposure of local and worldwide populations to average radiation from even extensive nuclear power production is low compared with the average exposure from natural sources. The annual collective radiation dose to workers in nuclear power plants is greater than that of the general population.

92. The known or alleged effects of ionising radiation on both somatic (non-reproductive) and genetic (reproductive) cells were much debated. Present estimates of radiation-induced biological effects are obtained from experience of high doses and dose rates, and also from experimental data on non-human systems. The results are tentative, and a linear dose-response relation without a threshold is assumed. The main non-hereditary delayed effect of radiation. However, it is impossible to identify a particular cancer as being due to radiation. Present estimates of radiation-induced genetic effects are based on experimental data from low dose rate exposure of mice and flies. The possible mutagenic properties of radiation (including the radioactive isotope carbon-14) originating in nuclear power stations must be assessed in relation to those derived from non-radiation causes. Unfortunately, there is here a conspicuous lack of

data from medical sources. All we can say is that on present evidence there is no need for concern about the effects of emissions from the routine operations of nuclear power stations.

93. During our visits to overseas operating nuclear power plants, we were impressed with the monitoring procedures used to record the presence or otherwise of routine or accidental emissions. Nevertheless, we stress that public health authorities should at an early stage be involved in establishing and reviewing emergency arrangements which would apply to any accidental release of radioactivity.

#### Accidents and Compensation

94. A main concern both of those who oppose nuclear power in New Zealand, and of those scientists and technologists who have knowledge and experience of operating stations, is that of an asserted inherent danger in the technology that could conceivably lead to a structural or operating accident. This is discussed in chapter 12.

95. Notwithstanding the excellent safety record of conventional power reactors, which surpasses that of most other large industries, there is a continuing association in the public mind with past incidents which, on examination, mainly prove to have involved nuclear weapons and military establishments, not commercial electric power stations. There is no evidence that nuclear power reactors have hitherto caused injuries to the general public, though some workers have been killed and injured. Generally speaking the safety record of nuclear power generating plants is excellent, but this is not accepted as ensuring safety. The IAEA has reported that in over 1400 reactor years of commercial power operation no accident leading to a radiation-related disability has occurred-a kind of record that is unparalleled in any other modern large-scale industry. Chapter 12 deals with the kinds of accident that might occur in a reactor installation. The foreseeable frequency of such accidents has been included in our considerations of safety analysis procedures illustrated by the Rasmussen report on reactor safety. Overseas experience has shown that the risks to employees in a reactor programme through accident are well below those in the general manufacturing industry.

96. In New Zealand, the possibility of a core melt (potentially the most dangerous accident) would have to be assessed in a context of the contributing effects of earthquakes. A serious reactor accident in this country might cause large loss of life, depending on its location, and might contaminate much land through radioactive discharges, particularly if caesium-137 was released. In some circumstances these consequences could be most grave—how grave would depend on a number of factors. One can imagine other catastrophes in New Zealand which would also have consequences unparalleled in its history.

97. Probability studies, such as the Rasmussen report, must necessarily be accepted with qualification. The confidence in reactor safety shown by both the Flowers and the Ford Foundation - MITRE reports is based on very high standards of technical expertise in design, operation, and maintenance in the industry as a whole. In the view of some who met the Royal Commission, New Zealand at present lacks skilled people, not only in the nuclear field, but also in quality assurance techniques in "basic" engineering. However, we believe that as long as adequately trained engineers and scientists are available in New Zealand, the safety of nuclear reactors should not be a major stumbling block to a nuclear power programme.'

98. If New Zealand adopts a nuclear power programme, there will be need to devise a system of compensation for the public in the event of personal injury or property damage resulting from accidents within, or emissions from, nuclear installations. There are many available examples in what has been adopted in other countries, and international organisations have prepared model schemes. We discuss their suitability in the light of New Zealand law. We also confirm the need for further legislation to clearly define liability, and to ensure that funds are available to meet claims for compensation (see chapter 12).

#### Licensing and Control

99. All countries using or planning to use nuclear power generation have recognised its potential public and environmental dangers as both a world problem requiring international surveillance and control, and as a domestic matter requiring local licensing and regulatory procedures. There are several international organisations which impose obligations on their member States. The best known is the IAEA, of which New Zealand is a member. New Zealand has also signed the Treaty on the Non-Proliferation of Nuclear Weapons (NPT), thereby agreeing not to divert nuclear energy from peaceful uses to weapons or explosive devices. The NPT obliges us to conclude agreements with the IAEA to apply safeguards on all peaceful nuclear activities in this country, or in territories under our control. New Zealand is also a party to the 1963 Treaty Banning Nuclear Weapon Tests in the Atmosphere in Outer Space or Under Water, to the 1972 Convention on Prevention of Marine Pollution by the Dumping of Wastes or Other Material (known as the "London Convention"), and to the 1959 Antarctic Treaty designed to prevent, among other things, the disposal of radioactive waste in the Antarctic.

100. Membership of the IAEA and also of the IEA entitles New Zealand to access to, a large reservoir of experience and expertise accumulated over many years, especially in such fields as domestic licensing and regulatory procedures.

101. The adoption of nuclear power would demand a system of licensing and regulatory control to ensure high standards of safety in plant construction and operation and yet suit New Zealand. The United States, Canada, Britain, and West Germany, all of which have nuclear programmes of some years standing, have chosen different regulatory patterns. The United States prefers to impose detailed criteria which are spelled out at great length in regulations; others like Britain give broad guidelines and prefer that the licensing authority demands high standards of safety, with those seeking licences for stations having to convince the authority that the standards have been met. Chapter 13 discusses the merits and weaknesses of the different models for New Zealand, and notes that the source from which the nuclear plant is bought might have an important influence on the regulatory model chosen. We are in no doubt that the licensing authority and the regulatory inspectorate must be completely independent in form and personnel from the departments or organisations promoting, or intending to run, nuclear plants. We say how we think that can be best achieved in a New Zealand setting, and we discuss detailed proposals submitted by a sub-committee of the New Zealand Atomic Energy Committee for a licensing and regulatory structure and procedures.

### The Cost of Nuclear Power

102. The economic implications or consequences of a nuclear power programme are of obvious importance. Chapter 14 considers, from a New Zealand point of view, the cost of producing electricity from nuclear compared with the more conventional fossil-fuel sources. Chapters 7 and 15 briefly analyse the costs of hydro and geothermal generation. For a proper comparison, both capital and running costs must be involved. The comparison is best made between the unit costs of electricity produced (that is, the cost per kWh or "unit").

103. Submissions brought up a diversity of estimates of the capital cost of a nuclear power station in New Zealand. In many cases the assumptions made in arriving at these estimates differed to the extent of making comparisons difficult, if not impossible. The problem is not peculiar to New Zealand. Almost everywhere we went overseas we found that nuclear capital costs were in a most fluid and indefinite state, making it quite impossible for us to express any confident opinion about local capital costs, especially for a station with a commissioning date as far away as 1990–91, the originally suggested date. But in spite of that, the different analyses, especially those of the NZED, have enabled us to make useful comparisons of unit costs of nuclear with other forms of generation.

104. Striking divergences in recent years between estimated and actual costs of nuclear plants in many countries led the IAEA to convene a meeting of experts in 1976 to try to devise more accurate methods of estimating costs, especially in developing countries. The meeting produced the Woite report which was used by the NZED as the basis for its own calculations. It took the figure given by Woite for a pressurised water reactor built to United States safety and environmental standards, and adapted the cost to make allowances for New Zealand conditions. It included an enlarged seismic allowance, training of staff, and provision for a regulatory authority. General monetary inflation or other causes of escalation were not allowed for, but interest on capital during construction of the plant was. This cost, defined as the "capital cost", is expressed in constant 1976 dollars, and is not the ultimate actual cost in paid dollars. The approach followed by the NZED is widely adopted: it is known as the "constant dollar" approach, as distinct from the "current dollar" approach in which monetary inflation as well as escalation must be assumed.

105. The NZED's estimate is \$1,345 million for a station of two 600 MW generating units. This was strenuously criticised as being much too low by some of those taking part in our inquiry, notably Professor R. H. Court on behalf of the Environmental Defence Society Inc., and also Ecology Action (Otago) Inc. The NZED estimate and these criticisms are discussed in chapter 14. The NZED submissions also estimated the initial costs of coal- and oil-fired stations of similar capacity at \$384 million and \$492 million respectively. However, the cost of nuclear fuel is very much less than the fuel needed for fossil-fuelled stations.

106. The Treasury regards such estimates as only indicating the magnitude of the capital cost because of the distance in time that now seems likely before a nuclear station is commissioned. Indeed, the Treasury thought that, because a decision in favour of nuclear power is not likely to be needed for the next 20 years, a detailed cost estimate was of little value, especially in an environment as dynamic as the energy sector

where nuclear technology, costs, and methods can change so often. Nevertheless, we accept that the methodology used by the NZED in arriving at the figure of \$1,345 million is on the whole satisfactory for allowing comparisons of relative unit costs, and for considering the general economics of the options available, though the figures may be understated, or even overstated, in some particulars.

107. The capital costs of generating electricity with different fuels, translated (along with other costs) into unit costs, give economic comparisons helpful for future policy. The following figures supplied by the NZED (in 1976 dollars) give the unit costs in cents per kWh for various methods of generation.

Nuclear	N.Z. Coal	Oil	Hydro	Geothermal
2.9	1.9	3.1	2.5	1.6

We agree with the NZED that for New Zealand the proper conclusion on the present evidence (and in general economic terms) is that geothermal electricity is cheapest to produce per unit, followed by indigenous coal, and hydro. The most expensive, apart from oil, appears to be nuclear. In some other countries coal-fired stations do not have the same cost advantages (see chapter 14).

108. But it is not only unit production costs which must be considered in selecting the most suitable form of generation on economic grounds. As the Treasury was at pains to point out, the amount of foreign exchange expenditure in the total cost (capital plus fuel) can prove a most important consideration for New Zealand's economic future. An analysis by the NZED engineers, Wong and Hewlett, presented to the third New Zealand Energy Conference in May 1977, showed that over the expected lifetime of stations of like capacity, oil generation demands most foreign exchange, followed by imported coal, nuclear, and then indigenous coal. Neither hydro nor geothermal generation was included in their analysis.

## **Overall Future Implications**

109. Notwithstanding our belief that no early commitment to a nuclear power programme is justified in New Zealand, or even a "decision in principle" desirable, it does seem to us that to assess the overall impact which nuclear power could have here, it is necessary to look at a long-term development, not just the introduction of a single reactor in the relatively near future. To do this we must estimate movements in a number of sectors beyond the turn of the century. This involves inference or speculation, for we had little or no evidence relating to such possible movement. The method has obvious dangers, but we consider it worthwhile to round off our assignment. Chapter 15 sets out our attempt.

110. It is inevitable that in this process we either directly or indirectly move into areas of overall energy policy which, as we have already said, may be considered outside our intended field. However, we stress that much of the discussion is little more than speculative, and that the purpose of the chapter is primarily to reach some kind of measure of the overall economic consequences of introducing a sustained nuclear power programme in the next century.

111. It is convenient for this purpose to take the year 2020 as the end of the period of our consideration. After visualising possible growth of electricity consumption within the OECD countries as a whole, and its relevance in New Zealand, likely future population and GDP movements, and other indicia, we think it reasonable to take a figure of around 130 000 GWh as New Zealand's electricity consumption in 2020. There are, of course, many factors that could invalidate this estimate, especially changes in population growth rates and immigration rates, but *any* estimate is similarly vulnerable. Accepting, however, that 130 000 GWh is a reasonably sound estimate, the issue we must next consider is how it is to be satisfied.

112. We have already said in chapter 7 that, assuming no major environmental objections, by 2001 New Zealand could supply 70 000 GWh per annum using its own indigenous resources. We take the then anticipated demand at 60 000 GWh per annum. This, in our estimation, would leave about 30 000 GWh per annum which could possibly be generated from known indigenous resources after the year 2001. If the necessary development is done, this should meet New Zealand's needs till about the year 2010–2011, and we believe that it should be aimed at before introducing a nuclear or other station dependent on imported fuel and a complex advanced technology. But between the years 2010 and 2020, the chances of New Zealand needing nuclear power to meet its base load are real indeed.

113. Assuming that the nuclear programme we have mentioned is really needed, what are the capital, manpower, reactor type, fuel, and training requirements? We consider these too in chapter 15, and reach the conclusion that a significant nuclear power programme during the early part of the next century should be economically possible. As we have said, commercial operation of the first unit may not be needed until 2011, but to gain necessary early experience, 2005–2007 may be a more desirable target. The successful development of certain alternative electrical sources, such as wind-powered turbines, could greatly affect the size of the programme but would be unlikely to delay the introduction of the first unit. On the other hand, changes in the assumed economic climate, which we took in chapter 8 as growth in GDP of about 3.5 percent a year, could either significantly retard or advance the date at which such a unit may be first needed. The 3.5 percent is considerably less than that projected for most OECD countries up to 1985.

114. The relatively long breathing space now expected before it is necessary to make a decision on nuclear power will depend on the almost complete implementation of the MWD accelerated geothermal and hydro programme. The discovery of other large resources of natural gas and oil is unlikely to have any significant effect on our conclusions, since these would almost certainly be allocated to industrial process heat, and to transport.

115. For the commissioning of the first unit in 2011, a firm decision to proceed would be needed by 1996; for a unit in 2005–2007, this would become 1991. In general, it appears that New Zealand has about 20 years or more before needing to place the first order. From the discussion in chapter 15 and earlier chapters, it will be seen that there is at present, however, no guarantee that reactors of a suitable type will exist if and when they are needed. Thus over the next 20 years, possible alternatives must be thoroughly investigated. Similarly, there is no guarantee that suitable economic alternatives can be found within the time that may be available. Thus, New Zealand must maintain an interest in the nuclear field and continue to survey it closely. Furthermore, there appears to be a

need for further preliminary site investigations, especially in connection with seismic risk and possible high-level waste disposal areas. These should not be postponed till a firm decision to proceed is taken, since this itself may depend on answers which can only come from such investigations.

116. Though it appears that New Zealand has, say, 15 to 20 years before it needs to make any firm decision, in view of all the uncertainties and the speculative nature of much of our discussion, there should be no complacency. There must be yearly reviews of the situation. Any longterm plan will almost certainly be a victim of change, and what we believe to be true and possible now may not be so even in the immediate future. For example, there could be an upsurge or down-turn in electricity demand, elements of the MWD proposal could prove to be impracticable, and international matters relating to oil, proliferation, waste management, the availability of nuclear fuel, etc., could all lead to a complete reassessment. Thus, to conclude, we agree with the DSIR submission that there should be a major review if not in 1982 (their date), then at least by 1985, to update New Zealand's knowledge and experience of the whole situation in all its aspects.

## SUMMATION

117. Though our report, and even this overview, takes in a mass of detail, and discusses many aspects and consequences of energy and a nuclear power programme, the reader will be aware that our basic conclusions are few. They can be quite briefly stated:

(1) There is no satisfactory case for New Zealand to immediately commit itself to a nuclear power programme. On present evidence it appears to have sufficient indigenous resources to enable it to meet its reasonably projected needs for electricity into the next century.

(2) New Zealand should aim to rely on its own resources for electricity as long as it is economically and environmentally sensible to do so, rather than introduce such a sophisticated and changing technology as nuclear power.

(3) The development and use of indigenous resources to postpone a decision on nuclear power will call for resolution, for substantial allocations of money and manpower, and for the acceptance of some environmental impacts.

(4) However, the chances of New Zealand needing nuclear power for electricity generation early in the next century are real indeed, and a significant nuclear programme should then be economically possible, if a similar relationship to that which in the past has existed between economic and electricity growths is maintained.

(5) The future ability to meet electricity needs is subject to many uncertainties, mainly those of population and economic growths, those of the possibilities of indigenous resources proving smaller or more difficult to develop than expected, and those of the new forms of generation, alternative to nuclear, failing to prove economic.

(6) Nuclear power generation for New Zealand also has its uncertainties and difficulties, especially those of obtaining reactors of a suitable type, reasonably certain fuel supplies, and disposing of the waste products of a fission technology. (7) New Zealand should not embark on a nuclear power programme until suitable arrangements for the disposal of all high-level radioactive wastes from any proposed nuclear stations have been convincingly demonstrated.

(8) Apart from the disposal of radioactive wastes and the ascertainment of sites suitably located and of acceptable levels of seismicity, there is no one aspect of the consequences of a nuclear power programme which, taken by itself, would lead us to conclude at this time that nuclear power as a form of electricity generation, if needed, should be rejected.

(9) Although some groups within New Zealand believe strongly in the advantages of a low energy "conserver" society (both for its own sake and as a means to avoid introducing nuclear power), we are unconvinced that significant energy savings would thereby result without more changes in life-style than are likely to be acceptable to most New Zealanders.

(10) For the reasons outlined above, New Zealand should continue to keep in touch with developments overseas and extend its experience and understanding of nuclear technology. Within New Zealand, in particular, preliminary site investigations should be made, related especially to seismic risk and the ascertaining of areas for high-level waste disposal. There should be an active public education policy to place nuclear energy in the context of the whole energy situation rather than consider it as an isolated technology.

(11) Moreover, because change will almost certainly call for alterations to any long-term plan of electricity production, we believe that another major review should be made by at least 1985.

# PART II

## Chapter 3. THE ENERGY PROBLEM

### INTRODUCTION

1. In this chapter, we look briefly at the total energy situation first world-wide, then for New Zealand in particular.

2. Energy is not just one among many of mankind's resources. It is essential if other resources are to be used. The amount, availability, and form of energy strongly influence the nature of a society. The different forms of energy, and even mass, can all be expressed in the same units; the concept of energy can thus become a unifying principle. This does not mean, however, that it is necessarily feasible to substitute one particular form of energy for another. Energy is valuable to mankind not for itself but for what it can do, and all forms of energy are not equally available. Many submissions (one at considerable length (1) ) emphasised the desirability of suiting particular forms of energy to their most appropriate end uses.

3. Electricity is a versatile form of energy, able to do many different sorts of work, and hence may be referred to as high quality energy. Other forms of energy, such as the heat in hot water, are not as versatile, but may be well suited to specific purposes. We were strongly urged that "low grade heat", such as space heating and hot water heating, should not be obtained mainly from electricity (2). We shall discuss these issues in more detail later in this report.

#### Units and Definitions

4. In scientific usage, energy is that which has the capacity to perform work. Many different terms are used to quantify energy: e.g., joule, kilowatt hour, unit. We list some and their conversion factors in the glossary. Power is the term used to describe the rate at which energy is produced. The relationship between energy and power is more fully discussed in the report of the FFGNP (4).

5. To describe energy production and consumption, the MER defines the following categories (5): *Primary energy* is energy as it is first obtained from natural resources. In general terms coal is accounted for as it is mined, oil products as they are imported in various degrees of refinement, and natural gas as it is taken from the wells. Primary electricity in the MER definition is electricity generated from hydro and geothermal sources, ignoring the generation efficiencies.

6. Consumer energy is energy in the form in which it is distributed to the consumer. In this context "electricity" includes the electricity which is generated from thermal stations burning coal, oil, or natural gas; and "gas" includes the small quantity of gas manufactured from coal, naphtha, and natural gasoline. This accounting includes transmission losses, but does not include consumption or losses at the point of production or at final conversion to consumer forms.

7. The Energy Research Group (ERG) of the NZERDC further defines *effective energy* as the amount of energy delivered to the first point of use, taking into account the efficiency of the final machine or appliance: for example, heat delivered into a room by a space heater (6).

8. *Heat* is a form of energy and is measured in the same units as energy. Where it is desirable to distinguish between electrical energy and heat, the symbolism used in this report is MWe representing a megawatt of power as electricity, and MWt for a megawatt of power as heat (4).

## WORLD ENERGY CONSUMPTION AND RESOURCES

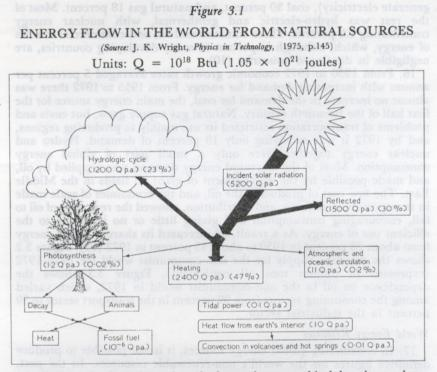
9. Apart from that emanating from the earth's core and a small amount from the tides, the energy which powers the earth's natural and manmade processes comes from the sun. The sun's energy which reaches the outer levels of the earth's atmosphere is termed the "solar flux" or "solar constant" (about 1.4 kW per square metre).

10. By far the greatest part of the solar flux consists of visible light and short wave (ultraviolet) radiation. About 30 percent is reflected back into space mainly by clouds and the earth's surface, the amount varying with the nature of the surface, being greatest from snow and ice. The reflected solar flux plays no part in heating the earth or its atmosphere.

11. About 17 percent of the solar flux is absorbed by atmospheric gases, water vapour, and cloud droplets, and thus heats the atmosphere. Ozone in the upper atmosphere absorbs most of the harmful ultraviolet radiation. A greater part of the solar flux, about 47 percent, is absorbed by the earth's surface, raises its temperature, and returns to the atmosphere, so much so that most atmospheric heat is received indirectly from the earth's surface. If the atmosphere did not retain this heat, the average temperature of the earth would fall by some 40°C making most life impossible.

12. Of the 47 percent absorbed by the earth's surface, some is radiated back in the form of invisible infrared (long wave) radiation much of which is absorbed by water vapour, carbon dioxide, clouds, and dust in the atmosphere. The concentration of these substances may therefore have a significant effect on the inward and outward balance of energy flow and hence on the temperature of the earth. The energy used in evaporating water is returned to the atmosphere in the form of latent heat in the water vapour, to be released when the water vapour condenses to cloud droplets, or forms rain or snow.

13. On average 23 percent of the solar flux reaching the earth goes into the hydrological cycle of evaporation and precipitation; 0.2 percent goes into the interconnected system of winds, waves, and currents; and about 0.02 percent is used by living organisms and obtained from the energy used by the green plants in photo-synthesis. By means of photo-synthesis green plants chemically store some of the sun's energy which then becomes available, though in constantly decreasing amounts, to all other organisms through complicated food chains. Photo-synthesis also provides the stored energy which can be released by burning or fermenting plant material. When the organic material is returned to mineral constituents again, by whatever means of decomposition, the solar energy originally captured by photo-synthesis is all dissipated as waste heat. During the history of the earth some organic matter has been preserved within the sedimentary rocks of the earth's crust. This has become our fossil fuel. Figure 3.1 shows diagrammatically the energy flow from natural sources in the earth-atmosphere system.



14. Society has developed and changed as mankind has learned to harness the energy sources of the earth. But recently there has grown a realisation of the finite nature of many of the world's resources, especially of its present energy sources. The Ecologist in 1972 said: "The combination of human numbers and per capita consumption has a considerable impact on the environment, in terms of both the resources we take from it and the pollutants we impose on it. . . . It should go without saying that the world cannot accommodate this continued increase in ecological demand. [Ecological demand is defined as a summation of all man's demands on the environment, such as the extraction of resources and the return of wastes.] Indefinite growth of whatever type cannot be sustained by finite resources. This is the nub of the environmental predicament. It is still less possible to maintain indefinite exponential growth—and unfortunately the growth of ecological demand is proceeding exponentially (i.e., it is increasing geometrically, by compound interest)." (7).

#### World Energy Consumption

15. In 1975 the world consumption of primary energy was about 75 000 TWh (that is  $2.7 \times 10^{20}$ J or 0.26Q). Of this OECD nations used some 43 000 TWh or 58 percent; eastern Europe, the USSR, and China 22 000 TWh or 29 percent; and the rest of the world 9700 TWh or 13 percent (8). However, data on energy consumption in developing countries is generally incomplete and a significant share of their total energy comes from non-commercial sources such as firewood, cow dung, and vegetable waste (9). These fuels cause their own problems of depletion. In 1975 oil supplied 45 percent of the world's primary energy (including that used to

generate electricity), coal 30 percent, and natural gas 18 percent. Most of the rest was hydro-electric and geothermal, with nuclear energy contributing 1.3 percent. These statistics exclude non-commercial sources of energy, which, although important in many developing countries, are negligible in developed countries (10).

16. From 1950 to 1972 economic growth rates averaged 5 percent per annum with increasing demand for energy. From 1955 to 1972 there was almost no increase in the demand for coal, the main energy source for the first half of the twentieth century. Natural gas supply grew, but costs and problems of transportation restricted its use mainly to producing regions, and by 1972 it was satisfying only 18 percent of demand. Hydro and nuclear energy together were only a small part of global energy consumption. Most of the increased energy demand was supplied by oil, and made possible by the development of giant oil fields in the Middle East. The low cost of producing the oil, and the economies of scale made in transportation, refining, and distribution, allowed the real price of oil to fall, encouraging consumption and giving little or no incentive to the efficient use of energy. As a result, oil increased its share of world energy from about 28 percent in 1950 to about 45 percent in 1973 (11). Figure 3.2 shows the resource supply for the non-communist world for 1955-1972 (expressed in million tons oil equivalent). Figure 3.3 shows the dependence on oil in the non-communist world in 1972, which varied among the consuming sectors from 99 percent in the transport sector to 39 percent in the industrial sector.

#### World Energy Resources

17. In considering global energy sources, it is not possible to produce definitive figures for the world's non-renewable resources. In the past, exploration and technological change have continually increased the estimates of what will be available. A recent Australian report gave the following data on world consumption and supplies of the principal forms of energy.

#### Table 3.1

## ESTIMATED WORLD CONSUMPTION, RECOVERABLE RESERVES AND RESOURCES OF COAL, OIL, AND NATURAL GAS: 1975

(Source: First Report Ranger Uranium Environmental Inquiry, Canberra, 1976.)

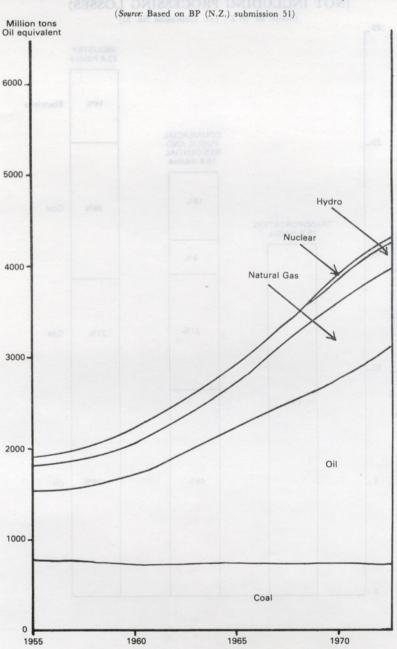
	Consump-	Reserves		if we have a standard in
	tion in 1975 (energy units: 10 <sup>18</sup> joules)	(energy units: 10 <sup>18</sup> joules)	(physical units)	Ultimately recoverable resources (physical units)
Coal (black and				
brown)	73	15 080	$665 \times 10^9$ tonnes	$5400-7300\times10^9$ tonnes
Oil	112	4 360	$110 \times 10^9 \text{ m}^3$	$210-300 \times 10^9 \text{ m}^3$
Natural gas	45	2 500	$65 \times 10^{12} \text{ m}^3$	$80-170 \times 10^{12} \text{ m}^3$
Oil shale		na nino	$-80 \times 10^9 \text{ m}^3$	$180-255 \times 10^9 \text{ m}^3$
Bitumen rocks		Cur	$56 \times 10^9 \text{ m}^3$	$160-400 \times 10^9 \text{ m}^3$
Uranium (ther-				
mal reac-			ono concernation datase	The second se
tors)	3	a1 130		$3\ 800-5\ 000\ \times\ 10^3\ tonnes$
Thorium		00 00	$320 \times 10^3$ tonnes	$2\ 000-2\ 800\ \times\ 10^3$ tonnes

Sources: 1975 consumption: Information provided to the Commission by R. Krymm, Head of the Section for Economic Studies, Division of Nuclear Power and Reactors, IAEA. Reserves and Resources: U.S. ERDA: Creating energy choices for the future, 1976.

"Using a conversion factor which does not allow for recycling fuel, 1 tonne of uranium is equivalent to 1.30 short tons of U3O8.

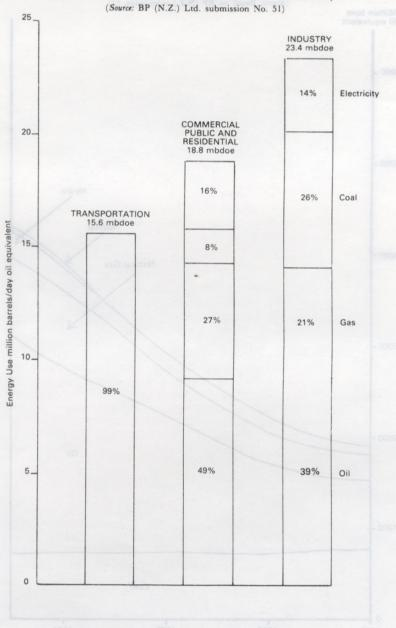
## Figure 3.2

## HISTORICAL VIEW OF RESOURCE SUPPLY MEETING DEMANDS FOR THE NON-COMMUNIST WORLD (1955–1972)



## Figure 3.3

## HISTORICAL RESOURCE UTILISATION BY DEMAND SECTOR FOR THE NON-COMMUNIST WORLD, 1972 (NOT INCLUDING PROCESSING LOSSES)

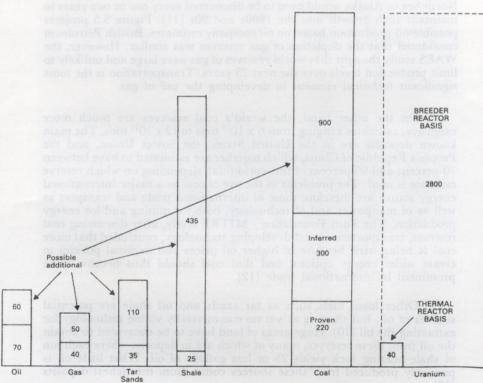


18. In the table the term "reserves", applied to coal, oil, natural gas, and uranium, refers to quantities known to be present following geological exploration, which can be economically recovered with present technology. For oil shale, bitumen rocks, and thorium, which are not yet used to provide energy, the "reserves" figures are derived from assessments of the eventual economic capabilities of the technologies now being developed. Estimates of "ultimately recoverable resources", which are many times higher than the reserves estimates, include quantities of fuels not yet established, but expected to be present in existing proven areas, and speculations about other potential discoveries. Thus, not only is the existence of some of these resources uncertain, but considerable advances in technology may be required before they can be developed and used in environmentally acceptable ways. Figure 3.4 represents global energy resources diagrammatically.

## Figure 3.4

## NON-COMMUNIST WORLD ENERGY RESOURCES

Billion  $(10^9)$  tons oil equivalent (Source: BP(N.Z.) Ltd., submission 51)



Scale: Proportional

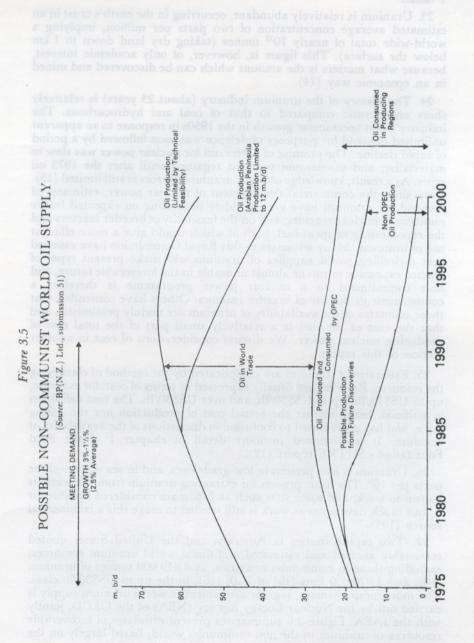
## Fossil Fuels

19. Oil and gas are both non-renewable sources of energy whose reserves are limited. Although there are continuing uncertainties about the size of global oil resources, two recent American studies of energy prospects have concluded that oil will pose the first major supply problem. The first conclusion of the Workshop on Alternative Energy Strategies (WAES), an international project sponsored by the Massachusetts Institute of Technology, was that the supply of oil will fail to meet increasing demand before the year 2000, most probably between 1985 and 1995, even if energy prices rise 50 percent above present levels in real terms. Additional constraints on oil production will hasten this shortage, thereby reducing the time available for action on alternatives (9). The Ford Foundation - MITRE study concluded that, on present knowledge, oil and gas are unlikely to be available in sufficient quantities to meet growing demands for energy. Natural oil and gas will have a short life historically, spanning merely the mid-nineteenth to the early twenty-first century (12).

20. It was pointed out to us that sometime in the future the production of oil must peak and then begin to decline, and that the point at which the decline will occur depends on the interaction between supply and demand. As the remaining undiscovered reserves diminish, the difficulty in finding them will increase, along with the cost of developing them. At the historical growth rates of oil demand, a new oil province such as the North Sea or Alaska would need to be discovered every one or two years to maintain such growth into the 1980s and 90s (11). Figure 3.5 projects possible oil production based on oil company estimates. British Petroleum considered that the depletion of gas reserves was similar. However, the WAES study thought that world reserves of gas were large and unlikely to limit production levels over the next 25 years. Transportation is the most significant technical element in developing the use of gas.

21. On the other hand, the world's coal reserves are much more extensive, estimates ranging from  $6 \times 10^{12}$  tons to  $12 \times 10^{12}$  tons. The main known deposits are in the United States, the Soviet Union, and the People's Republic of China, which together are estimated to have between 70 percent and 90 percent of the world total, depending on which reserve estimate is used. The problems in the use of coal as a major international energy source are therefore those of international trade and transport as well as of manpower and of technology, both for mining and for energy production. The Ford Foundation - MITRE study, after discussing coal reserves, transportation, and developing technology, concluded that more coal is being used because of higher oil prices and national policies to create wider energy options; and that coal should thus become more prominent in international trade (12).

22. Other fossil fuels such as tar sands and oil shale are potential sources of oil, but there is as yet no commercially viable technology for extracting the oil (10). Huge areas of land have to be excavated to obtain the oil from these reserves, many of which are in deposits where each ton of shale-bearing rock yields 25 or less gallons of oil. What little oil is presently produced from these sources comes from the richest deposits (13).



EEA/IAEA 1977, survey (13). 28. It is also necessary to estimate the levels of production which the tranism resources could support. 1977 production expectly is estimul to some 33 500 tounes of urahium a year, largely distributed betwe

#### Uranium

23. Uranium is relatively abundant, occurring in the earth's crust in an estimated average concentration of two parts per million, implying a world-wide total of nearly  $10^{12}$  tonnes (taking dry land down to 1 km below the surface). This figure is, however, of only academic interest, because what matters is the amount which can be discovered and mined in an economic way (14).

24. The history of the uranium industry (about 25 years) is relatively short and erratic compared to that of coal and hydrocarbons. The industry's first spectacular growth in the 1950s in response to an apparent unlimited demand for purposes of defence was soon followed by a period of rapid decline. The promise of a demand for nuclear power was slow to materialise, and momentum was not regained until after the 1973 oil crisis. As a result, knowledge of world uranium sources is still limited (15). Even since the commercial development of nuclear power, estimates of demand for uranium have varied widely depending on expected future numbers of nuclear reactors; and on the feasibility of breeder reactors and the reprocessing of spent fuel, both of which would give a more efficient use of uranium. Many witnesses to this Royal Commission have asserted that dwindling world supplies of uranium will make present types of reactor expensive to run or almost unusable in the foreseeable future, and that commitment to a nuclear power programme is therefore a commitment to the use of breeder reactors. Others have contended that these estimates of the availability of uranium are unduly pessimistic, and that the cost of the fuel is a relatively small part of the total cost of producing nuclear power. We discuss considerations of cost in another section of this report.

25. Estimates of uranium are complicated by the method of classifying the resource. Reserves are usually expressed in terms of cost: for example, up to US\$15/lb, up to US\$30/lb, and over US\$30/lb. The cost definition is artificial, being neither the actual cost of production nor the selling price, and has contributed to confusion in discussions of the availability of uranium. It is discussed in more detail in chapter 1 of the Ford Foundation - MITRE report (12).

26. Uranium is also present in low-grade ores, and in sea water—three parts per 10<sup>9</sup>. The basic process for extracting uranium from sea water is known to work, and some sites such as Japan are considered suitable for it, but much development work is still needed to make this a commercial source (103).

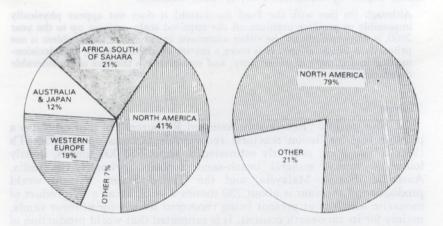
27. Two recent studies in Australia and the United States quoted reasonably assured and estimated additional world uranium resources, excluding those in communist countries, as 3 849 000 tonnes of uranium (10), and 4 870 000 tons [*sic*] of  $U_30_8$  (16), in the up to US\$30/lb class. The most comprehensive, regular assessment of world uranium supply is carried out by the Nuclear Energy Agency (NEA) of the OECD, jointly with the IAEA. Figure 3.6 summarises present estimates of recoverable resources of uranium in the non-communist world, based largely on the NEA/IAEA 1977 survey (15).

28. It is also necessary to estimate the levels of production which these uranium resources could support. 1977 production capacity is estimated at some 33 500 tonnes of uranium a year, largely distributed between North America and Africa south of the Sahara. World capacity could rise

## Figure 3.6

## ESTIMATED WORLD RESOURCES OF URANIUM RECOVERABLE AT COSTS UP TO \$130/KG U (AS OF JANUARY 1977)

(Source: World Energy Conference (15))



REASONABLY ASSURED RESOURCES			ESTIMATED ADDITIONAL RESOURCES	
	(tonnes uranium)	World Region	(tonnes uranium)	
	825 000	1. North America	1 709 000	
	388 800	2. Western Europe	90 100	
	244 700	3. Australia, New Zealand and Japan	42 000	
	57 000	7. Latin America	94 400	
	32 100	8. Middle East and North Africa	69 600	
	427 800	9. Africa, South of Sahara	134 500	
	2 400	10. East Asia	mailton violando	
	29 200	11. South Asia	23 300	

2 162 900

to some 53 600 tonnes of uranium a year by about 1980. Known resources are believed capable of supporting a maximum level of production by 1990 of about 100 000 tonnes a year, but new sources would need to be identified if this figure is to be exceeded (12). The Ford Foundation - MITRE study concluded:

Our review convinces us that current official estimates of uranium reserves and resources substantially underestimate the amounts of uranium that will be available at competitive costs. We believe that there will be enough uranium at costs of \$40 (US 1976 dollars) per pound to fuel light-water reactors through this century and, at costs of \$40 to \$70 per pound, well into the next century (12).

Other expert opinion, however, is more cautious:

Although (in line with the Ford conclusion) it does not appear physically impossible to produce uranium on the required scale, at least up to the year 2000, it will certainly not be either automatic or easy. . . . The problem is not primarily a financial one. It is more a matter of physical effort, and decision-making in a climate of uncertainty, and sometimes in the face of considerable discouragement (14).

#### Thorium

29. The world's "Reasonably Assessed Resources" of thorium (also a possible fuel for fission reactors) recoverable at costs up to 75/kgTh ( $30/lb ThO_2$ ) are presently estimated at some 630 000 tonnes, mostly found in heavy, mineral beach-sand deposits, primarily in India, Australia, Brazil, Malaysia, and the United States. Present world production of thorium is about 730 tonnes a year, all as a by-product of monazite which is at present being recovered from some of these sands, mainly for its rare-earth content. It is estimated that world production of thorium could be considerably expanded should it be required for use in nuclear reactors, and it seems unlikely that thorium demand would outstrip available supply from known sources by the year 2020 (15).

## Renewable Energy Resources

30. The increasing recognition that fossil fuel supplies must have their limits and will grow more costly, as well as the concern about the environmental consequences of their intensive use, have led to interest in other sources of energy, often referred to as "renewable" or "alternative". These would involve either harnessing the earth's heat (for example, geothermal steam, hot dry rocks) or making more use of the sun's radiation directly or through the energy systems of the biosphere. At present such commercial energy production is restricted to hydroelectricity, geothermal bores for hot water and electricity generation, and solar water-heating. Other proposals take many forms, ranging from direct use of the sun's radiation to the use of the solar energy stored in the ocean, waves, wind, and vegetation. There is considerable optimism among environmentalists that these energy sources would be viable alternatives to nuclear power if they were to receive greatly increased research and development funds. The technical problems of tapping these sources of energy commercially remain formidable, though many reports see them as the necessary and desirable energy sources of the future.

31. In North America and Europe we frequently discussed the development of renewable energy sources. In the United States, in addition to solar energy having substantial use for low-grade heat, there

are prototype experiments on using it for electricity. British experiments with wave power have reached one-tenth of the planned industrial scale. It is at the "development" stage of full-scale engineering (as distinct from the research stage) that these technologies will need large sums of money, and will make their environmental effects more obvious.

32. We were impressed by the considerable effort now being made overseas in energy conservation, especially in building standards and community planning. But the effects on energy consumption cannot yet be quantified.

## NEW ZEALAND ENERGY CONSUMPTION AND RESOURCES

33. Before the Industrial Revolution, wood was the major world source of energy. When European settlers first came to New Zealand much of the land was forested. Timber, though used as fuel and a building material, was more often regarded as an obstacle to farming. Coal, mined in New Zealand from the mid-nineteenth century, was the country's main source of energy for a hundred years (5), as a domestic fuel, in shipping and railways, as a steam-raiser for industry, and as a feedstock for the coal-gas industry. Over the past 50 years, coal's proportionate contribution has declined compared with other forms of primary energy, despite periods of heavy demand. Electricity replaced it as the main domestic fuel, oil as the industrial fuel. Electricity from hydro and geothermal resources has saved much fossil fuel, but has given rise to some environmental changes. Trends in the consumption of primary energy since 1924 are set out in table 3.2.

34. In 1975 some 10 percent of all primary energy was converted into other forms, mainly electricity, while smaller amounts were lost in processing or supplied to international transport. Table 3.3 illustrates the trends in consumer energy since 1924.

# Table 3.2

# PRIMARY ENERGY CONSUMPTION (in thousands of terajoules<sup>1</sup>)

(Source: Ministry of Energy Resources, Submission 13)

Calendar Year	Coal	Oil	Natural Gas	Primary Electricity	Total <sup>2</sup>	Imported Oil as % of Total
1924	75	10	Table .3.4	0.5	86	11
1934	56	19		3	78	24
1944	72	30	CALCO NO	7	109	28
1954	66	59	perajoules)	14	139	42
1964	66	103		34	203	51
1973	60	208	13	55	335	60
1974	61	201	14	55	331	58
1975	56	195	15	64	331	57

NOTES:

<sup>1</sup> The terajoule (TJ or joule  $10^{12}$ ) makes comparisons among different forms of energy <sup>2</sup> Because of rounding totals may differ slightly from sum of individual figures.

# Table 3.3

# CONSUMER ENERGY (in thousands of terajoules)

(Source: Ministry of Energy Resources, Submission 13)

Calendar Year		Coal	Oil	Gas	Electricity	Total
1924		59	5	2	1	66
1934		49	19	2	3	73
1944		62	30	2	8	101
1954		55	59	2	16	132
1964		48	90	2	30	170
1974	astav	41	150	7	58	256
1975		40	153	11	61	264

35. In 1975 the 264 000 TJ of consumer energy was used in the following proportion: industry 37 percent, transport 37 percent (nearly all oil), households 15 percent, and commerce 11 percent. The energy used in 1975 by the different sectors is shown in petajoules in the following table 3.4.

36. New Zealand's known major fossil fuel resources consist of coal and natural gas, though exploration for others continues. Hydro and geothermal resources have been developed, and could be further developed, if the economic, environmental, and social consequences were found to be acceptable. New Zealand's energy resources will be discussed further in chapter 7.

# Table 3.4

# CONSUMER ENERGY USE BY SECTOR, 1975 (in petajoules)

(Source: Ministry of Energy Resources, Submission 129)

Industry			Solid 25.7	Oil 36.4	Gas 7.8	Electricity 22.8	Total 92.7
Transport (In	ncluding In	nter-					
national)				122.2		0.1	122.3
Domestic			7.7	2.8	1.5	29.2	41.2
Commercial a	and Other		6.2	11.1	1.4	9.2	27.9
Total Consun	ner Energy		39.6	172.5	10.7	61.3	284.1

# ENERGY STRATEGIES

37. Many studies have stressed the limited physical resources of the earth. Computer investigation of various strategies of resource use now allows the consequences of possible courses of action to be examined. Best known are probably those of the Club of Rome, whose project *The Limits of Growth* examined "the five basic factors that determine, and therefore, ultimately limit, growth on this planet—population, agricultural production, natural resources, industrial production, and pollution." Though their assumptions can often be questioned, such studies direct attention to some very real problems of the immediate future, and show the need for thoughtful and co-ordinated planning on an international scale.

38. One approach has been to form the World Energy Conference (formerly the World Power Conference). The Conference was founded in 1924 in Britain and now has over 70 member countries, including some of the less developed. It forms a link between different branches of power and fuel technology, between experts from different countries throughout the world, as well as between engineers, administrators, scientists, and economists.

39. The World Energy Conference aims to promote the development and the peaceful use of energy resources to the greatest benefit of all, both nationally and internationally, by considering the potential resources and all the means of production, transportation, transformation, and utilisation of energy in all their aspects; by considering energy consumption in its overall relationship to the growth of economic activity in the area; by collecting and publishing data on these matters; and by holding conferences of those concerned.

40. The affairs of the World Energy Conference are managed by its International Executive Council, made up of representatives from each member country's national committee. Meetings of the Council are held annually, hosted by national committees in different countries each year. New Zealand was host in 1972.

41. A large-scale technical conference has been held recently every 3 years. For example: 1971 in Bucharest on a theme "Improving the Utilisation of Energy with Special Reference to Complex Uses"; 1974 in Detroit on a theme "The Economic and Environmental Challenges of Future Energy Requirements"; and 1977 in Istanbul on a theme "Availability and National Uses of Energy Resources". These conferences are attended by 3000 to 4000 representatives of energy interests from most countries. Apart from the technical papers, they provide a forum for meeting, and for discussing broad matters of mutual interest. Administration and policy aspects are much stressed.

42. The New Zealand National Committee aims to maintain liaison with other national committees; arrange for the presentation of papers at meetings of the World Energy Conference; promote the attendance of New Zealanders at conference meetings; supply information to members concerning conference activities; and to broadly promote the objects of the World Energy Conference (17). Three New Zealand energy conferences have been held, the most recent being in Wellington in May 1977, with the theme, "The Dynamics of Energy Utilisation".

43. Following the oil crisis of 1973, the IEA was formed in the OECD under the Agreement on an International Energy Programme. At the end of 1976 New Zealand notified its consent to be bound by that agreement which includes an undertaking to hold oil stocks at specified levels and to implement measures to hold down the demand for oil in the event of further oil embargoes. The IEA reviews each year the oil consumption of its members and their use of other sources of energy which may be able to replace oil. Every year about one-third of the members are singled out for an intensive on-the-spot survey, the results of which are discussed by the members of the IEA at a meeting at which the country concerned is represented. New Zealand was investigated in 1977. In March 1977, the IEA reported on energy conservation in the member countries, and this review concluded that New Zealand's conservation of energy was slightly above the average for the IEA group as a whole, but that its energy efficiency in transportation ranked poorly (18, 19).

# New Zealand Energy Research

44. There is considerable research into energy, mainly funded by the Government, but also by the universities, by industrial contributions to research associations, and by private firms. The total estimated Government expenditure on energy research and development for 1977-78 (excluding exploratory drilling) was \$3.7 million (\$2.9 million in 1976-77). This represented about 4.7 percent of the total Government research expenditure of \$78.7 million (excluding funds for medical research).

45. The NZERDC was allocated \$0.5 million a year for research for the first three years from the time it was formed in April 1974. For the 1977-78 year the figure was \$0.47 million but the committee was no longer required to fund State department contracts. It is also interesting to note that the amount spent on investigations into nuclear fission from Government funds—primarily the DSIR provision for technical information for the FFGNP report, and that of this Royal Commission—is much less than 5 percent of the total Government energy research and development expenditure.

46. The NZERDC seeks research projects from interested organisations and individuals. It has developed these priorities for projects: determining current and future energy demand; conservation and the more efficient use of energy; assessment of indigenous energy resources; assessment of human, financial, and organisational resources for increasing energy production and use; economic, technological, and environmental aspects of energy use and production over the next 15 years. All projects must include consideration of environmental and sociological issues, and in addition there are special environmental projects (20). A series of reports has been published of completed NZERDC projects, and these provide valuable information on various aspects of energy production and consumption.

47. The energy scenarios for New Zealand derive from the work of the small ERG, and are published as Report No. 19 of the NZERDC, with a summary being published as Report No. 20. The research arose out of an Energy Scenario Workshop held in March 1975, and discussed critically in September 1976. Although some criticism of the research approach and assumptions was expressed, it was generally felt that the work was worth while and that most of the conclusions would not be altered by further refinement. The scenarios are often referred to as the "Maiden Scenarios" from the name of the chairman of the NZERDC, Dr C. J. Maiden. To emphasise again the nature of this approach to the discussion of energy options we quote from his preface to the report:

The scenarios are not offered as predictions. Instead, their use is to help test and compare the consequences of different policy choices. In reality, there are infinite energy futures open to the nation, and it is not likely that the real energy future will closely resemble any of the scenarios. The purpose is to spotlight three possibilities among the many, in order to clarify thinking about the implications of different rates of energy growth (6).

48. The ERG research examines the implications of main shifts in the values society places on material wealth, environment, and resources, tracing over 50 years the implications of the major policies arising from the dominant theme of values underlying each scenario. The themes of the three scenarios chosen were:

- (a) A continuation scenario which would develop an extension of past trends, policies, and attitudes with continued economic growth, and emphasis on industrial growth;
- (b) A low pollution scenario for New Zealand which would concentrate on the minimisation of pollution as a primary aim in government, business, and personal decisions, providing for the sacrifice of a small amount of economic growth for its achievement; and
- (c) A limited-growth scenario which would represent a strategy for New Zealand in a world beset by resource depletion, environmental degradation, insufficient energy supply, and the social and economic consequences of rising population. It envisaged a lower population growth, slow economic growth, and a switching to indigenous renewable energy resources.

49. It is assumed in the research that such social conditions would prevail that all decisions would conform to the scenario theme in a way not probable under present social and political conditions. This, as the research group points out, implies an unlikely degree of consensus in the community. It also stresses that the scenario research will not remain valid for long because of changes in society, the economy, and technology. It suggests a review every 5 years (6).

50. We heard further comment that these scenarios may be of only restricted value as they depended on assumptions about liquid fuel (21).

51. It is beyond the scope of this report to discuss the content of the scenarios. The ERG has summarised the main features in table 3.5 (22). It will be seen that the only scenario which postulates the use of nuclear power is the "Continuation". The ERG has constructed another scenario in which New Zealand maintains high economic growth while delaying the introduction of nuclear power until 2020. The scenario includes a substantial programme of energy conservation and restraint in the growth of electricity demand, particularly in the use of alternatives to electrical resistance heating; for example, heat pumps, gas-fired heating, and district heating (6).

52. The scenario research data can be used to assess specific energy issues. The ERG considers that for New Zealand, the most important energy supply issue is the security of liquid fuel supply over the next 50 years. This issue is seen as much more important than that of nuclear power. The research indicates that there is no simple answer to the liquid fuel problem, and the ERG concludes that none of the scenarios demonstrates a satisfactory solution—"Continuation" and "Low New Zealand Pollution" rely almost entirely on liquid fuel imports for transport energy, and "Limited Growth" includes the production of alcohol from trees, eventually obtaining from it all liquid fuel (6). The scenario research has also shown that if economic growth continues at anything like past rates, then New Zealand's fossil fuel reserves will be virtually depleted by 2030. Table 3.5

# KEY FEATURES IN THE THREE NZERDC SCENARIOS

(Source: Third New Zealand Energy Conference (22))

Continuation

Limited Growth

Low New Zealand

	2025	3.7	4.111	151	332	13	60	112	110	1 300	10	10	18	8	20	104	556	86	0		5	81	95	86	35	80	102	61	0	0
	2000	3.6	3.782	130	368	13	58	122	110	1 300	10	15	21	13	21	136	471	81	0		9	75	68	92	62	86	173	61	154	33
tion	2025	5.0	6,620	184	813	20	93	311	1 000	2 400	110	45	22	27	51	310	924	180	0		36	144	179	11	161	29	370	7	320	35
Pollution	2000	4.2	4,490	179	594	17	63	238	850	2 400	110	31	26	23	33	217	747	134	0		29	105	112	06	172	11	275	52	221	30
	2025	5.0	8,060	498	1 621	27	128	849	1 500	12 000	220	62	99	36	109	460	2 512	550	363		48	139	446	36	103	20	631	180	1 597	64
2000	2000	4.2	4,840	285	816	19	75	361	1 000	4 300	220	40	44	30	56	232	1 195	211	6		100	102	312	22	235	60	375	105	314	26
	1975	3.1	2,591	134	302	11	43	103	110	946	96	15	23	13	12	126	415	11	0		15	56	65	100	12	100	213	56	205	49
		Millions	dollars	GJ	PJ	GJ	GJ	PJ	kt	kt	kt	PJ	PJ	10 <sup>9</sup> km	PJ	PJ	PJ	PJ	PJ		PJ	PJ	[]	%	PJ	%	Гd	PJ	PJ	%
																				-ui p										:
										::	:		:				:		:	nal and			::							
						5														ther										rgy
		:	ces			a	uployee	Y	:			tc	:		:				:	ling g	:		:			naining				ary ene
		:	973) pri-	r capita	hergy	er capita	y per en	er energ	1		duction	, glass c	ocessing			ergy	rgy	10n		(includ				maining	od gas)	I gas ren		xtracted		ed prim
			apita (1	nergy pe	umer en	mergy p	al energ	consum	duction	duction	um prod	cement	food pr	tres	lel	sport en	ary ene	generat		hermal		rmal		coal rea	ding wo	natura.		al heat e	ports	import
		Population	GNP per capita (1973) prices	Primary energy per capita	Total consumer energy	Domestic energy per capita	Commercial energy per employee	Industrial consumer energy	Steel production	Pulp production	Aluminium production	Fuel use in cement, glass etc	Fuel use in food processing	Car kilometres	Aviation fuel	Total transport energy	Total primary energy	Electricity generation	Nuclear	Other t	plant)	Non the	Solid fuel	Percentage	Gas (including wood gas)	Percentage	Liquid fue	Geotherma	Energy imports	Percentage imported primary ene

CHAPTER 3

76

53. The report includes, as its final section, comments on the draft report by interested people qualified in a wide range of disciplines. These comments, both appreciative and critical, include suggestions for further research such as scenarios based on other sets of values, more economic analysis, case studies, demographic and behavioural research.

54. In submission 128 the NZED has devised two basic scenarios "Static" and "Normal Growth", and a third "Electrified Transport" ("Normal Growth" with electrification of part of transport energy needs). These will be referred to in chapter 4.

## Energy Consumption and Social Organisation

55. Many submissions were concerned, not only with the specific characteristics and impacts of nuclear technology nor with the energy question as such, but with the very structure of society and the influence of energy consumption on it. In the early stages of our inquiry, the Commission for the Environment stated that "Our energy base and pattern of use can determine the kind of society we are and become. Alternatively, we can choose the kind of society we want and find the energy base and pattern of use appropriate to that kind of society." (23). Many who appeared before us adopted the second of these approaches.

56. We were told that assumptions of energy demand and the consequent provision of generating capacity, the availability of relatively cheap energy, and especially the provision of electricity through a centralised system, have a wide influence on the structure of society (24). It was further contended that nuclear power, which, for economic reasons is usually supplied in large blocks of power, would reinforce these tendencies towards a high energy, industrialised, and centralised society, and that this would not be in the best interests of the welfare of the community (25, 26, 27).

57. There was much criticism of the way that energy, and especially electricity, demand (or use or requirements) is estimated, and it was alleged that in practice electricity use rises to make use of installed capacity (24, 28). It was also said that growing industrialisation based on greater energy use is not necessarily synonymous with economic growth, better employment opportunities, or a desirable life-style (23, 29, 30). The subject of forecasting power needs will be dealt with later. We comment here that, while we agree that it is not possible to plan for uncontrolled exponential growth of energy demand (or indeed of anything else), the planners involved denied that this was, in fact, being done.

58. An increased dependence on a centralised electricity system was criticised, as was the vulnerability that this is alleged to produce (24, 31). As somewhat extreme expressions of this point of view, we quote the submission of, first, the Friends of the Home: "Small scale simple technologies allow a wider choice to the individual. Centralised control closes off options. There is independence, satisfaction, and creativity for the individual in deciding where and how to site a solar water heater, in planning his house to take advantage of the sun, in stoking a wood fire on a cold night, in feeling the added comfort after insulating the house. There is only boredom and alienation in turning on a switch to release a flood of expensive electricity." (26). And second, that of Dr E. Geiringer: "The inhabitant of the all-electric house becomes conditioned to accept it as a fact of life that the flick of a central switch can make life unbearable for him, and that, in the last analysis there is somebody sitting in the centre who has the right to tell him when and how to use the energy he needs to

maintain his basic standard of living. I submit that the inhabitant of a house that has retained an open fire place, that has a solar panel on the roof (regardless of who supplied it), and a kerosene lamp in the cupboard—just in case—is a different political animal. He is conditioned to a different view of his relation to central authority." (25). While we respect the sincerity with which these views are held, neither our own experience nor our observations lead us to endorse them. More importantly, we are very conscious that they may be at variance with the goals of most of the community.

59. We were told that "social attitudes have changed dramatically over even a few years, to responsibilities to fellow men and to the environment" (23), and that "in all of the western industrialised countries, the perception of what are genuine goals for society has been changing very rapidly over recent years." (3). However, witnesses were unable to evaluate how widespread such changes in attitude are throughout society, and it is a matter of regret to us that, as we have already said, those organisations which might have been expected to advocate energy growth and the expansion of the economy did not choose to appear before us to give us evidence of their viewpoints. That there is another attitude towards energy and the quality of life, was expressed forcibly by the Secretary of Mines in that part of his department's third submission which contained his more personal views. He asserted: "The quality of life is to a surprising extent dependent on the amount of energy available. Consider the following areas-housing, educational facilities, cultural activities, health, women's life-style. All these factors are of high social and human interest. But what is frequently overlooked or not even realised is that the achievement of these aspirations will certainly make quite heavy demands on primary energy." (32). Mr. Dick then discussed expressions of overseas public opinion about nuclear power and suggested that there could be marked differences in opinion about the need to curtail energy production and consumption between those groups whom he called the "Resolute Minority" and the "Silent Majority".

60. As we had no convincing evidence of to what extent the community would accept a reduced level of energy consumption, we would agree with the MER that: "Much has been said about the desirability of reverting to simple life-styles in order to reduce the consumption of energy and other resources, as well as for a wide variety of other reasons. It is very doubtful, however, whether radical changes from the present patterns would be acceptable to the majority of the population." (33).

61. Even if there were a consensus that society should aim for simpler life-styles, we were given little indication of ways to attain these aims, and of how present society could be induced to change its values and aims without prejudicing that personal freedom which was also so strongly advocated. There were advocates of wide-spread public information, education, and discussion with reference to the Swedish programme on energy options in 1974, and the New Zealand Educational Development Conference of 1975 (27, 34, 35). We strongly support the dissemination of accurate information on energy matters, including nuclear power, and we hope that there will be informed discussion on the matter in New Zealand and that the publication of our report will make a contribution to such debate. However, we are less convinced of the efficacy of an organised discussion programme in involving a truly representative number of people, or in making them feel of real value in the policy decisions which must be made (see chapter 5).

62. While there can be considerable doubt about the willingness of people to change their way of life in order to conserve energy unless large (and probably unpleasant) constraints were placed on its use, there is much that could be done without radical changes in the styles of life in society and in the individual. Many witnesses advocated movement towards a "sustainable society" or a "conserver" rather than a "consumer" society by more efficient use of non-renewable resources, greater conservation of energy (especially electricity), and much more emphasis on the development of renewable resources such as sun, wind, and waves. This concept was expounded to us by Dr F. Knelman (36) who was brought to New Zealand from Canada by the Environment and Conservation Organisations. It has been eloquently expressed by Amory Lovins in Energy Strategy: The Road Not Taken (2), quoted to us by many witnesses. In this concept the so-called "hard technology" is contrasted with the "soft technology" of renewable energy resources, asserted to be diverse and flexible, and matched in scale and energy quality to the enduse needs. It was argued that one consequence of a decision in principle in favour of nuclear power for New Zealand would be the diversion of resources from the development of these "benign" sources of energy.

63. It now seems to be generally accepted (see chapter 1) that New Zealand has time and opportunity to defer a decision on whether to import an electricity technology (especially nuclear power). Instead, it could combine a lower energy growth rate, improved energy efficiencies, and accelerated development of indigenous resources (23, 37). This would be attractive if it could be done without adversely affecting the economy or penalising any sections of the community. However, reducing demand and substituting other energy sources have their own long lead times which we consider are too often overlooked or underestimated by their proponents. The economic and environmental effects of the development of further indigenous energy sources require serious consideration and are dealt with in other sections of this report.

## CONCLUSION

64. Mankind at present uses only a small part of the total energy reaching the earth from the sun. The fossil fuels relied on so heavily for energy resources are finite. How large the reserves are, and when they are likely to be exhausted, is a matter of speculation and dispute. The looming energy problem, however, is not so much a matter of complete depletion of fuels, as of demand outstripping supply, appearing first in the form of rising real prices for energy.

65. Scenarios which project energy demand and supply well into the twenty-first century show that with our present consumption patterns and energy technology there will be a widening "energy gap" opening up. On present knowledge the means of filling this gap would seem to consist of limiting per capita energy consumption, of making more efficient use of non-renewable energy resources, of developing renewable energy resources, and of using nuclear power, including fast breeder reactors. Probably a combination of all of these will be needed. This is the context in which we discuss electricity and nuclear power.

# Chapter 4. NUCLEAR POWER

# INTRODUCTION

1. From the discussion given in Part III it appears unlikely that New Zealand will need to commission a nuclear station before the turn of the century. It is even conceivable that the introduction of such plant may be unwarranted for many years beyond that time. However, we are not prepared to say that it will never be needed, nor that it will always be undesirable. Many of the problems that make it appear an unattractive alternative at present could be satisfactorily resolved in the future, and basic economic and environmental factors could well lead to nuclear power becoming the first choice.

2. Within the OECD countries, the IEA sees no alternative to the use of nuclear power. If present plans were dropped, a further 6 million barrels of oil a day would be needed by 1985. This corresponds to 214 GWe and is to be compared with an estimated 26 million barrels a day of world imports of oil by that time. It appears that Japan in particular has little choice, as most of its electricity is at present generated from oil and there is considerable opposition there to using coal. Again, countries like France and Spain have few indigenous resources that can be used to produce electricity.

3. There are of course, as implied in the previous chapter, many who believe that we should reduce our energy demands now rather than develop a future dependence on nuclear power. They believe that questions of safety, waste disposal, proliferation, etc., all make it an unacceptable solution to our long-term energy needs. They point out that, depending on the final form nuclear power may take, it may be only short-lived as a major technology, and the high-energy society which demanded it may be unsustainable. It would thus be prudent to plan our societies now in such a way that our future energy demands could be met from renewable as distinct from finite resources. This assumes that such societies can exist, allowance being made for the presently ever-increasing world population.

4. New Zealand is fortunate in that it does not have to make an immediate decision. It can observe the many present studies and inquiries before it must decide. Such a situation, though, does not make our task any the easier. In being asked to report on the consequences of a nuclear power programme for the generation of electricity, we are essentially being asked to report on technologies which may well be different, or even abandoned, by the time they may be needed; and to comment on international matters that still remain to be raised, let alone resolved.

5. However, the fundamental concepts of radiobiological protection, waste disposal, and, from the long time-scales associated with development, even reactor types and their relevant fuel cycles are unlikely to change drastically for at least 20 to 30 years. It follows that a reasonable

assessment of possible consequences can be made for periods of time relevant to a New Zealand context. Such an assessment is obviously necessary to define those problems peculiar to New Zealand and thus ensure that these are adequately studied before any final decision on the possible introduction of nuclear power is made.

6. In this chapter we discuss nuclear power in general terms, detailed discussion of specific topics of direct interest to New Zealand being left till Part IV. In doing this we are aware of the wealth of material given us by those making submissions, which we acknowledge with appreciation. However, in what is essentially a review, we must inevitably be selective in our topics, and the emphasis given to various aspects no doubt reflects the impressions and experience we gained while overseas.

# THE GENERATION OF ELECTRICITY BY NUCLEAR POWER

7. Many adequate accounts of the generation of electricity by nuclear power have been given (for example, references 103, 12, 4, and 111). We have no wish to add to this literature, but it is necessary for us to summarise the more pertinent aspects to define the many problems brought to our attention during our hearings.

#### The Steam Cycle

8. In a conventional thermal base-load plant, electricity is produced by boiling water to make steam. This drives a turbine which in turn drives an electrical generator which produces electrical energy. The steam is produced in a *boiler* or (in the language of nuclear power) a *steam generator*, from which it normally passes through several turbine stages to a *condenser* where it is returned to water and subsequently pumped back into the boiler. The complete sequence of events is referred to as a *steam cycle*. An external flow of water about the condenser carries away the heat associated with condensation. This cooling water may be obtained from a river, a cooling pond, the oceans, or be continuously circulated through cooling towers, the heat eventually being discharged to and dispersed in the atmosphere.

9. The heat for the boiler, or steam generator, may be obtained from fossil fuels in a furnace, or from the core of a nuclear reactor. The fossil fuels used are coal, oil, and natural gas. The heat originates from the chemical interaction between carbon and/or hydrogen with oxygen in the air. The reaction products, carbon dioxide  $(CO_2)$  and water vapour  $(H_2O)$ , are continuously discharged to the atmosphere through a chimney stack. In the case of a nuclear reactor, the basic fuels are isotopes of uranium and/or plutonium, the heat originating from the *fissioning*, that is the breaking up of these atoms into others of lower mass such as iodine, strontium, caesium, etc. These reaction products are retained with the unburnt fuel.

10. In a fossil-fuelled plant we can think of the water and steam in the boiler as cooling the furnace. In certain types of nuclear plants the core is cooled in a similar manner, but in others the cooling is indirect. That is, the core is cooled by a separate fluid, liquid or gas, referred to as the *coolant*. The coolant provides the heat for the steam generator.

11. Normally within a station there is more than one turbine-generator unit, each such unit being driven by a separate heat source. But in the case of nuclear reactors, there may be more than one steam generator, each normally requiring its own cooling *loop*; although, again, it is usual for these generators to supply only the one turbine unit. The characteristics of a station are usually expressed in terms of its net generating capacity (MW) and generating capability (MWh). Of more fundamental importance is its *thermal efficiency* and output or, to be more exact, *availability factor* which is the fraction of time for which the station is available for use.

12. Thermal efficiency, expressed as a percentage, is defined as the fraction of energy released by the fuel which leaves the generating station as electricity. In a fossil-fuelled plant there are heat lossses of 6-11 percent through the chimney stack, losses of 1-2 percent in converting the turbine mechanical power to electrical power, and losses of about 4 percent associated with station use of part of the electrical output to run auxiliaries such as pumps, fuel handling devices, forced draught fans, etc. Similar losses (except for chimney losses) occur in a nuclear plant. In both cases the largest loss is inherent in the steam cycle, and this appears as waste heat in the condenser cooling water. The ratio of this energy loss to the energy provided to the boiler or steam generator is a function of the temperature of the steam before it enters the turbine. It is an inevitable loss determined by basic thermodynamic principles rather than by inadequate design. It can be minimised by optimising the steam cycle by superheating the steam coming from the boiler, by reheating the steam after it has passed through the high-pressure stage of the turbine, and by feedheating, that is, by heating the water in transit from the condenser to the boiler with steam bled from various turbine inlet and outlet stages. In superheating, the steam from the boiler, or steam generator, is returned to the heat source before entering the first turbine stage. To be effective the temperature of the heat source must be significantly greater than that of the steam.

13. With such techniques, at best only about 45 percent of the heat originally transferred from the heat source to the boiler or steam generator can be converted to mechanical energy by the turbine. The remaining 55 percent appears as waste heat in the condenser cooling water. The upper limit is set by the inherent properties of steam, and the mechanical properties of the materials used. It corresponds to steam temperatures of about 550°C and associated steam pressures close to safety limits. It follows that in a fossil-fuelled plant, on allowing for the other losses. station efficiencies of about 38-40 percent only are possible. In the case of nuclear plants, since there are no chimney losses, it is possible with gasand liquid-metal cooling of the core to reach values higher than this. But if the coolant is water, there is little opportunity for superheating. In all cases, the steam temperatures used can be limited by both the reactor core materials and fuel type, rather than pressure in the steam circuit. Because of this, most present commercial nuclear stations have efficiencies of significantly less than 38-40 percent.

14. The second fundamental characteristic of a generating station is its *output factor*, that is the fraction of time it is in operation (see chapter 7 for an exact definition). In a conventional system, one would plan for this to be 70 percent or greater in standard base-load operation. Unfortunately, because of unforeseen problems, this may not be attainable. For normal maintenance and repair, one expects a unit to be on average unavailable

for about 1 month a year; that is, it has a planned *outage factor* of about 8.5 percent. However, it could also have forced outages from malfunction, etc. These could be associated with the operation and control of the heat source, but are just as likely to be associated with the steam cycle, in particular with the turbine unit.

15. Turbine-generator units of 660 MW are being installed in the new fossil-fuelled as well as the nuclear plants in Britain. In many nuclear plants still larger units of about 1100 MW are being used, and units of 1300 MW are being contemplated. The new large units have inevitably had problems, giving, at least during the initial stages, low output factors. In general, in the first years of a station's operation, problems are to be expected. However, availability factors should increase with use to a maximum and thereafter slowly decrease as the plant ages. Finally, as newer and more efficient plant is introduced, a base-load plant will be transferred to intermediate-load or load-following duty (see chapter 7).

16. At maximum efficiency, a modern 1 GWe fossil-fuelled plant needs for a 70 percent output factor, the following fuel for a year's operation (in million tonnes): coal, 2.3; oil, 1.4; or natural gas, 1.1. In the case of a nuclear station, the actual value depends on the reactor type and the specific nature of the fuel. Unlike a fossil-fuelled plant in which fuel and air are continuously fed into the furnace and burnt, existing nuclear plants have the fuel in rods which are mounted in geometrically fixed positions within the core. After a certain fractional burn up these are replaced, the frequency of replacement depending on reactor type.

17. In general, for a 1 GWe station and the types of reactors at present in commercial operation, approximately 200 tonnes of natural uranium are needed a year; that is, each station represents a commitment of about 5000 tonnes for a 25-year life. Advanced reactors can reduce this by about a factor of 50, although in some such concepts thorium is also needed.

18. Irrespective of reactor type, a 1 GWe nuclear station produces about 1 tonne of reaction (that is, fission) products a year. From the preceding paragraph it follows that for the present commercial type of reactor, about 200 tonnes of "ash" or "slag" equivalent (that is, material that is not burnt) must be disposed of each year. For comparison, in a fossil-fuelled plant about 3–6 million tonnes of carbon dioxide are produced each year, and in the case of coal about 350 000 tonnes of ash, primarily fly ash, which is removed from the flue by electrostatic precipitators with an efficiency greater than 98 percent. There is virtually no ash with plants fuelled by oil or natural gas.

19. Such a comparison between the outputs of a fossil-fuelled and a nuclear station is, however, misleading. In the first place, 1 tonne of natural uranium requires the mining of about 1000 tonnes of ore. Thus, counting the *tailings* (that is, what is left after the uranium has been extracted), the present type of nuclear station produces the equivalent of about 200 000 tonnes of ash and slag per 1 GWe per annum, not so very different from a plant fuelled by coal. In addition, nuclear plants produce other wastes which require careful attention. Second, the physical nature of the reaction products is quite different. However, if other reaction products (such as oxides of sulphur and nitrogen which can also be produced in fossil-fuelled plants) are taken account of, both types of waste are deleterious and potentially dangerous to man (see chapter 9).

## **Reactor Physics**

20. A nuclear reactor consists of a core which contains the fuel immersed in a moderator and surrounded by a reflector. The core is cooled by the coolant, and the heat produced is controlled by inserting rods. The whole is contained within a reactor vessel which is in turn surrounded by a biological shield and enclosed within a containment building. If the coolant is maintained at a high pressure, the reactor vessel is referred to as a pressure vessel. The containment building encloses the reactor vessel and steam generating plant, but does not normally enclose the turbine-generator, etc.

21. The fuel contains the fissile nuclei. Fission occurs when a neutron is absorbed, the nucleus of a fissile atom splitting into nuclei of lighter atoms. The lighter atoms, which are the reaction or fission products, are accompanied by the emission of two to three neutrons. If these neutrons can cause another fission, then a chain reaction can be produced, the energy released appearing as the kinetic energy (that is, the energy associated with motion) of the reaction products and emitted neutrons. Not all the emitted neutrons cause a further fission. Some may be absorbed by a variety of atoms without fission, and others may escape from the fuel before they have time to react. The core of a reactor is so designed that at least one neutron from each fission may be made to induce a further fission. This is done through the geometric structure and the exact nature of the fuel, and by the use of a moderator and/or a reflector. The latter reduces the escape of neutrons from the core and the former reduces the speed of the emitted neutrons to values for which the probability of capture followed by fission is greatly enhanced.

22. The reactor is controlled in various ways; in a gross manner, by replacing burnt by fresh fuel, by the use of *control rods* made of neutronabsorbing material such as boron or hafnium, and sometimes the moderator is varied in one way or another to control the reaction rate. In all cases the basic aim is to control the flux of neutrons. Depending on the type of reactor, the life-time of most neutrons produced in a fission event is measured in either micro-seconds or milli-seconds. Such neutrons are referred to as *prompt*. There are others, referred to as *delayed*, which are emitted by certain of the fission products in times of the order of seconds or longer after the fission event. The delayed neutrons enable the core to be adequately controlled. Control rods are used to ensure that the reactor can never become *critical*, that is, never reach a state where the number of neutrons produced equals the number lost per unit time, on prompt neutrons alone.

23. Obviously nuclear reactors of the type at present being discussed depend on the existence of fissile atoms. Provided the neutron energy is sufficiently high, all heavy atoms (that is, those heavier than iron) may be fissioned. But only a few types may be fissioned by neutrons with energies characteristic of those emitted by the fission process itself, that is, only a few types can be used to sustain a chain reaction. It is these which are called *fissile*, and are isotopes of uranium and plutonium.

24. All isotopes of a given element have the same number of electrons (and hence, protons), but differ in the number of neutrons in the nucleus. That is, *isotopes* of the same element have the same atomic, as distinct from nuclear, structure and are chemically indistinguishable, but can be distinguished at a nuclear level. Of particular interest are the uranium isotopes uranium-235 and uranium-238, which are chemically the same but show

quite different nuclear properties. A uranium atom has 92 electrons and within its nucleus 92 protons. In uranium-235 the total number of nucleons (that is, protons plus neutrons) is 235 and hence there are 143 neutrons. By comparison uranium-238 with 238 nucleons has 146 neutrons. The difference is sufficient for uranium-235 to be a fissile material, whereas uranium-238 is not.

25. Uranium-235 is the only fissile isotope of any consequence which occurs naturally. Natural uranium contains 0.7 percent fissile uranium-235, the remainder being the non-fissile uranium-238. Other fissile isotopes may be created by the neutrons released in a fission process. Uranium-238 and thorium-232 in particular are said to be fertile materials because when they absorb a neutron, a series of reactions occur leading to the isotopes plutonium-239 and uranium-233, both of which are fissile. The process which changes a fertile atom into a fissile atom using neutrons released in a fission process is called conversion. As reactor fuel in general consists of both fertile and fissile material, it is convenient to define a conversion ratio as given by the ratio of the number of fissile nuclei formed by conversion to the number of fissile nuclei consumed. If the design of a reactor and its fuel is such that this ratio is less than unity, then the number of fissile nuclei decreases with time; but if it is greater than unity, the reactor can breed more fissile material than it consumes. The ratio is then referred to as the breeding ratio rather than the conversion ratio. Reactors are designated as converters or burners, advanced converters or near breeders or breeders depending on whether the conversion ratio is significantly less than, slightly less than, or greater than unity.

26. Another concept of fundamental importance is that of *enrichment*; that is, the percentage of fissile material in the fuel. The rest of the fuel normally consists of fertile material. If the fertile and fissile atoms are chemically different, and the enrichment throughout the core is not homogeneous, the term often used is *spiking*, rather than *enrichment*.

27. For low enrichments, the neutrons emitted from a fission process are too fast to cause sufficient subsequent fissions to maintain a chain reaction. They must therefore be slowed down by about a factor of 10 000 to speeds comparable with the thermal speeds of the surrounding molecules. This is done by a moderator, commonly of light water (H<sub>2</sub>O), or heavy water (D<sub>2</sub>O), or graphite. In *heavy water*, deuterium, a heavy isotope of hydrogen, replaces hydrogen. The neutrons are slowed by collision with the atoms of the moderator. At very low enrichments, like that of natural uranium, light water cannot be used as it absorbs too many neutrons, changing hydrogen to deuterium, for a critical state to be reached. In contrast, high enrichment may allow sufficient fissions per unit volume to occur even where there is no slowing of neutrons, and the moderator may be dispensed with. In such a case we have what is called a *fast reactor* as distinct from a *thermal reactor*. This general classification refers to the speed of the neutrons responsible for fission.

28. In general, a thermal reactor using uranium and/or plutonium as the fissile, and uranium as the fertile, material is a converter. A thermal reactor using uranium as the fissile material and thorium as the fertile material can be an advanced converter or a somewhat inefficient breeder. But if the degree of enrichment is sufficient for either type of fuel to be used in a fast reactor, then breeding occurs, and it becomes a *fast breeder reactor* or *FBR*.

29. In general, the reactor fuel will consist of a mixture of fertile and fissile material which may exist in a number of different physical and

chemical forms. It can simply be the metal uranium, or uranium and/or plutonium dioxide, or uranium and thorium dioxide, or a carbide or nitride. In certain experimental reactors, it has even taken the form of a molten salt solution consisting of fluorides. The exact form depends on the required physical properties. As an example of how such properties may influence choice, we note that the melting points of metallic uranium and thorium are 1130°C and 1700°C respectively, and that the melting points of the ceramic forms, uranium dioxide and thorium dioxide, are 2750°C and 3290°C (160). Again, metallic uranium undergoes a crystalline phase change at 665°C, further limiting its usefulness.

30. In existing reactor types, the dioxide form is the most common. In such cases the fuel is fabricated as small cylindrical pellets which are sealed inside tubes of stainless steel or zircaloy, an alloy of zirconium. Each such tube is called a *fuel rod* or *pin* and these are clustered into what are called *fuel assemblies*. In a reactor the number of rods and assemblies depends on the power output required, and is quite different for different reactor types. The assemblies are immersed in the moderator and coolant. The fuel tube material is referred to as the fuel *cladding* or *canning*, and this can often limit the operating temperature of the core.

31. During the operation of the reactor, fission products build up within a fuel element. These products are contained within the element, although some of the gaseous products can leak into the space between the fuel element and the cladding. Some of the fission and other transmuted products absorb neutrons, and after a certain time, before all the original fuel is consumed, fuel rods must be replaced to maintain the reactor in a useful power producing state. This can be done in certain reactor types with the reactor still on load, but in others the reactor must be shut down.

32. The removed fuel is said to be *spent*. It does, however, contain some of the original fissile material and a contribution of new fissile material from the conversion of fertile material, some of which could of course have also been consumed. In fact, up to 50 percent of the energy output can come from converted material. The recovery of this fissile material (that is, in particular, the separation of the spent fuel into fissile, fertile, and fission products) is called *reprocessing*. The fabrication of the recovered fissile component into new fuel elements and its re-use in a reactor is called *recycling*. To take full advantage of the conversion or breeding properties of a reactor, there must be reprocessing followed by recycling.

33. In a uranium-plutonium FBR, the breeding ratio can be made significantly greater than unity, and it is therefore possible to breed enough fuel to supply a second reactor, as well as enough to sustain the original. In a thorium-uranium thermal breeder, the breeding or conversion ratio is unlikely to be significantly greater than unity. Thus it is possible after an initial charge of uranium-235 to produce only enough uranium-233 to sustain the original reactor. Additional reactors would need further initial charges of uranium-235, or plutonium-239, as there would be no surplus uranium-233. Therefore, at best, a thorium thermal breeder will be self-sustaining only, the associated events being termed the *self-sufficient thorium cycle*. (In fact even this may not be possible, as the uranium-233 may need to be supplemented with other fissile material, uranium-235 or plutonium-239.)

34. For either type of breeding system the net effect is similar, the effective uranium reserves being increased by about 50 times. Similarly,

the use of advanced converters (near breeders) would also have major effects on uranium reserves, although in all cases reprocessing followed by recycling would be necessary.

35. For reactors in which the breeding ratio is significantly greater than unity, one can define a *doubling time* corresponding to the time taken for a reactor to double the fissile material. Since, however, continual refuelling followed by reprocessing is necessary, this time must also take into account the material in the reprocessing plant and that in transit between the plant and the reactor. This could be two to three times that in the reactor itself, the exact value depending on the speed with which the spent fuel is reprocessed and new fuel fabricated. The total amounts of both fissile and fertile material in existence at any instant of time is referred to as the *inventory*. For a thermal breeder, the inventory would also include both thorium and uranium-233. Since thorium may have to be stored for some years after reprocessing (see paragraph 81), the thorium inventory could be large, though the rate of consumption would be negligible.

36. The introduction of breeding reactors into an electrical generating system would have little immediate effect on the demand for uranium. The initial inventories for the reactors must be filled with both fertile and fissile material. Uranium-plutonium fuels would be supplied from the spent fuel of thermal reactors (an indirect demand), and thermal breeders would need freshly mined thorium and uranium, or recycled uranium, or plutonium.

37. The doubling time of the system itself must also be taken into account. For the uranium-plutonium breeder, if this doubling time is shorter than that of the fuel, the demand for uranium will be almost the same as if only thermal reactors are used. If the doubling time of the system is longer than that of the fuel, the demand for uranium will quickly drop once sufficient breeders have been established, and will eventually become negligible.

## POWER REACTOR TYPES

38. From the previous discussion it is apparent that a specific type of reactor and power station is characterised by many parameters which include the type of fuel, the degree of enrichment, the number of fuel assemblies and rods for each assembly, fuel replacement rates, the fuel cladding, the type of moderator and coolant, whether the coolant is used directly or indirectly to drive the steam cycle, conversion or breeding ratios, steam temperatures, thermal efficiency, output and availability factors, whether refuelling is on load or off load, etc. The specific power (expressed in MW per kg of fissile material consumed) is of interest, as is a related parameter the *core power density* in, say, kW per litre, which is inversely proportional to the physical size of the reactor.

39. At present there are three basic types of reactors in commercial operation: the gas-cooled graphite-moderated reactors manufactured and used in Britain, the light-water reactors which were originally developed in the United States but now also being produced by certain European countries, and the heavy-water reactors, for example, the Canadian CANDU. A fourth type, a hybrid in terms of the other three, is a Soviet reactor in which the coolant is light water and the moderator, graphite. All are thermal reactors, and to date there has been little or no recycling, except to provide fuels for prototype fast reactors. There is an increasing

tendency to standardise on the turbine-generator units, with sizes of 600 MW and 1000–1200 MW being favoured. Units of 1300 MW are also contemplated, as the larger the unit the cheaper the output per unit of electricity. Fossil-fuelled boilers are not available for the very large units, a basic reason for a sustained interest in nuclear power (161).

40. Fast breeder reactors employing uranium-plutonium fuels are at the prototype stage and in some cases have been feeding electrical energy into generating systems. Thermal breeders are essentially in the experimental and developmental stages, although one such plant is still in the process of being fully commissioned as a commercial plant at Fort St. Vrain in the United States.

41. In the following subsections we briefly summarise the more important characteristics of the present and potential commercial reactor systems. We had the opportunity to see most in operation, and a number being built. The quantitative values given for a particular reactor type can only be regarded as average or typical. The exact values are often peculiar to an individual plant, even though other plants may be basically the same. Details can be found in the IAEA report on power reactors (162).

#### Magnox Reactors

42. The CEGB operates 8 Magnox stations in Britain. The name derives from the magnesium-aluminium alloy used for the fuel cladding. In these reactors the fuel consists of rods of naturally enriched uranium metal. The moderator is graphite and the coolant carbon dioxide. Refuelling is carried out on load. The conversion ratio is high, 0.86 (174), but the core power density is low at about 0.6 kW per litre. There is no superheat; the steam temperature is about 350°C, and station efficiencies of about 25 percent are low. However, lifetime output factors of close to 80 percent have been reached. The CEGB 1976–77 annual report notes that:

The Board's first two Magnox stations, Berkeley and Bradwell, which were commissioned in 1962, have each generated more electricity already than any fossil-fuelled station of comparable size and age would be likely to generate over its 30 year lifetime.

At present the Magnox stations provide about 12 percent of the CEGB's total electrical output. In spite of this record, no further Magnox stations are to be built, as there are said to be superior alternatives. The difficulties of this type of reactor are associated with limitations of temperature imposed by the fuel cladding and by corrosion in general which occurs even though carbon dioxide is the coolant. Again, the low core power density leads to high capital cost, making the reactors unsuitable as heat sources for large generating units. Nevertheless, the existing units are still likely to be in use in the 1990s.

#### AGR

43. The acronym stands for "advanced gas-cooled reactor". In Britain there are two working AGR stations and three under construction. They are basically an upgraded version of the Magnox type. The fuel cladding is stainless steel and the fuel pellets slightly (1.6 to 2.3 percent) enriched uranium dioxide. The coolant is still carbon dioxide and the moderator, graphite. Enrichment is necessary since stainless steel absorbs neutrons. The steam temperature is 541°C; there is superheat, and the steam cycle is little different from that of a fossil-fuelled plant. Station efficiencies of 41–42 percent can be reached, and core power densities are low (about 2.7 kW per litre) but considerably higher than those in the Magnox type. The

conversion ratio is 0.44 (174). The two stations in operation are at present completing commissioning procedures, and, hence, output factors are for the moment irrelevant. The turbine-generators are 625 MW units. The pressure vessel and biological shields are combined into one pre-stressed concrete cylinder, 5 metres thick. Refuelling is carried out on load.

# LWR

44. This stands for "light-water reactor" and refers to the moderatorcoolant as both moderating and cooling is done by the same volume of water. There are two basic types of LWR, the PWR ("pressurised-water reactor") and the BWR ("boiling-water reactor"). In both, the fuel is pellets of uranium dioxide clad in zircaloy. Enrichment is about 3 percent uranium-235, and is lower on the initial loading.

45. In the PWR, the coolant is under pressure to prevent boiling, the pressure vessel consisting of welded steel 0.203 metres thick. The coolant outlet temperature is 318°C, and the steam temperature about 280°C. There is little or no opportunity for superheat, and station efficiencies of about 32 percent only are reached. Turbine-generator units of about 1100 MW are now being installed in most new stations. The efficiency is limited by the coolant temperature which in turn is limited by the strength of the reactor pressure vessel. In the BWR, the coolant-moderator is allowed to boil, and the steam produced used to drive the turbine directly. The steam temperature is about 280°C, and station efficiencies similar to those of the PWR are reached. In the PWR, the core power density is high at about 100 kW per litre, and in the BWR it is about 50 kW per litre. Conversion ratios are about 0.55. Of an initial loading of about 90 tonnes of uranium per GWe, about 35 tonnes per GWe are discharged once each year with the reactor off load. In LWRs the reactor vessels are surrounded by concrete biological shields, and, together with the steam generators, enclosed in usually cylindrical, dome-capped, post-stressed concrete containment buildings.

46. In the United States output factors have not been entirely satisfactory up to the present although it appears that many stations are still going through a learning stage. The Atomic Industrial Forum (AIF), an American organisation with members within and outside the United States, reports the following output and availability factors for both nuclear and fossil-fuelled plants in the United States for 1976 (163):

		Output Factor	Availability
		percent	percent
Nuclear	 	61.6	71.6
Coal	 	58.7	75.9
Oil	 	50.7	75.5

For the first half of 1977, the AIF gives the following figures for nuclear: output factor, 65.8 percent; availability, 74.7 percent. In the United States nearly all nuclear plants are LWRs.

## HWR

47. The acronym stands for "heavy-water reactor", and refers to the moderator. The most successful of such concepts is the CANDU (Canadian-deuterium-uranium). The moderator and coolant are separate in a CANDU. The moderator is unpressurised, but the coolant is driven under pressure through individual tubes surrounding the fuel elements, the whole being contained within what is referred to as the "calandria". The fuel is naturally enriched uranium dioxide with zircaloy cladding, refuelling being continually carried out with the plant on load. There are two types, the CANDU-PHW and the CANDU-BLW with only one of the latter built. In the PHW ("pressurised heavy water"), the coolant is also heavy water, but in the BLW ("boiling light-water") the coolant is light water which is allowed to boil and drive the turbines directly, as in a BWR.

48. In the standard PHW, the steam temperature is about 250°C and the station efficiency about 29 percent. The lower efficiency compared with the LWR is due to the lower steam temperature, and energy losses in the moderator which is not in the steam raising circuit. However, the conversion ratio in an HWR is about 0.7, significantly higher than that of an LWR, and hence, in the absence of recycling, there is a claimed improvement of 30 to 40 percent in overall fuel use. Core power density is about 9 kW per litre. Output factors for CANDU plants have been high. The Pickering A station of 2000 MWe has had a lifetime output factor of 77 percent, and an annual factor of 93 percent in 1976 (165). Other stations, such as Bruce with an ultimate capacity of 3000 MWe, have still to prove themselves.

49. New plants standardise on 600 MW turbine-generators. There were at the time of writing 13 GWe of CANDU power stations under construction or in operation, with contracts in Argentina and Korea as well as in Canada. Discussions and negotiations were also taking place in Italy, Romania, Japan, and Mexico.

50. A British counterpart to the CANDU-BLW is the SGHWR ("steam generating HWR") in which the fuel is enriched to 2.6 percent uranium-235. Although approved as a replacement for the Magnox reactors by the British Government in 1974, the future for this type of reactor is still uncertain.

51. HWR technology demands an adequate supply of heavy water. New plants are now being built close to nuclear power stations to use the low-cost process steam. Since a 1 GWe plant requires 800 to 900 tonnes of deuterium oxide at a world price of about \$100 per kg, this is obviously of major importance (44).

#### FBR (Fast Breeder Reactor)

52. The USSR is committed to FBR technology though it operates other reactor types, namely PWR and LWGR ("light-water cooled, graphite moderated"). Two prototype FBRs of 350 MWe and 600 MWe are at present operating. In France, after an initial programme of study on a prototype plant "Phenix", a full scale 1200 MWe commercial version, "Super Phenix", is at present planned. In Britain a 250 MWe prototype ("PFR") at Dounreay in Scotland is feeding electricity into the grid.

53. There are a number of possibilities for this type of plant, including loop or pool, with gas or liquid, cooling. The one at present favoured is the LMFBR ("liquid metal FBR") which is of the pool type, so-called because it uses a pool of liquid metallic sodium as the coolant. The fuel consists of fissile plutonium dioxide and fertile uranium dioxide. The sodium cooling the core becomes radioactive and hence this is used to heat a secondary sodium circuit which provides the heat for the steam generator.

54. In the PFR the enrichment is 20–27 percent depending on the positioning of a particular fuel element in the core. The core is surrounded by a blanket of uranium depleted in uranium-235, which, besides provid-

ing additional fertile material, also acts as a neutron reflector. The steam temperature is about 520°C and station efficiencies of about 42 percent are reached. The core power density is 500 kW per litre. In the absence of the complete fuel cycle facilities, fuel doubling times are somewhat irrelevant. However, members of the Commission were informed that 45 years might be a representative figure.

55. In the plants at present planned for truly commercial operation (Super Phenix in France, and CFR ("commercial fast reactor") in. Britain), the average enrichment is less than that in the PFR. Core power densities are reduced to around 270 and 150 kW per litre respectively, and steam temperatures are 480°C, though superheat will still be used.

56. It has been suggested that an LMFBR could operate with uranium-233 with a thorium blanket. Its breeding ratio would be less than that of an LMFBR fuelled with uranium and plutonium, but it should, nevertheless, be able to provide sufficient uranium-233 to maintain itself, and as well, support two or three burners.

## Thermal Breeders and Advanced Converters

57. Of these types of systems the one closest to commercial use is the HTGR ("high temperature gas-cooled reactor"). The temperature at the coolant outlet is about 785°C, and, for a conventional steam cycle, steam temperatures of 540°C and net thermal efficiencies in excess of 40 percent are anticipated. The fuel is a mixture of enriched uranium, about 93 percent uranium-235, uranium-233, and thorium-232, the thorium-232 replacing the uranium-238 in a uranium-type thermal reactor. The mix of fuels varies over the lifetime of the reactor. The initial loading consists of highly enriched uranium and thorium-232; in subsequent loadings, recycled uranium-233 replaces uranium-235. The coolant is helium, and the moderator graphite. The fuel cladding consists of layers of graphite and silicon carbide, the basic fuel elements being microspheres of uranium or thorium oxide or carbide. The reactor must be shut down for refuelling. It is believed that a conversion ratio of 0.95 can be reached. Thus, in subsequent cycles it would need little topping up with fissile material over and above uranium-233. The core power density could be about 6 kW per litre. An associated concept is the "pebble bed reactor" represented by AVR and TTHT-300 in West Germany, with coolant temperatures reaching 950°C.

58. The only strictly commercial HTGR is at Fort St. Vrain in the United States. This has still to reach full power. However, contrary to common belief, the American vendors, General Atomic, are extremely hopeful about future developments in this field. With such high coolant temperatures there is the possibility of a direct gas turbine cycle and process heat applications.

59. Other possibilities include the LWBR ("light-water breeder reactor"), a concept based on the PWR, and the MSR ("molten-salt reactor"). In both cases it is hoped that at least the self-sufficient thorium cycle may be achieved. In particular at Shippingport in the United States, a PWR has been changed to an LWBR, and should be operating now on a commercial basis (158). A further possibility is the use of thorium in a CANDU-type reactor. If the breeding ratio is less than unity, then topping up will be needed. Nevertheless, there could be significant improvements in the utilisation of uranium. It will be 1995 before the complete thorium cycle in the CANDU is demonstrated to the point where commercial implementation could begin. This system would then have the flexibility to operate on either the uranium or thorium cycle, depending on economics and the availability of fuel (160).

## FUEL CYCLES

60. The processes the fuel for nuclear reactors undergo are referred to as the *fuel cycle*, a term which includes mining the ore, milling, conversion to a gas for enrichment, enrichment, fabrication, irradiation in a reactor, storage as spent fuel, reprocessing, and recycling. At all stages there are radioactive wastes, and associated dangers range from the trivial to the extreme. Wastes must be managed in a manner which protects both human health and the environment. Although economics are of great importance, they are not prime considerations, as a recent publication on waste management by an NEA group of experts states: "The overriding considerations in the evolution of satisfactory radioactive waste management schemes are human health and safety with due regard being paid to any other potential impact on human activities and the environment" (99).

61. The basic principles of radiological protection underlying waste management fuel-cycle activities, and reactor operations in general, are based on a set of criteria recommended by the ICRP. This is an independent organisation originally established in 1928 to set dose limits for diagnostic X-rays and radium therapy. Its recommendations on radio-biological protection are continually updated (a new set was published in 1977), and are widely used internationally. We are primarily concerned here to define the nature and origin of radiation. We discuss its effects in chapter 11.

## Radiation

62. Radioactivity is the emission of particles or quanta from the nuclei of various isotopes. Such particles can ionise, and since ionised molecules can enter into chemical reactions different from those of the un-ionised state, they have the potential to cause serious damage to living tissues. Most subatomic particles can cause such damage. Those of interest in nuclear power technology are neutrons, and gamma, beta, and alpha particles.

63. The neutrons inherent in the fission process are confined to the reactor vessel and are not a direct danger, except in particular types of accidents. Gamma rays consist of quanta of hard X-rays, and beta rays consist of positively (or, more likely, negatively) charged electrons. Alpha particles are the nuclei of helium atoms, consisting of two protons plus two neutrons tightly bound together. The biological damage that these particles can cause depends on their energy, with alphas in general being able to cause significantly more damage than betas or gammas. However, alphas may be stopped by a sheet of paper, and are only a biological hazard if alpha emitters are taken into the body by ingestion, inhalation, or through a wound. In such cases they cause dense trails of ionisation on a cellular scale, killing many cells and leaving others in a state potentially cancerous. Although a single gamma quanta may cause less but similar damage than an alpha, gammas are extremely penetrating, hence an external source of them can be equally, if not more, dangerous than an internal source of alphas.

64. In emitting a particle, a nucleus is said to disintegrate or decay, becoming with the emission of an alpha or beta an isotope of a different chemical substance, which could itself be radioactive. The individual nuclei of a radioactive substance decay at random with each radionuclide being characterised by a particular half-life. The half-life is the time taken for half the initial number of nuclei of a given isotopic type to disintegrate. The strength of the source at any given instant in time is expressed in curies (Ci), one curie being  $3.7 \times 10^{10}$  disintegrations per second, that is, the number of alphas emitted per second by one gram of radium.

65. The strength of the source should not be confused with the number of radionuclides present, though they are related. To emphasise this, both uranium-238 and plutonium-239 are alpha emitters. The half-life of uranium-238 is 4 500 000 000 years and that of plutonium-239, 24 000 years. For equal numbers of uranium-238 and plutonium-239 nuclei present at a given instant in time, it follows that, due to its shorter halflife, plutonium-239 will emit many more alphas (about 200 000 times more per second) than uranium-238. Because of this, plutonium-239 is considerably more radio-toxic than uranium-238, and in this context, contrary to popular understanding, the real problem with plutonium-239 is its relatively short, rather than long, half-life.

66. Inadequate knowledge of the possible existence or absence of a threshold level below which any damage might be repaired by normal biological processes makes the problem of setting limits on radiation doses extremely complicated. Furthermore, at the relatively low dose levels that the general public could be subject to even by accidents, it is virtually impossible to design experiments which would lead to effects which could be observed over and above those already existing from natural causes. It is therefore necessary to base criteria on cases in which relatively large doses have been given, leading to recognisable results, and extrapolate the effects to lower dose levels in a linear manner. The problem is further compounded by the fact that biological aspects as well as the half-life of the radionuclide and the type of particle emitted must also be taken into account. The method of absorption into the body is important, as is the tendency to concentrate within certain organs. The time spent within the body varies from one radionuclide to another, and leads to the concept of a biological, as distinct from a physical, half-life.

67. In spite of the general complexity of the problem, an extremely comprehensive set of recommendations on radiobiological protection has been developed. These include maximum permissible values for annual dose to the more critical organs of the body, for the body burden for each radionuclide, annual body intake, and concentrations in air and water. Such recommendations have enabled a completely rational approach to be followed for all health and safety aspects of nuclear power, with dose rates considerably lower than those recommended by the ICRP being achieved whenever practicable.

68. Of course the application of the recommendations, especially in the case of waste management, is neither simple nor direct. The many different half-lives involved, and the growth of *radioactive daughter products* as one radionuclide decays into another, present those responsible with a dynamic rather than a static problem. Pathways to man have to be investigated, and critical nuclides and critical groups of people have to be identified. Waste management and associated practices are discussed in Part IV. We deal now with the origin of radioactive substances produced in nuclear power.

## Fuel Processes

69. Uranium mining is similar to coal mining with open pit and underground methods being used. But over 2 million tonnes of coal must be mined annually for a 1 GWe station, compared with only 200 000 tonnes or less of uranium ore. After it is mined, the ore is mechanically and chemically processed to produce yellowcake, a concentrate of the uranium oxide  $U_3O_8$ . As already noted, the ore contains only about 0.1 percent of uranium oxide, the rest being rejected as tailings. These tailings contain the radioactive daughter products of uranium, and, although not a great danger, they must be treated with care.

70. To prepare it for enrichment or subsequent treatment, the yellowcake is converted to uranium trioxide by the addition of nitric acid. From the trioxide can come the dioxide which may be used in CANDUs, or, alternatively, uranium tetrafluoride may be produced which can be converted into either metallic uranium of natural enrichment, or uranium hexafluoride (UF<sub>6</sub>) if enrichment is needed. Uranium hexafluoride is a solid at room temperature, but a gas at temperatures above about 57°C.

71. Since isotopes of the same element exhibit identical chemical properties, enrichment depends on physical as distinct from chemical processes. There are several techniques, the most important to date depending on the speeds of the gaseous hexafluorides  $U(235)F_6$  and  $U(238)F_6$  differing on passing through a porous barrier. This diffusion technique consumes large amounts of electrical energy. A centrifuge method, which uses less energy but is somewhat capital intensive, has been developed by international companies: Urenco Ltd., in Britain and the Netherlands, and Centec GmbH in West Germany. A jet-nozzle process is close to being commercialised. The possibility of using lasers, which could have considerable advantages, is also under investigation. At present the process of enrichment accounts for about one-third of the cost of the fuel cycle for most reactors.

72. Once enriched, the uranium hexafluoride is converted to uranium dioxide powder or any other compound that may be needed. If uranium dioxide is needed for fuel, the powder is pressed and sintered into small cylindrical pellets and then loaded into tubular cans of stainless steel or zircaloy. These cans are filled with helium to ensure adequate thermal conduction between the pellets and the can and hermetically sealed by caps welded on at each end. After a thorough inspection for possible leaks, these fuel pins or rods are assembled in circular, square, or hexagonal clusters. These assemblies are the fuel units dispatched to the reactor site. Procedures may change according to reactor type. In all cases much care is taken to ensure the integrity of the final containment of the basic fuel elements, thus guarding against subsequent leakage of fission products. Up to this stage of the cycle, with suitable management, there are only minimal radioactive dangers.

73. A 1 GWe reactor after several months' operation develops within the fuel a radioactivity of about  $10^{10}$  Ci, a huge value. This starts to decay once the fission process stops, but is still dangerous after several hundred years. Many different radionuclides are produced, the exact quantities of each depending on reactor type. Besides the fission products, there are also *actinides*, elements heavier than actinium. Uranium and plutonium are examples. Others such as americium, neptunium, curium, etc., along with various isotopes of plutonium besides plutonium-239, are produced

by the transmutation of uranium and plutonium in the core. The quantities, although not large compared with the total fuel content, are radiobiologically significant.

74. During normal operation of a plant, about 0.1 percent of the more volatile reaction products can escape into the coolant and moderator through effective "pinhole" defects in the fuel cladding. In addition, short-lived isotopes of nitrogen, together with tritium, radioactive corrosion products, and small amounts of carbon-14, are produced in the surroundings and coolant. All of these have to be continually removed and dispersed. The result is large volumes of low-level and intermediate-level beta-gamma type wastes in gaseous, liquid, and solid forms. With present techniques, their disposal does not present a major problem (see chapter 9).

75. When removed from a reactor, the spent fuel is stored in a cooling pond, which resembles a very deep swimming pool. In principle, zircaloy or steel claddings allow it to be so stored for many years, as is at present being done at Pickering A in Ontario. The accumulated spent fuel from a 1 GWe station over its lifetime of about 30 years needs no more storage space than an Olympic-size swimming pool about 9 metres deep. Such depth is necessary to reduce radiation levels at the surface to enable the free movement of attendants about the pool.

76. In general there are optional ways of dealing with the spent fuel after a cooling period of about 6 months at the reactor site. Most spent fuels could remain within the pool for many years. Alternatively, the fuel could be transferred to a national repository for long-term storage with subsequent retrieval in mind. It could be disposed of once and for all without any intention to recover (termed the "throw-away" option), or it could be transferred to a reprocessing plant. Steel flasks about 35 centimetres thick and typically weighing 50–70 tonnes are used to transport spent fuel. Each flask can carry about 3 tonnes and is built, in compliance with international regulations, to withstand any credible accident no matter what the method of transport.

77. Following President Carter's statement in April 1977 in which he expressed concern about the possible proliferation of nuclear weapons as a consequence of reprocessing and recycling uranium-plutonium fuels, there has been considerable interest in the "throw-away" option. However, no detailed scheme has yet been established to dispose of spent fuel. From the discussion with the NEA group of experts, it appears from a waste management point of view, that the problems are likely to be no simpler than those associated with the reprocessing option. In particular, isolation of the spent fuel from the biosphere will be necessary, with ultimate disposal in geological formations (99).

78. In the reprocessing option already practised in some countries, the spent fuel is transferred to a reprocessing plant, where, after removal from the storage flask, it is again stored for a time under water to allow the shorter-lived fission products to decay. This is followed by the removal of the fuel from its cladding and the separation by chemical techniques into fission products, uranium (depleted in uranium-235), and plutonium. After purification, the uranium and plutonium are converted into oxide powders for fabrication into either thermal or fast reactor fuels.

79. Once the initial inventory of plutonium is provided, a uraniumplutonium fast reactor would develop its own, almost independent, fuel cycle. Because of the required rapid turnover in fuel, and the high radioactivity and enrichment of such fuels, it would possibly need its own on-site reprocessing plant, although fabrication might be carried out elsewhere with the recovered fissile material being transported in a liquid nitrate form (not, however, permitted in the United States (12)) to the fabrication plant, and before its return as solid fuel being irradiated to discourage hi-jack attempts.

80. In general, each reactor type will have a different fuel cycle making varying demands on enrichment, fabrication, and reprocessing services. For thermal breeders and/or advanced converters using thorium, mining and milling will produce concentrates of the oxide thoria,  $ThO_2$ . Like uranium, the thorium would be separated from its daughter products, and, like uranium, there are two isotopes, thorium-232 and thorium-228, which are of importance, though neither are fissile. The half-life of thorium-232 is of the order of  $10^{10}$  years, and it decays into thorium-228. But the half-life of thorium-228 and its daughters is extremely short, and within weeks, freshly milled thorium is again in equilibrium with its daughter products, which, in particular, include certain high-energy gamma emitters. Thus shielding of fresh fuel could be necessary. Of more importance, though, is the fact that spent thorium fuel, besides containing the fissile uranium-233, also contains a second uranium isotope, uranium-232 (160).

81. Uranium-232, although not affecting reactor performance and only constituting about 0.2 percent of the total uranium content in the spent thorium fuel, decays with a half-life of 72 years to thorium-228. Even if the concentration of uranium-232 in the initial thorium is only one part in a million, the effect of this short cut from uranium-232 into the natural thorium chain is to lead to gamma ray intensities about 200 times greater than those which occur in the natural chain. On chemically separating the spent fuel into thorium and uranium, and fission products, both the thorium and uranium become within days, because of thorium-228, lethal gamma emitters. The result is that subsequent fuel fabrication must proceed under remote control from shielded working areas. In practice, the spent fuel could be stored for a decade or more until most of the enhanced thorium-228 had decayed. In contrast, mixed oxide-plutonium fuels can be prepared in unshielded glove-boxes, the dangers coming from inhaling or ingesting dust rather than from direct radiation. New techniques using the sol-gel process, for which thoria is especially suited, could simplify the production of both types of fuel (160).

82. There are many possible fuel cycles, but in all cases the fission products will be little different, although concentrations of actinides could change. At present the fission products are discharged from the reprocessing cycle as a liquid, and present practice is to concentrate this waste and store it as a liquid in large stainless steel tanks in containments lined with stainless steel and shielded with concrete. The liquid in the tank is continuously cooled and may be transferred from one tank to another. There is continuous surveillance and monitoring.

83. Because they are more potentially easy to disperse, liquid wastes are more difficult to manage than solid. Thus in the long term *vitrification* of these wastes (that is, mixing with glass at a molecular level and solidifying) is proposed. The techniques are well understood, and the first commercial vitrification plant will be working this year at Marcoule in France. Solid wastes will be much easier to store and finally dispose of. It is already possible to provide storage for several decades, and even up to a century or more if need be. This is discussed further in chapter 9.

84. The fission waste from the reprocessing plant is called high-level waste. (If the "throw-away" option was adopted, the spent fuel would be the high-level waste.) This waste contains more than 99.9 percent of the non-volatile fission products. After reprocessing, and with the appropriate standards, it contains only 0.1–0.5 percent of the uranium and plutonium present in the spent fuel, but contains all the other actinides (99). In general the fission products are beta-gamma type emitters, and the actinides are alpha emitters.

85. Other wastes of the low and intermediate levels, and alpha wastes (which are solids with high concentrations of alpha emitters) also occur in reprocessing plants. The cladding hulls must be treated with as much respect as high-level waste. Gaseous and volatile products such as krypton-85, though not problematic at present, will need, with future increases, storage to permit decay before they can be released to the atmosphere. There are various developments under way.

86. A final aspect is that further types of problems in waste management arise when a reactor or a servicing plant is decommissioned. The technology exists, however, as members of this Royal Commission observed in visits to Oyster Creek in the United States, and Dounreay in Scotland. At Oyster Creek we discussed the results of decommissioning a power reactor, and at Dounreay we inspected the completely decontaminated core areas formerly used for reprocessing fast reactor fuel.

# THE STATUS OF NUCLEAR POWER

87. As of about 1977 the total world electrical generating capacity of nuclear plants was 95 GWe, equally divided between the United States and the rest of the world. The general situation, based on information given us by the AIF, was (163, 164):

Reactors			GWe
205 operable			 95
209 in construction			 189
109 on order			 110
181 planned			 188
704	Tot	al	582

For comparison, the IAEA gives as of 1 March 1977: 197 reactors with a total capacity of 88 GWe in operation and 367 reactors with a total capacity of 340 GWe under construction, ordered and planned (162). Apart from a difference in the time of reporting, the discrepancy between the AIF and IAEA figures appears to lie in different interpretations of what is and what is not "planned".

88. At present 19 countries run power-producing reactors. According to the AIF, 23 others have firm commitments (164). In terms of energy output, within OECD countries in 1976, the United States produced about 200 000 GWh, followed by Japan and Britain with each over 30 000, West Germany with about 25 000, and France, Canada, and Sweden with each from 15 000 to 20 000 (165). Nuclear power now provides about 4 percent of the world's electrical needs, and about 1 percent of its primary energy (15, 166). For the OECD countries, the corresponding figures are significantly higher at 8 percent and 2.4 percent respectively. At present LWRs, with a ratio of PWR to BWR of about 3 to 2, provide about 85 percent of the electrical energy produced by commercial plants, HWRs about 5 percent, and gas-cooled graphite-moderated, the rest (174).

89. In Japan, nuclear production of electricity more than doubled in 1976 (165). France had (according to the IAEA 1977 Report on Power Reactors) 21 PWRs under construction and 9 planned as of 1 March 1977. We were told of French Government plans to provide 60 percent of electricity needs by nuclear means by the year 1985, with a programme of 1 GWe every 2 months from 1979, up to a total of 40 GWe by 1985. Spain also has a comparably ambitious programme. At present it has built only three reactors, but it has nine under construction, and eight planned (162). By the year 2000, France hopes that its electrical supply system will be 90 percent nuclear, and Spain hopes for between 65–70 percent (164).

90. The Soviet Union had 27 reactors operating with a generating capacity of about 8 GWe (164). Only 3 percent of its electricity was supplied from nuclear sources in 1976–77, but a further 11–13 GWe is expected to be commissioned by 1980. It intends to mass produce 1 GWe units in a factory, at a rate of at least three to four a year from a production line (44, 164).

91. The total world electrical generating capacity of 95 GWe as of mid-1977, represented a 23 percent increase in one year. In general, although not often appreciated, the growth of nuclear power has been rapid. It should be noted that, on past trends, certain models of market penetration suggest that 50 percent of all electricity in OECD countries could come from nuclear sources by 1986 (174). This is, however, unlikely to happen. Over the past couple of years there has been a lull in ordering, especially in certain European countries and the United States. In many cases this has arisen in part from "environmental" pressures leading not only to a re-examination of existing licensing and regulatory procedures, but also to a complete re-examination of possible future developments. In other cases the absence of orders appears to be little more than a direct result of decreased electricity demand and of uncertainties about future economic growth. In the United States the situation for 1977 is summarised in the following licensing and order activity for January to August of that year (163):

Operating licences issued	 	3
Construction permits issued	 	10
	 	4
Orders placed	 	4
Letters of intent; options	 	0
Deferrals announced	 	23
Deferrals reinstated	 	4
Cancellations announced	 	4

In Britain, because of over capacity, no new reactor has been ordered since about 1970. However, approval has recently been given for the construction of two new AGRs, site work to start in 1980 and the plants to be operating about 1987. In Sweden, environmental concern has delayed work on a number of reactors already under construction.

92. In a press interview in Britain (September 1977) Sir John Hill, Chairman of the UKAEA, said that the case for nuclear power had always been based on three arguments. These were the increasing scarcity and cost of other fuels, the cheapness of nuclear electricity, and the acceptability of nuclear power from an environmental and human standpoint. Each of these had been challenged over the last 2 years (167).

93. The basic environmental and human concerns centre on waste management, proliferation, and safety of nuclear installations. We will now briefly identify the various general aspects of public concern. Detailed discussion of the more important problems is given in Part IV.

Cost

94. The AIF gave the following generating costs for electricity in the United States for 1976 (163):

Nuclear	 1.5c per kWh
Coal	 1.8c per kWh
Oil	 3.5c per kWh

with nuclear providing about 9.4 percent of the total electricity generated. In Britain for the same year electricity was generated by the Magnox stations at a cost of 0.62p per kWh. This is to be compared with the corresponding value of coal-fired and oil-fired plants of 1.08p per kWh (168). The British figures do not include capital repayments, but members of the Royal Commission were assured that similar differences existed even when such repayments were included. In England and Wales nuclear sources provide 12 percent of the electricity generated. In Canada similar advantages for nuclear generation are claimed. In 1976, 19 percent of Ontario Hydro's electricity was supplied by nuclear power (165).

95. Estimates in the Ford Foundation - MITRE report give nuclear an advantage comparable to that which exists at present in the United States, even for plants coming into operation in 1985 in certain regions. It has been claimed, however, that nuclear estimates do not reflect the true costs with especially research and development, and capital costs associated with certain fuel processes, being neglected. Members of the Royal Commission were assured that this is not so either in the United States or Britain. In Britain, for example, even services rendered by the Department of the Environment, the Health and Safety Executive (that is the Nuclear Installations Inspectorate), and other such organisations are charged to the generating utilities. It is difficult for us to judge the exact situation, and the best we feel we can do is give an indication of the relative scale of various operations, taking Britain as the example.

96. Although until recently no nuclear plant has been ordered since 1970 in Britain, the industry is still extremely active. There are two utilities both operating nuclear stations, the CEGB and the South of Scotland Electricity Board (SSEB). The CEGB, the larger, supplies electricity for England and Wales. It runs 137 stations, has a net generating capacity of 56 GW, and in 1976-77 supplied approximately 210 000 GWh. It runs eight Magnox stations with a total capacity of 4.6 GWe, one AGR of 1.3 GWe, and has three other AGRs of a total of 3.8 GWe under construction. The ordering of a thirteenth station, Sizewell B, an SGHWR of 2.6 GWe, has been deferred (161). The CEGB employs close to 61 000 people, about 2000 of whom work in research. Its sales to Area Boards (the equivalent of the supply authorities in New Zealand), and to direct consumers amounted in 1976-77 to £3100 million corresponding to an average charge of 1.5p per kWh. Its capital expenditure on fossil-fuelled plant for that year was £272 million, that on nuclear plant £92 million, and that on research £11 million (168).

97. The nuclear industry is based on two commercial companies, British Nuclear Fuels Limited (BNFL), and the Nuclear Power Company (NPC), as well as the Government research and development organisation, the UKAEA. BNFL is State-owned, and the NPC, the single supplier of commercial nuclear plants in Britain, is the wholly-owned subsidiary of the National Nuclear Corporation (NNC). The shareholders in the NNC are the General Electric Company Limited (GEC) which is privately owned, 30 percent; the UKAEA, 35 percent; and British Nuclear Associates (BNA) comprising a number of privately-owned engineering and construction firms, 35 percent.

98. The NPC employs about 2400 and is primarily concerned with the development, design, and construction of nuclear power plants. It is supported by its member organisations, GEC for example employing in all its activities over 200 000. Its present scale of activities may be partially measured in terms of the CEGB's £92 million capital expenditure on nuclear plant. It has, however, also been engaged in the examination of possible future thermal reactors for Britain, and is responsible for the design and development of the first British commercial fast reactor (CFR).

99. BNFL is wholly owned by the UKAEA. It operates a fabrication plant at Springfields, Lancashire; an enrichment plant at Capenhurst, Cheshire; and a reprocessing plant at Windscale, Cumbria. The company also owns and operates the Calder Hall plant at Windscale and a sister station, Chapelcross, in Dumfriesshire. It offers a complete service from mine to enrichment process, and its Windscale plant can reprocess at present 2500 tonnes of spent fuel a year. It has a number of foreign customers for all its services including fabrication and reprocessing. It has about 11 000 employees and its turnover is about £120 million a year. This can be compared with the CEGB's cost for nuclear fuel of about £80 million in 1976–77, and the CEGB is merely one of BNFL's customers.

100. Finally, the UKAEA employs about 13 000 and in 1976–77 its expenditure was £175 million of which 53 million was spent on fast breeder development, 18 million on safety, and more than 6.5 million on fusion. Including the SSEB, as well as the CEGB, it follows that Britian is investing the equivalent of about 4 percent of its electrical generating costs, including transmission to the Area Boards, on nuclear research and development. If these costs are not passed on to the utilities, they represent at present quite a significant subsidy on electricity produced by nuclear means. On the other hand, they are less than 0.1 percent of the British GNP, and this may well be regarded as an acceptable investment for the future.

#### Waste Management

101. Under this heading, reprocessing and final disposal are of considerable public concern. In the case of disposal the United States is committed to a demonstration of its feasibility by 1985, possible sites existing in Nevada and New Mexico (44). Burial will be in salt. Since, however, the United States has forgone, at least for the moment, the reprocessing option, any such demonstration must use spent fuel.

102. In Britain no attempt will be made until waste has been vitrified, although sites are at present being investigated. Hard rock disposal sites are being sought as part of an overall European programme in which clays and salt mines are also being considered. It will be towards the end of the 1980s before vitrification is operating commercially. The consensus is that it will be from 15 to 20 years before burial is adequately demonstrated.

103. To date the BNFL Windscale plant has reprocessed about 20 000 tonnes of fuel (170). Nearly all this has been of the Magnox type, with

corrosion problems restricting its cooling-pond storage time. There has been only a small amount of oxide fuels from thermal reactors reprocessed so far. Last year there was an inquiry held at Whitehaven into the extension of the Windscale facilities to include a large reprocessing plant for thermal oxide fuels. The Windscale inquiry was concerned with the establishment of a plant able to reprocess 1200 tonnes of oxide fuel a year. It would ultimately handle 500 tonnes a year for British thermal reactors, with spare capacity being sold to foreign customers (170). A vitrification plant would also be added to the site. A reprocessing plant for handling the entire PFR annual fuel loading (4.1 tonnes) is nearing completion at Dounreay.

104. A second thermal oxide plant is already in operation at Cap de la Hague in France. Japan is also developing a reprocessing plant to facilitate waste management but with American approval since enriched uranium from the United States is used. In the United States, President Carter withdrew support for the Allied General Nuclear Services plant at Barnwell, South Carolina. Of a capacity of about 1500 tonnes a year, this was to be used to recycle plutonium in thermal LWRs (12). The plant is essentially complete. For the United States, with its large indigenous resources of uranium, the economics of recycling are questionable at present costs (99). Coupled with this there have been environmental pressures to restrict the production of pure plutonium (by separation), and hence the United States has forgone (at least for the moment) the reprocessing option in waste management. It appears unlikely, however, that the "throw-away" option will be adopted as an immediate alternative, retrievable stores for spent fuel being preferred.

#### Proliferation

105. It is generally accepted that nuclear proliferation is a political problem to be solved by international agreements and understandings. However, it is thought by many that certain "technical fixes" may be possible which would greatly simplify the problem. Such "fixes" can range from finding a complete alternative to nuclear power, to finding nuclear alternatives to the uranium-plutonium fuel cycle itself. The simplest of the latter is the "throw-away" option in which plutonium is never separated from the spent fuel.

106. When it was recognised that the United States had adequate reserves of uranium, a number of advisory groups recommended that recycling, and development of the FBR, should be postponed until various alternatives were adequately investigated. As a result, in April of last year, President Carter as well as withdrawing support for the Barnwell reprocessing plant proposed that work on the Clinch River uranium-plutonium LMFBR should be stopped. Congress did not agree, and at the time of writing this report the state of the FBR and recycling in the United States is unclear. Nevertheless, President Carter ordered the Energy Research and Development Administration (ERDA) (now the Department of Energy) to find a better fuel cycle. This led to the "Nonproliferation Alternative Systems Assessment Program" which hopes to arrive at a conclusion by October 1978. President Carter also proposed that an International Fuel Cycle evaluation programme should be established, and this is under way. A promising cycle appears to be one involving thorium (160).

107. As already noted, in an FBR the thorium/uranium-233 cycle is less efficient than the uranium-plutonium cycle. Thus there would be an

overall loss in fuel utilisation, while thermal breeders at best are only likely to be self-sufficient. For this reason there is little enthusiasm to depart from the present proposed uranium-plutonium FBR in Britain, France, and Japan. As they have no significant indigenous reserves of uranium or thorium, only the uranium-plutonium FBR in the long run offers them a high degree of self-sufficiency in nuclear fuels.

108. Those advocating "proliferation-resistant" fuels see two advantages in thorium. First, the fissile material uranium-233 can be *denatured*, that is, de-enriched by uranium-238 to levels at which it could still be used as a reactor fuel but would be unsuitable for weapons. Plutonium can be similarly diluted as in mixed plutonium dioxide fuels, but true denaturing with a natural non-fissile isotope of plutonium is impossible since plutonium does not occur naturally. Thus, though plutonium may be separated from uranium-238 in oxide fuel mixtures by chemical means, separation of uranium-238 from uranium-238 requires genuine enrichment by diffusion or centrifuge methods—a harder and more expensive job. However, as pointed out in chapter 10, the extra cost may not be enough to deter the more ardent terrorist organisations.

109. The second point put forward by thorium cycle advocates is that the gamma radiation from the daughter products would at once discourage any hi-jack attempts on fuel systems. However, it has been claimed that uranium-plutonium fuels could be irradiated to achieve a similar aim.

110. Advocates make a third point. Because of the uranium-238 content of the denatured uranium-233 fuel, there would be significant amounts of plutonium in the spent fuel from the associated thorium cycle. In fact, there would be about 20 percent of that from the spent fuel of present LWRs (160). To cope with this, advocates of the denatured uranium-233 suggest that international fuel centres be set up to receive spent fuel and, after reprocessing, to export denatured uranium-233/thorium fuels, the extracted plutonium being burnt in FBRs within the fuel centre.

111. The merits of a thorium cycle of the type proposed are not obvious to us. It seems that international control, with irradiation before transport, would result in a similar level of security, no matter what the fuel. Nevertheless, we recognise the great importance of the present studies, and recommend that the results when available should be carefully appraised.

# Safety

112. Subject to there being adequate quality control in design and manufacture, and to the plant being operated by suitably trained staff, experts now believe that the safety of nuclear plants is no longer an issue. This does not mean that there is no scope for improvement, but that, compared with other activities, nuclear power is extremely safe. Of far greater concern is the safeness of other large industries which can pose risks to the public from 10 to 100 times greater.

113. For the public the question of safety in the nuclear industry reduces to one of radioactive emissions from nuclear power plant sites. It is generally accepted that in normal operation, at least in the short term, these do not represent a significant danger, although in the long term, improvements (such as the storage of krypton-85 in reprocessing plants) will be necessary. The question of safety therefore becomes a question of accidents.

114. Many studies have been carried out in a number of countries on the safety of different reactor types and of the various processing activities in the fuel cycle. For the recent Windscale inquiry, case studies considered the consequences of a plane crash into a plutonium store or into a highlevel waste storage tank, and the simple case of the loss of tank coolant. Those who made the studies concluded that for the location of the site, the consequences to the public were minor compared with the scale of the accident itself, and would lead at most to five delayed deaths. Even in accidents of this nature there is no chance of a bomb-like explosion. The danger to the public, as in other cases, comes from the release of radioactive substances. This does not mean to say that accidents involving criticality cannot occur.

115. If, by chance, sufficient fissile material should accumulate so that the total mass becomes critical, the magnitude of the resulting interaction would be limited, the material automatically blowing itself apart (that is *disassembling*). The danger would come from a sudden high flux of neutrons rather than from a physical explosion. The most likely place for this to occur is in a reprocessing plant, and considerable care is taken in the design of such plant to reduce the chance of an accident of this nature. We observed that warning devices are in continuous operation enabling the working area, at most a single building, to be immediately evacuated in the event of such an accident. In all types of establishments (military, research, etc.) about ten such accidents are known to have happened since the early 1940s. Nearly all of these were in the United States. Several workers were injured, and one worker was killed in each of the most serious accidents. No member of the public was ever at risk (171).

116. The real danger in nuclear power activities is that a normal type of industrial accident or explosion, or natural catastrophe, could lead to the escape of large amounts of radioactive material. There may be many accidents in which there is no release, and neither operating staff nor public are put at risk.

117. All reactor types have inherent safety features, some more than others. For example, some thermal reactors have low, and others high core power densities. To make all types equally safe seems to be simply a question of where and how the capital costs are distributed between the reactor proper and the emergency systems. As an example of this, we note various studies made on the safety of LWRs. In 1975 a report was published on this subject in the United States. The study, using a method of probabilistic-risk assessment, was made by Professor N. Rasmussen of the Massachusetts Institute of Technology. It is sometimes referred to as Wash-1400; we term it the Rasmussen report. It concluded that the risk was extremely low. This report attracted considerable criticism, partly because of the method used, but primarily because of some of the input data, and the neglect of certain fault conditions. All these aspects are discussed in greater detail in chapter 12.

118. In 1976–77 the Nuclear Installations Inspectorate of the British Health and Safety Executive (NII) carried out an independent study of the safety of the PWR system, and came to conclusions similar to those of the Rasmussen report. In a report to the British Secretary of State for Energy in July 1977 the NII stated:

The Inspectorate consider that there is no fundamental reason for regarding safety as an obstacle to the selection of a Pressurised Water Reactor for commercial electricity generation in Britain.

and went on to say:

Although there are some safety aspects about which present information and investigations are insufficient to allow final conclusions to be reached, and some areas where more work would lead to greater confidence, the Inspectorate are satisfied that these issues are not such as to prejudice an immediate decision in principle about the suitability of the PWR for commercial use in Britain (172).

This is of considerable significance, as up to the present Britain has operated commercially only gas-cooled graphite-moderated reactors of extremely low core power densities.

119. In the United States there is another probability-risk assessment study being done at present on the HTGR. Although a final assessment has still to be made, the study group concluded in a recent paper:

The HTGR has worthwhile design options that should be considered since the reference power plant appears to pose a low risk to public safety. The low risk may allow additional benefits to be realised with the HTGR, including siting flexibility in densely populated areas, low potential damage to be covered by insurance, and reduced evacuation requirements (173).

120. In Britain new AGR plants are already being sited close to centres of population and hence the implication of the NII study for the PWR is that all reactor types at present in commercial use, if not already safe, can be made safe enough. In introducing the concept of "safe enough", we are conscious of the concern at present being shown in other large industries. We were informed by UKAEA safety experts, who are now actively engaged in many of the studies at present being made, that many large industries pose risks to the British public from 10 to 100 times greater than do the nuclear, and that at least 100 such establishments should be licensed as nuclear are. The present aim is to introduce existing nuclear standards into these industries. The industries involved with the transport and storage of chemicals are of major concern. It was claimed that the consequences of a "catastrophic" accident in a large chlorine storage plant could lead to 50 000 deaths, compared with the 10 000 (including delayed) deaths that could result from a fast reactor accident of comparable scale. The British Friends of the Earth expressed a similar concern to members of our Royal Commission about these large industries, and once the nuclear problem is resolved, intend to take the matter up.

121. The British Government in late 1977 announced that it would hold an inquiry into the fast reactor, focusing interest in reactor safety on the FBR. The NII had in late 1976 prepared a report on the safety of FBRs for the Secretary of Energy. It also contained answers to many questions on reactor safety generally put to the NII by the British Friends of the Earth, and, as well, a statement of the overall policy of the British Health and Safety Executive which is responsible for all safety matters (including nuclear) in all industries.

122. There is no such concept as absolute safety, there is always risk. The NII report states succinctly how they cope with this situation:

No human activity is entirely free from features that are detrimental to health or involve risks to life, and it is never possible to be sure that every eventuality has been covered by safety precautions. The basic policy of the Health and Safety Commission is to eliminate these ill effects so far as is reasonably practicable. In some cases, where risks would otherwise be high, absolute duties and absolute requirements are imposed. These may take the form of quantitative limits or specified design requirements and have to be met, regardless of cost. These absolute duties and requirements do not eliminate risks completely, and for this reason, they do not remove the further statutory duty to achieve even safer conditions whenever and wherever this is "reasonably practicable" taking account of known technology and costs. This policy is applied widely, for example in such diverse fields as the control of toxic substances, the limitation of the release of harmful or noxious wastes to atmosphere and protection against ionising radiation (171).

# FUTURE GROWTH

123. The growth of nuclear power will depend on a number of factors including public acceptability, the demand for electricity, fuel supplies including services, oil supplies, etc. The technology for such growth already exists; further technological innovation may merely make it more acceptable. Certain developments such as the introduction of a worth-while thorium cycle, sufficiently short doubling times for FBRs, the disposal of high-level waste will require time—longer than most would wish—but given public approval there is little doubt that these will come about.

124. After the oil crisis of 1973–74 demand for electricity levelled out and in certain cases decreased, but now electricity consumption is once again growing in most countries. In the United States in 1974, the growth rate was 0.2 percent per annum, and in 1975 and 1976, 2.6 and 6.2 percent respectively. However, it is not expected to return to the 1948–73 figure of 7.8 percent per annum; 5.3–5.8 percent is anticipated as more likely (163). A similar trend was observed in Canada, where we were informed by the Quebec Minister of Energy that rates of increase in consumption in the province had gone from 1 percent per annum in 1975 to 10 percent and 12 percent in the following 2 years. Likewise in Europe, after significant drops, rates of growth are again increasing. But in Britain over the next few years future growth is expected to be only between 3 and 4 percent per annum at most, and in France a little over 4 percent is planned. Sweden will try to restrain growth below a rate of 6 percent per annum till 1985 in the hope that lower growth rates will be realised after that date.

125. At the World Energy Conference meeting in Istanbul in September 1977, average annual growth in electricity demand from 1972 to the year 2020 was estimated at 4.2 percent per annum for OECD countries, and 5.1 percent for the world as a whole (15). Two different groups also gave estimates for world nuclear power growth for the same period:

Year

GWe

		H	Estimate 1 (15)	Estimate 2 (166)
1985	 		303	
2000	 		1543	1300-1650
2020			5033	3200-4300

During the same period electricity's share of the demand for secondary energy would rise from a present world value of 8 percent to nearly 20 percent, with nuclear power providing about 45 percent of this by the year 2000, and between 50 and 60 percent by 2020 (15, 166). These figures are in reasonable agreement with other estimates that have been drawn to our attention.

126. An immediate reaction to such estimates is that, with each of the present type of commercial reactors operating on a "once-through" uranium cycle needing approximately 5000 tonnes per GWe throughout its life, the known recoverable resources of uranium (about 4 million tonnes) would be fully committed by the early 1990s. Since advanced

reactor systems such as FBRs and those employing a thorium cycle are unlikely to be introduced in any numbers before the year 2000, further discoveries of uranium are essential.

127. However, known resources are merely a measure of the effort of exploration to the present, which has resulted in the greater part of them being located in North America (see chapter 3). There is, therefore, little doubt that the world's total recoverable resource is considerably greater than 4 million tonnes, and, as pointed out in the preceding chapter, the real problems are those of annual demand, and the throughput of associated fuel services. Because of this, scenario sets have been developed, for example, that presented at the 1977 World Energy Conference meeting (15), and that recently published by the OECD Nuclear Energy Agency (174).

128. The object of such scenarios is to estimate, for a particular growth pattern, annual, cumulative, and committed fuel requirements for any given year, and to determine likely demand on all aspects of the fuel cycle. Exploration and mining needs especially are assessed, and the size of the necessary enrichment, fabrication, reprocessing, storage, and disposal services estimated. The scenarios are defined in terms of various reactor strategies; that is, LWRs only, LWRs plus plutonium recycle, LWRs plus FBRs, LWRs plus HWRs (thorium cycle) plus FBRs, etc. The problem is complicated by possible policy decisions, the times at which advanced reactors may be introduced, the doubling times of FBRs, and so on. Nevertheless, they give instructive results. For example, for the situation presented at the World Energy Conference meeting (15), the OECD uranium needs for the year 2020 were estimated to be:

Reactor Strategy	Annual Demand 10 <sup>5</sup> tonnes	Cumulative Requirements 10 <sup>6</sup> tonnes	Commitment 10 <sup>6</sup> tonnes
LWR (no recycle) LWR + FBR (10-year doubl-	4.2	7.8	13
ing times) LWR + FBR (24-year doubl-	0.8	4.6	5.3
ing times)	1.7	5.3	7

It was assumed that the breeders were introduced in 1993 in North America, and 1987 in Western Europe, the LWRs providing the initial inventories for the FBRs. Surprisingly, there is not a great difference between the cumulative requirements, although there is a very significant difference in annual demand. In fact, within another 10 to 20 years the latter would become negligible for the FBR case with a 10-year doubling time. These results illustrate present differences between the United States and European philosophies of the FBR. If there are adequate indigenous resources and the annual demand can be met, and because the cumulative needs for different strategies do not greatly differ in the middle term, the decision if and when to introduce the FBR can be postponed for many years. On the other hand, if there are no indigenous resources and the aim is to become highly self-sufficient in fuel supplies, the strategy in which the annual demand is a minimum would become attractive.

129. Once the FBR is introduced the magnitude of the resource ceases to be of concern in the long term. Even in the short term, it is of no great importance either, the restricting factors being the availability of supplies and services on the required time scale. In fact, those presenting these

scenarios conclude that over the time period considered "unprecedented levels of international co-operation" will be needed to meet the demands that could be placed on the uranium fuel supply industry.

130. The actual reactor strategy ultimately adopted will to a large extent be determined by public acceptability. In this regard, assuming that the question of safety is resolved, and that the necessary international co-operation indirectly solves the proliferation problem, there is still the question of waste disposal. It has been suggested that the introduction of fusion as distinct from fission reactors could go a long way towards solving the problem of waste disposal.

#### Fusion Reactors

131. In nuclear fusion, light atoms join together to form heavier ones, and in the process release heat, again in the form of kinetic energy of the reaction products. For example, a collection of interacting deuterium atoms (deuterium being a heavy isotope of hydrogen) can, through a series of interactions, lead to helium-4, the naturally occurring isotope of helium, plus neutrons and protons. The energy released appears as kinetic energy of helium-4 and the other particles, but unlike the fission case, there is no chain reaction.

132. For reactions to occur at a rate at which there is a useful energy output, it is necessary to raise the temperature of the deuterium gas to well over one hundred million degrees, over 10 times greater than the temperature in the centre of the sun. From such a hot gas there are large radiation losses, but once above a certain temperature sufficient heat is released in the fusion reactions to compensate for these. The gas then essentially burns. In very simplistic terms the generation of electricity by nuclear fusion can be summarised thus. A "match" is used to "ignite" the gas which can then "burn" at temperatures greater than several hundred million degrees in a "furnace" from which heat can be extracted to produce electricity through a conventional steam cycle. It may also ultimately be possible to convert the heat directly to electricity without the need of a steam cycle. The required technology for doing this is complex. Nevertheless, if it can be done the rewards are great. Only about a hundred or so kilograms of deuterium would be required per annum for a 1 GWe station and the reaction product is inert non-radioactive helium.

133. Deuterium is a naturally occurring isotope of hydrogen. In every 10 000 litres of water there is about 1 litre of heavy water, and more than adequate quantities can be extracted at negligible costs per unit of potential nuclear energy. The total quantity in the oceans is so great that the Fox report classed fusion reactors in with renewable resources (10). Unfortunately, the problems associated with a straightforward deuterium fusion reactor appear to be, at least for the moment, insurmountable. There is an alternative in which the reacting gas, instead of consisting solely of deuterium, consists of a mixture of deuterium and tritium, the third isotope of hydrogen. With such a mixture, the requirements for success are reduced by almost a factor of 100, although a high temperature of about one hundred million degrees is still necessary. The final reaction product is still helium, but with more neutrons of significantly higher energy being released.

134. Tritium does not occur naturally and must therefore be "bred". This is done by surrounding the reacting volume with a blanket of "fertile" lithium, the neutrons released in the fusion reactions interacting with the lithium to produce tritium and, incidentally, releasing more energy. For a 1 GWe reactor about 260 kg of deuterium and 440 kg of lithium are needed a year, although a large lithium inventory (that is, the blanket) is also needed (103). Tritium is radioactive with a half-life of 12 years, emitting soft beta rays. In a 1 GWe reactor the inventory would correspond to about 400 kCi. Furthermore, as an isotope of hydrogen, it is a gas. Nevertheless, it is believed that releases, accidental or otherwise, could be adequately controlled, and the 400 kCi in such a reactor is to be compared with the 10 000 MCi in the core of a fission reactor (103).

135. There are many lines of research and development at present being pursued, including lasers as the "match", and magnetic confinement methods in which electrical methods are used to provide the initial heating. Major research in this area started in the late 1940s and early 1950s. It is hoped to demonstrate the feasibility of such reactors within the next few years. Machines are being built for this purpose at a cost of over \$200 million each in the United States, Russia, and Britain, the last being a joint European project. If such experiments are successful (and there is every reason to believe that they will be), it is planned to have prototype reactors working by the end of the century.

136. Some of our members visited major laboratories in this field in the United States and Britain, and spoke to many people on the prospects of fusion power. The consensus is that, at the present rate of development, it will be at least 2020 before plant of the type required by utilities is likely to be in commercial operation. There are many technical problems to be solved, and, although earlier operating dates are conceivable, they could probably be achieved only at the expense of reasonably priced electricity.

137. Although fusion reactors appear to have a number of advantages over fission reactors, they do have problems of their own. Fuel costs will be negligible, but capital costs will be high. Furthermore, there will be high fluxes of high energy neutrons, and, although the lithium blanket will absorb these and act as a first biological shield, the induced radioactivity within the blanket and core of the reactor will make maintenance extremely difficult. There will be radioactive wastes, but of a different kind, and provided appropriate materials can be used for the enclosures to the reacting volume, the half-lives should be short, leading to the need to isolate the wastes from the biosphere for periods of less than a life-time rather than for 10 000 to 100 000 years.

138. In such a short summary we have hardly done justice to the potential importance of fusion, which in the long term could lead to solving the world's energy needs once and for all. We have taken the attitude that fusion is somewhat beyond our terms of reference because of the anticipated time-scales. Nevertheless, we believe that fusion developments should be closely followed in the hope that there will be more rapid progress.

# Chapter 5. PUBLIC ACCEPTABILITY

## INTRODUCTION

1. From the time of the early scientific experiments, there were hopes that energy from nuclear fission could be harnessed to serve mankind. But its first overwhelming use was in weaponry, so its further development was shrouded in secrecy, a secrecy made statutory in the United States by the Atomic Energy Act 1946.

2. In 1953 President Eisenhower delivered a major address at the United Nations, proposing a programme of "Atoms for Peace" and shortly after, a new United States Atomic Energy Act declassified much and various information. Many of those to whom we talked overseas recalled the early enthusiasm for the new technology which was believed to promise a safe, economical, and abundant source of energy. The general public seemed either to share this optimism, or to be content to dismiss nuclear power as an abtruse subject, best left to scientists and engineers to grapple with.

3. As the number of countries with nuclear power plants has grown (a growth coinciding with a world-wide upsurge of environmental concern) so have the writings for and against nuclear power and the demands for public involvement in power planning. Some critics have seen nuclear power as a focal point for discussing the wider issues of energy production and consumption and their effects on society. We have already considered this in chapter 3. We are concerned, here, with public perception of nuclear power itself, its risks and its benefits. On these issues there are such wide differences of opinion, even among eminent scientists, that a major American study says in its foreword:

Where optimists see a front door to unlimited low-cost energy, pessimists see a back door to world-wide nuclear calamity, and neither perception is wholly unfounded. For more than thirty years both promise and menace have been strongly argued, and in the early 1970s the urgency of the debate was intensified as a consequence of heightened concern for energy supply, environmental hazard, and nuclear proliferation (12).

We do not intend to recount the history of the debate—that has been done by others (for example 111, especially its appendix C). We shall confine ourselves to what we observed, and discussed with many people, in North America and Europe, and to the evidence given us about public opinion in New Zealand.

#### UNITED STATES

4. The United States has a well developed nuclear industry based on LWRs for both the domestic and export markets. The nuclear industry, and the debate about it, are both well documented. Several States have held "initiatives" (or referenda) which give some indication of the public's opinion of nuclear power. Although the issues put to voters were more narrowly concerned with placing stringent restrictions on constructing and operating nuclear power plants, the vote seemed to have been widely regarded as one for or against nuclear power itself. Large sums of money were spent on advertising. All the initiatives were defeated, and this was seen as a vote in favour of nuclear power (usually by about two to one).

5. The California Energy Resources Conservation and Development Commission (CERCDC) was set up in 1974 as an agency of the State government to reduce the exponential growth of electricity. Those of us who visited northern California met three of the five commissioners at Sacramento, and received much documentation on the work the CERCDC has already done. We met, too, some of the legislators and scientists, and were impressed by the effort being put into improving energy conservation.

6. In 1976 California prevented by law the construction of any more nuclear plants until the following conditions were met:

- -The CERCDC and the legislature determine that the "United States through its authorized agency has approved and there exists a demonstrated technology or means for the disposal of high-level nuclear waste."
- -The CERCDC and the legislature determine that the "United States through its authorized agency has identified and approved, and there exists a technology for the construction and operation of, nuclear fuel rod reprocessing plants."
- -The CERCDC has "undertaken and completed a study of the necessity for, and effectiveness and economic feasibility of, undergrounding and berm containment of nuclear reactors" and has held public hearings to determine whether nuclear reactors should be required to be sited underground or contained by berms (143).

7. In the legislation, "technology or means for the disposal of high-level nuclear waste" is defined as meaning:

a method for the permanent and terminal disposition of high-level nuclear waste. It shall not necessarily require that facilities for the application of such technology and/or means be available at the time the commission makes its findings. Such disposition shall not necessarily preclude the possibility of an approved process for retrieval of such waste.

However, it appeared to us that there were already difficulties over the interpretation of this definition.

8. In the United States we talked to representatives of the nuclear industry, the power utilities, the regulatory authority, scientists, environmental groups, and legislators. Both sides of the nuclear debate claimed to be receiving increasing public support, and contended that disseminating factual information to the public would consolidate their own position. We had an interesting meeting with Dr Alvin M. Weinberg, Director of the Institute for Energy Analysis, Oak Ridge, Tennessee. He had been one of the pioneers of nuclear power, but he was not now so optimistic because of antagonism to it. By means of what he calls a "Peace Treaty" he was trying to persuade anti-nuclear groups to go along with his aim for an acceptable nuclear future. He was very concerned about the opposition and felt that, if the nuclear industry could not satisfy those who honestly consider nuclear power is an abomination, it may lose out altogether.

9. Anti-nuclear groups were seeking a moratorium to allow the development of alternatives which stress conservation. They claimed some success, particularly with respect to President Carter's policy statement of April, 1977—success mixed with some disillusionment as it would seem that it was merely a "holding" statement to give more time in which to try to solve problems of proliferation and to further examine reprocessing.

10. Chapter 4 has already noted that the extensive building of nuclear power plants in the 1960s has been followed by a comparative lull, arising (as was suggested by legal consultants to the industry) not primarily from concern about the safeness of nuclear power, but from such factors as greater energy conservation after the oil embargo, economic recession, slowing population and economic growths, and uncertainties of politics and costs. The long licensing period was blamed for delay in ordering new plants. The length of this period comes partly from the complexity of the United States licensing procedure, and partly from the amount of public involvement in the hearings. The Administration is expected to introduce a Bill into Congress in 1978 to codify and simplify siting and licensing of nuclear power projects. In late 1977 the Deputy Secretary for Energy warned the AIF that the nuclear industry must change its own approach to licensing procedures, making an earlier start on the process by standardising design and by using sites which had been selected and approved in advance. The industry took this to mean that he did not expect to see any major changes in the NRC approach to licensing (144).

11. In May 1977, Westinghouse made a survey of the attitudes of the American people towards nuclear power based on in-depth, personal interviews of 2400 representative adults in their own homes by professionally-trained interviewers. This survey sought to find out what Americans knew about the energy situation today in the light of President Carter's initiative, and perhaps more importantly, what they wanted done. There were three main conclusions:

- —President Carter's announcement of an energy program and the surrounding publicity have massively increased American concern with energy issues. It now ranks first with the American people.
- -Support for all solutions, even when they contradict each other, has increased. Americans are more willing today than they were a few months ago to pay the costs and take the risks involved in various solutions.
- —An increased majority of Americans today support the development of nuclear power. While they don't have much information about more complex issues, they back both the reprocessing of nuclear fuel and the development of a demonstration breeder reactor (145).

12. The Carter National Energy Plan will lead ultimately to an upsurge in the building of nuclear power plants. Although a move to more advanced technologies such as the fast breeder plants may be delayed, the Plan states that "because there is no practicable alternative the United States will need to use more light-water reactors to help meet its energy needs" (146).

13. Most people living near nuclear stations seem to be no more concerned than the millions of people living in San Francisco for which a large earthquake is predicted before the end of the century. We were told that over 70 percent of the people living near to the San Onofre plant favoured a nuclear programme.

#### CANADA

14. Nuclear power plants have generally been accepted in Canada. We were referred to a research report *Nuclear Power and the Canadian Public*. The overview to this report states:

The study was designed to assess levels of public knowledge, perception and attitudes toward the use of nuclear power in producing electricity in Canada. Members of the population aged 18 years and over were scientifically selected from five regions across the country. Personal in-home interviews were carried out with over 2100 adults during March and April, 1976 (147).

The survey was the first to study Canadian public attitudes towards nuclear power at a national level. For most Canadians, energy problems ranked beneath their main present concern, inflation, but were expected to increase greatly in significance in the next 5 years.

15. The survey found that 44 percent of Canadians were uninformed about using nuclear power to produce electricity. The questions were directed only to the "informed" 56 percent of the population, as it would have been unfair to ask specific nuclear-related questions of "uninformed" people. Some results were: on opinions about the use of nuclear power for generating electricity—21 percent were opposed, and 68 percent in favour; on safety, opinion was somewhat divided—56 percent believed nuclear power plants safe, and 39 percent believed them unsafe; and on being asked to consider the sum of their knowledge and opinions to decide whether nuclear power was *worth* the risks or *not worth* the risks—about 56 percent said it was, and 20 percent said it was not, worth the risks, and 24 percent were undecided. Thus, though nuclear power seems to be a social issue of debate in Canada today, very few of the public are active either in opposing or supporting it.

16. On the building of nuclear power plants, 68 percent were in favour, 63 percent were in favour of having them in their province, and 40 percent were in favour of having them in their local area. In reply to another question, many people preferred rural locations (47 percent), or remote (30 percent).

17. Each of the 2100 sample was asked what kind of information about nuclear power was needed. Most responses were "tell all". More specific requests included information on safety and risks, on waste disposal, and on the way nuclear power is used to generate electricity. It is interesting to note that when the sample was asked to rank nine sources of information about nuclear power on a scale from "very reliable" to "very unreliable", the results indicated that scientists were viewed as the most reliable overall. We quote the full table from the research report:

Source of Inform	ation		"Very reliable" or "reliable" %	"Very unreliable" or "unreliable" %
1. Atomic Energy Cont	rol Board		65	12
2. Environmental conse	ervation gro	oups	57	21
3. Federal Minister of	f Energy,	Mines		
and Resources			62	19
4. Newspaper reports			48	32
5. Provincial Ministry			61	21
6. Members of Provinci	al Parliam	ents	43	34
7. Scientists		01905	74	11
8. Television news			67	16
9. Electric utility			58	23

Thus, if a nuclear plant was planned for a locality, Canadians felt that technical experts, the Provincial Government, and the general public should be the main ones to participate in a decision on the site.

18. The same group between April and July 1976 also studied 203 Canadian policy-makers. We were particularly interested in this study's comparison of the views of politicians, civil servants, academics, and environmentalists with those of businessmen—a group conspicuously

lacking among those who took part in our inquiry. The report showed that environmentalists knew more of nuclear power than did the other groups. The businessmen consistently showed most support for nuclear power, for example the summary of the study report states:

A more general question about the construction of nuclear generating facilities in Canada reveals that 97 percent of the businessmen, 85 percent of the civil servants, 75 percent of the politicians, 59 percent of the academics, but only 5 percent of the environmentalists express support or qualified support for nuclear power. In the general population 71 percent support nuclear power (157).

#### BRITAIN

19. Nuclear plants have been operating in Britain since 1956, being welcomed by the public as a rapid and successful development of a technology—an achievement of which the nation could be proud. In England the Secretary of State can arrange for a public hearing when a nuclear construction site is being considered. During our visit to the Nuclear Installations Inspectorate (NII) we were told that hearings had been held in most cases, and that the objections raised had been concerned with general issues of loss of amenity and had not been specific to nuclear power. When construction was planned for the AGRs at present being built at Hartlepool and Heysham, there was so little public concern about the possible dangers of nuclear reactors that it was not thought necessary to arrange public inquiries. It is interesting that these two stations, in the north of England, were chosen as the first two "near-urban" sites (103).

20. As there had been no applications for construction licences for new nuclear power stations since the 1960s, there had been no local hearings at which opinions could be expressed. Early in 1974 a decision of the standing Royal Commission on Environmental Pollution to study the environmental problems of a greatly expanded nuclear power programme led to the Flowers report, which extended public knowledge of nuclear issues.

21. The inquiry at Whitehaven into the proposed extension of the Windscale reprocessing plant, concurrent with our own inquiry, has given a forum for the public debate in Britain of many of the energy issues prominent in so many of the submissions made to us. While we were in Britain the proceedings of the Windscale inquiry were being reported daily in the press, and many of those to whom we talked let us have their submissions prepared for that inquiry.

22. In chapter 9 we refer in detail to the local liaison committees set up by the CEGB and to meeting members of these committees at three nuclear power stations. A liaison committee is set up when construction begins, meets with senior station staff at least once a year, and is shown the reports of tests taken by the Department for the Environment. A committee is even more valuable as a direct link between the local authorities, the local people, and the power station. Inquiries, complaints, and misgivings can be, and are, expressed to its members. CEGB officials told us that they have no doubts about the acceptability of their nuclear plants at the local level, and our observations support this claim. They added, however, that they do not consider that they have been able to attain the same level of public acceptability of nuclear technology on a national scale, although they have adopted a policy of giving information and entering into debate. They do not consider that opposition to nuclear power has increased greatly in Britain. 23. In the past, organisations have been able to arrange visits to CEGB power stations and the general public is now being given the chance to visit stations on occasional open days. Immediately before our own visit, Hinkley Point station had held open days on two weekends with about 26 000 visitors moving through the station and showing a lively interest in its operation.

24. In London we heard the other side of the national debate from representatives of the Friends of the Earth, Dr P. Chapman of the Open University, Mr G. Leach of the International Institute for the Environment and Development, and Dr J. Davoll of the Conservation Society. Although their emphases vary, all these organisations contend that energy questions should be approached by analysing demand, whereas they see official planning as being preoccupied with energy supply and the expansion of generating capacity. They consider that energy conservation, better matching of energy type to end-use, and the development of renewable energy resources would provide better employment opportunities than would any kind of large centralised power plant. We found that many in these groups share with some American organisations an opposition to large power developments in general; and, though they consider that the various dangers of nuclear power are under-stated by its proponents, they acknowledge that other forms of power generation also have drawbacks as yet not fully investigated. Though they would not concede that nuclear power is inevitable in any country, most do not show intransigent opposition to the present level of nuclear industry in their own countries, seeming to regard it as an established, if to them undesirable, fact.

25. An independent national research survey commissioned in 1977 by New Society from the Opinion Research Centre produced some interesting results (148). It was based on a representative quota sample of 1081 adults, aged 18 and over, interviewed throughout Britain between 11 and 14 March, 1977. It showed a guarded approval for nuclear power; or at least a stoic acceptance. Most people thought that nuclear power was there to stay. Nearly two-thirds would accept a nuclear power station built within 10 miles of their homes. Seventy percent said they would trust the opinions of scientists the most. Only 5 percent would most trust newspapers and television reports, and 4 percent, the Government. A 70 percent majority also considered nuclear plants reasonably safe. But most people wanted to keep all options open. The public debates held on this nuclear question have obviously done little to educate the public. The "Don't knows" quite often held the balance of opinion. The survey found that women were more uneasy about nuclear power than men, an observation supported by our conversations with individual women, and with representatives of national councils of women in North America and Britain.

#### OTHER EUROPEAN COUNTRIES

#### Austria

26. The first nuclear power station in Austria was begun in 1971 but, soon after, public opposition hardened, as it had in West Germany. The Government then decided not to continue with its nuclear programme but to set up a public debate and to keep the present station out of operation until the reports from this debate had been discussed in Parliament and a vote taken. Thus, because of community antipathy the nuclear programme came to a standstill.

#### France

27. It would seem that French people in general had accepted the nuclear fission programme, but found the FBR programme something new and to be suspected. Most of the protests within France have been supported by foreigners, but, because there had not been any provision for any form of public debate, a home grown attitude of protest to the nuclear programme had begun to appear. Government appreciation of the need for good public relations is now leading to improved consultation—with all Ministers concerned, with local bodies, etc., and through the media. As a result the Government feels that there is more public understanding than in most other countries.

#### Sweden

28. Sweden, with a lack of fossil fuels, has developed substantial hydro resources and also relies heavily on imported oil. The main party in the present coalition was elected on a policy that no nuclear power stations over and above the five at present operating should be commissioned. An energy research and development commission was set up to formulate a new draft energy policy for parliamentary discussion in 1978. It was asked to examine and evaluate safety techniques and the environmental effects of nuclear power, as well as the management of radioactive wastes. Money was made available for research into using waste heat and developing renewable energy sources. Attempts are also being made to limit the growth of total energy consumption to 2 percent a year up to 1985, with an electricity increase of no more than 6 percent a year.

29. However, it was strongly held that the present Prime Minister would have to change his anti-nuclear stance and continue the nuclear programme to avert a growing energy production gap after 1985. In early 1978 two more nuclear power stations were approved.

#### Switzerland

30. Here also anti-nuclear opposition has appeared after an early enthusiasm and after the setting up of two nuclear power plants with a third almost built. A protest "sit-in" has led to one proposed site being abandoned. Public opinion polls have shown that about 50 percent of Swiss people support nuclear power, with the rest being divided between those who oppose it and those who are undecided.

31. Members of the Swiss Association for Atomic Energy linked the opposition to nuclear power with the increasing emphasis on promoting limited population growth and limited economic expansion, with the focus being on nuclear power, using as arguments safety, and the link with nuclear weapons. Opponents of nuclear power have demanded a 4-year moratorium, and a parliamentary commission has been set up to study this proposal. There is also an initiative which, if proceeded with, will lead to a referendum. While the proposed provisions for public acceptance of a new nuclear plant might not be completely impossible to meet, they would make any future expansion of nuclear power in Switzerland extremely doubtful. It must be noted that, in Switzerland, as in Scotland, public pressure has prevented drilling holes in rock as a preliminary investigation to find sites which might be suitable for the disposal of nuclear waste.

#### The Phillips Study (1975)

32. The only scientific sampling of national public opinion on nuclear power appears as a small part of a study of household attitudes to energy use and conservation made by Dr P. Phillips. This was a postal survey of a sample of 17 500 New Zealand households returning a 58.8 percent response rate. The questionnaire included the following item:

Power Generation: A new power plant is planned in your area. A coal plant (a) and a nuclear plant (b) would produce power for roughly the same cost, but the coal plant would cause air pollution and there could be problems with disposing of the radioactive nuclear wastes. An oil fired plant (c) could be built which would have less impact on the environment but costs would be 50% higher and the fuel oil would have to be imported. I would recommend the building of (a) (b) (c) (circle one).

From the response to this item the report concluded:

In the choice between power generation options, nuclear power was selected by 24% of respondents which placed it marginally behind oil with 24.7% and a poor third to coal with 45%. Support for the nuclear option varied between subgroups within the sample but in no case rose above 35%. In general terms, most support came from the highly qualified, those with high socio-economic status and the high income groups. There was also a distinct difference between men and women with the latter markedly less in favour of nuclear power.

33. In response to two of 33 specific statements included in the survey to ascertain respondents' attitudes on a five-point scale, the most frequently endorsed answer was "undecided" when asked to comment on the statement that "Nuclear power will give us a clean, cheap, limitless source of energy". The second most popular was "disagree". To the statement "Nuclear power is completely safe", the popular response was "disagree", and the second choice was "undecided".

34. A parallel survey, using the same questionnaire on a sample of 500 members of the New Zealand Institution of Engineers, showed that:

When presented with the same choice members . . . also placed coal first but were much more favourably disposed towards nuclear power than the general sample with almost twice as many selecting the nuclear option.

#### The Ericksen Study (1975)

35. Another study was put before us by Dr N. J. Ericksen (150). It dealt comprehensively with the subject, but is based on a sample of only 84 persons in Birkenhead and on 67 influential members of the Birkenhead community. It was intended only as a pilot or preliminary test study. Resources did not allow a comprehensive study to be made. Although the significance of the study as a measure of New Zealand public opinion is thus reduced, its thoroughness and depth gives it much interest. We appreciated Dr Ericksen's submitting it to us and appearing in person to discuss its findings.

36. From the responses to three questions designed to test attitudes to nuclear power at three different levels, the sample of 84 divided into three distinct groups. Most, 56 people (67 percent), opposed nuclear power as a source of electrical energy; and of these 56 people, 82 percent were strongly opposed to nuclear power. Of the 21 people (25 percent) who supported nuclear power, only 14 percent indicated strong support. The remaining 8 percent of the sample were neutral in outlook. The survey was designed to find out about beliefs and the desired participation in the decisions about nuclear power, as well as about attitudes. The opponents

of nuclear power were found to be stronger in their opposition than the minority was in its support.

37. The survey of Birkenhead community influentials found a like proportion opposed to nuclear power, which again showed greater strength in its opposition. Safety factors (waste disposal and radiation) were the reasons most often given. A majority would be willing to take part in passive activities such as signing a petition, but fewer would organise or join a rally. A follow-up survey 16 months later found the same division of opinion on nuclear power with intensified attitudes and an increased desire for more governmental openness in nuclear planning. Evaluation of changing attitudes from September 1975 to February 1977 is of considerable interest, but unfortunately the sample by this time was so small that we cannot give a great deal of weight to any deductions from it.

38. This widespread questioning of whether nuclear power is suitable to New Zealand was also shown by the number of people and organisations who agitated for a public inquiry. Chapter 1 describes how our Commission arose from an undertaking to hold a public inquiry given in the election manifesto of the present Government. The FFGNP have stated that the certainty of a Royal Commission modified their own earlier intention to invite written submissions from the public (4). During our inquiry many have remarked that New Zealand is in an unusual situation in holding an inquiry before any substantive steps had been taken to introduce nuclear power. We have, therefore, considered that the expression of public opinion about nuclear power and the interplay of different assessments of its desirability, make up a very important part of this inquiry. Before considering the evidence of general public attitudes contained in the submissions, we shall discuss briefly the most publicised New Zealand expression of opinion about nuclear power-Campaign Half Million.

#### Campaign Half Million

39. The Campaign for Non-Nuclear Futures was formed in June 1976, and in 4 months collected 333 088 signatures to a petition opposing nuclear power reactors in New Zealand, either as nuclear power plants on land or as reactors on ships at sea. The organisers of the Campaign estimated that "while it had approximately 200 main co-ordinators, the number of actual signature-gatherers, speakers and supporters active in the campaign in some other way was around the 5000 mark" (27). It was pointed out to us that the signatories of the petition represent one in every seven New Zealanders over the age of 14. When we questioned the depth of knowledge about nuclear issues of those signing the petition, we were told that the publicity generated by the campaign led to increased willingness to sign from those who were approached in its later stages. While we are not convinced that all who signed the petition would be unalterably opposed to introducing nuclear power into New Zealand, under all circumstances, the size of the response shows a widespread concern and a lack of confidence in the technology.

40. What a petition, by its very nature, is unable to demonstrate is the depth of concern and commitment of the signatories and the reasons for their attitudes. We are therefore grateful to those organisations which made the effort, not only to ascertain their members' opinion for or against nuclear power, but also their reasons for this.

#### Community Organisations

41. The National Council of Women circulated a series of questions to its members and collated the replies, which express the views "of a very wide range of N.Z. women" (151). The council has 35 branches, each representing many organisations, and 29 replied to the questions. Of these, 23 rejected the development of nuclear power as a source of energy in New Zealand, 3 favoured it, and 3 did not know. Their reasons for and against nuclear power were summarised under five headings, and the submission comments that "it became clear from the number and quality of arguments put forward in support of the positions taken that those who reject the concept of nuclear power for New Zealand have given considerable thought and study to the matter". The reasons given for opposition to nuclear power covered accidents, pollution, weapons proliferation, cost, and dependence on non-renewable energy resources, all of which are discussed elsewhere in our report. The problem of the disposal of waste products with a long radioactive life was frequently cited as a reason for opposing nuclear power. The desirability of conserving energy was also strongly stressed.

42. Two women's organisations, which are affiliated to the National Council of Women at national level and whose opinions are incorporated in the NCW submission, also presented separate submissions. The New Zealand Federation of University Women reported on two surveys of the opinions of its members (152). The answer was a clear 5 to 1 majority against nuclear power. The Federation believes "the possible consequences to be undesirable and involving risks which far outweigh any benefits". The New Zealand Federation of Business and Professional Women's Clubs received replies to their questionnaire from 32 of their 38 clubs and reported that:

The clubs were in the majority in favour of nuclear power development with certain reservations. Taken on membership however the percentage of individuals was 52% in favour 44% against and 4% abstained as they felt they had not sufficient knowledge to form an opinion. Members in favour and those against all felt that they need a lot more accurate information regarding nuclear power (153).

It was apparent from these three submissions that those supporting and those opposing nuclear power held completely contradictory opinions on such issues as cost, dangers, and effects on the environment—not a surprising result when many knowledgeable in the field express such divergent views.

43. The only body, other than women's organisations, to have actively canvassed its members' views was the Canterbury-Westland Young Nationals. After questioning 24 of their members, they concluded that ultimately the establishment of a nuclear power plant may well become advisable but there are big advantages in delaying that step as long as possible to wait for improvements in safety and efficiency (154).

44. Of the 141 submissions made to us, by far the most were opposed to nuclear power. The arguments included the use of indigenous resources, development of renewable resources, energy conservation, and the deferment or outright rejection of nuclear power. In this they are very closely identified with much of what we have read, and have discussed overseas. One significant difference, however, is that, in the absence of any nuclear industry in New Zealand, there is no strong pro-nuclear lobby here. This is in strong contrast to some other countries, especially the United States, where much money and expertise are spent on promoting nuclear power. 45. A significant area where New Zealand opinion differs from that in many countries is in the attitude of the trade unions. United States organised labour supported the nuclear industry in the various State initiatives, seeing it of importance in maintaining employment. In New Zealand the Federation of Labour has stated its opposition to nuclear power until it can be shown to be "safe and not harmful to the environment" (70), and the Public Service Association submitted that: "Nuclear power should be deferred until proved technologically safe and free from political interference. Even if proved safe, it should not be introduced

unless it can be shown that it is more economic, reliable and socially beneficial than any other available energy resource or combination of resources (119).

46. The difficulty of judging whether any process is "technologically safe" was discussed before us, and in some cases it was agreed that "publicly acceptable" would be a sufficient interpretation. But this raises the further difficulties of information, education, and the expression of public opinion.

#### INFORMATION AND EDUCATION

47. In a section of its submission called "The Measurement of Social Acceptability", the Commission for the Environment stated:

An informed public judgement on the hazards of nuclear energy requires the existence of readily available information on the subject . . . It is also desirable that such information should be widely discussed and debated to highlight and crystallise the major points at issue (23).

Several submissions advanced this point of view, and some described specific aspects on which more information is needed.

48. It has been alleged that information on the adverse effects of nuclear power has been kept secret. It is generally agreed that its military origins were not conducive to an early exchange and dissemination of information. However, in recent years the trend has been reversed. Not only are the technical documents, such as the United States Nuclear Regulatory Commission (USNRC) regulations and the Rasmussen Report on Reactor Safety, of formidable size, but there are also many more articles, magazines, and books dealing with aspects of nuclear power. Some books have been published during our inquiry, and, while overseas, we heard of still more in the course of preparation. Unfortunately, much of the writing is identified with one side or the other of the nuclear controversy, and so is regarded with some suspicion by those of the opposing view. This, though a natural outcome of the polarisation of opinion, is not helpful for those who still seek factual and objective information.

49. We had hoped that our inquiry would help disseminate information and provide a forum for the nuclear debate in New Zealand. We believe that something of this aim has been achieved. We have already expressed our appreciation of the fine series of papers by the DSIR and our hope that they will receive wider circulation. In this chapter we have outlined some of the concern about nuclear technology which was given public expression in our hearings. We were encouraged by the communication established by those who took a continuing part in our inquiry and by the spirit of co-operation which we saw growing there. As well, official decisions have been made during our inquiry which may, in some measure, alleviate the more pressing anxieties and allow a more extended study of the whole question of energy than appeared likely at the start of our hearings. 50. We have been most disappointed with the limited interest shown by large sections of the public. Although some who have appeared before us have claimed to represent many people, and although those who did appear have done so conscientiously and thoroughly, the number of people actually attending the hearings has been small, and most of those have been presenting submissions. By and large, public attendance at our hearings was slight. We realise that this is not uncommon with formal hearings and had hoped that the news media would make the main issues clear to a much wider public. Unfortunately, with a very few exceptions, we do not consider this has, in fact, happened (see chapter 1). We hope that our report, especially its "overview", will bring a simple and essentially non-technical account of nuclear matters as they affect New Zealand to those who are interested and concerned.

51. Widespread information becomes more important in the light of the assertion, so often made, that decisions about nuclear power should not be left entirely to the experts. We heard much comment on the need for public education, discussion, and involvement in decision-making.

52. The Public Service Association (PSA) recommended:

An advisory body of scientists and informed lay persons, balancing pro and anti-nuclear power groups . . . Its function would be to hold a series of public meetings on nuclear power, throughout New Zealand. Its meetings should be widely publicised. It should then report back to Government and to the public, and Government should consult the records of the meetings, the report and public response to it, as a guide when deciding on their power policy (119).

We have studied with interest the interim report of a similar programme in Austria and noted the difficulties encountered in finding suitable participants and in obtaining full and objective reporting. There seems to be grave danger that such a scheme would tend to polarise opinion and that only the sensational aspects would be widely reported. From what we have learned of the Austrian experience, and also of the limited success of the attempts of the Ontario Royal Commission on Power Planning to involve the public in formal discussion meetings, we cannot recommend any such programme.

53. We must make it clear that this was only one of several PSA recommendations about education for rational energy use, and about participation in the nuclear debate. Their basic contention was that "an educated population is a safeguard for democracy, and energy and nuclear power are definitely areas in which widespread education is needed" (119). This we accept.

54. Several submissions referred us to the 1974 Swedish community discussion programme on energy options. The Church and Society Commission of the National Council of Churches went further and recommended:

In the New Zealand study programme we envisage, groups would enrol (administered perhaps by the Continuing Education Departments of the Universities) for say, 6–10 evening meetings in their own localities to study the implications of three courses for New Zealand's energy development, including the full range of possible directions . . . As there would be non-expert participation in discussions about alternative technologies, in weighing the risks and assessing the benefits, prior to the study programme there must be clarification of the relevant complex issues so that they can be presented to the non-expert in the clearest possible way (35).

55. We are aware of three such community discussion programmes in New Zealand within the past decade, and we note that one on mental health is planned for 1978. Also, after submissions had been presented, environmental organisations asked publicly for a similar discussion programme based on the Government's projected goals and guide-lines for energy policy. Though we have some reservations about how deeply such programmes penetrate all sections of society, we see advantages in them. We recommend that if a discussion programme is implemented, it should be based on small groups and not be a structured formal debate; include nuclear power as one option among many in the total energy scene, and not as a topic to be considered alone; and it should not include a formal final report, but should aim at increasing the community's awareness of energy matters.

56. If public information and discussion can be achieved, there remains the further matter of public involvement in decision-making. We have considered the possibility of referenda on nuclear power, and we made inquiries when overseas. In the light of what we learned, and considering the fact that the countries where a public vote has been held on nuclear matters are those where such votes occur much more often in political life than they do in New Zealand, we cannot recommend that such a complex matter as nuclear power should be decided by referendum. With the FFGNP report already published, and now ours, we consider that the general licensing process referred to in other parts of our report will, together with the normal democratic process in New Zealand, give adequate opportunity to further involve the public with nuclear questions.

# PART III

# Chapter 6. THE NZED PROPOSALS

#### INTRODUCTION

1. The attitude of the NZED to the need for a nuclear power programme has changed considerably since we began our inquiry in November 1976. At that time the departmental policy as stated in the 1976 report of the PCEPD was that:

nuclear power must be regarded as one of the main imported fuel options for thermal generation beyond  $1990 \dots$  At the present it would still appear to be necessary for a decision in principle on nuclear generation to be made in 1977, or very soon thereafter (38).

2. The reasons given by the NZED for needing an immediate governmental decision in principle authorising a nuclear power programme were based on the following premises, each of which has been a matter for debate:

- (a) The forecast for electrical demand showed that 49 774 GWh per annum would be needed in 1990, rising probably to 80 400 GWh per annum by the end of the century (4, 39).
- (b) There were no clear indications that alternative indigenous energy sources would be sufficiently developed in time to provide the power needed (38).
- (c) Nuclear power generation was a commercially proven technology which could supply the 1200 MW shortfall likely to occur in 1990 (*Evidence* p. 85).
  - (d) A decision in principle would not be an irrevocable commitment to nuclear power. Such a commitment would not need to be made for another 5 years (40). (The difficulties of the concept of a "decision in principle", and the changed meaning now given to it by the NZED, are discussed later).

3. The NZED was much criticised during our inquiry for wishing to start a nuclear power programme before being able to show that New Zealand's indigenous power sources could not make up the expected shortfall in electricity supply. In particular, the DSIR criticised the NZED for not having pursued a much more vigorous geothermal programme, while others thought that the importation of coal should have been thoroughly investigated if indigenous sources were insufficient.

4. It emerged that NZED policy was one of predominate dependence on commercially proven energy sources. The department said:

Over the past 20 years . . . we have tended to stay with conventional proven sources of energy because they are commercially available and we are not in ourselves a research and development organisation . . . we are geared to buy what is on the market . . . (*Evidence* p. 104).

It became quite obvious that although the NZED had a watching brief on unorthodox methods of electricity generation, and called on other State departments for resource assessment, research, and development, it followed a cautious orthodox policy when new generating capacity was needed.

5. This is an understandable attitude in an agency responsible for actually providing New Zealand's electric power needs. Other institutions or other State agencies having no such operational responsibility can much more comfortably recommend the advantages of as yet unproven resources or of technologies still in the developmental stage. However, there have been shortcomings in indigenous resource assessment and exploitation which it is hoped the new Ministry of Energy will remedy.

6. The initial rather rigid attitude of the NZED changed and grew more flexible as our inquiry progressed. The department must take credit for the genuine attempt to meet some of the objections raised to its initial case, and to modify its stand.

7. In its later submission 128, the NZED revised its forecast of electricity demand to take into account a more realistic contribution by the end of the century from previously unconsidered indigenous sources. The demand could be met, but this was unlikely because of environmental and feasibility restrictions. It concluded, however, that nuclear energy must still be considered as an option as it may well be needed *after* the year 2000, and consequently the groundwork which would permit a move to nuclear power must be laid well before that date.

8. The 1977 CRPR report presented to Parliament in September confirmed this thinking. Its predictions of load demands considerably reduced those given in the 1976 report. Indeed, there was a difference of opinion within the CRPR on the amount of the reduction. The majority report gave a deferment in load growth of 2 years compared with the 1976 estimates; the minority report gave a 5-year deferment (41).

9. In the 1977 PCEPD report, the nuclear power station was not included as one of the works needed to satisfy load growth in the next 15 years, thus giving a breathing space in considering the need for a nuclear power programme. The PCEPD still regards nuclear power as an energy option which cannot be disregarded. It thinks that the time before a decision must be made will allow "for a better evaluation and further technical progress with conservation measures and with alternative means of electricity production" (42).

10. In line with its policy of keeping its options open, the PCEPD recommended that: "The appropriate Government departments should therefore continue to keep in touch with the situation overseas and to develop expertise and understanding of advances in nuclear technology" (42). The official policy is thus quite different from that existing when our Royal Commission was appointed.

11. Much time was spent in the presentation and cross-examination of the NZED proposals. Because of changed circumstances many matters raised may not now be immediately relevant, but New Zealand may well have to face them again before long. Thus it is of more than historical interest that we here examine the machinery of departmental decisionmaking, the reasons given for the need for a nuclear programme, and the way such a programme would be implemented.

#### ESTIMATED DEMAND

12. The amount of new electric generating equipment needed to meet expected future demand is determined from the demand forecasts of a series of committees comprising representatives from State departments and electrical supply authorities. An updated forecast for 15 years ahead is produced each year.

13. Forecasts start from information given by the 61 electrical supply authorities each of which prepares for its own local region a forecast for 5 years ahead, taking account of the many factors which may cause changes in domestic, industrial, and commercial electricity use. The 61 five-year forecasts are examined for consistency by a Policy and Finance Utilisation Committee (PFUC), which combines them into a national forecast.

14. The CRPR extends the PFUC 5-year forecast out to 15 years. Before 1976 the CRPR forecasts assumed an unrestricted supply of electricity in normal weather, and took account of the long-term economic trend.

15. In 1976 the Treasury gave the CRPR an economic forecast, and the New Zealand Institute of Economic Research gave its views on economic conditions, both in the medium term. Besides these, the CRPR had an independent forecast by the Department of Statistics, and took into account some 16 factors which were likely to reduce future electricity demand. Full details are given in the 1976 report of the CRPR.

16. The PCEPD submits to the Minister of Electricity the necessary additions to generation based on the CRPR report. This is then the "Power Plan" for the year. Authorisation for any particular project is still subject to independent reviews by the Treasury, the Ministry of Energy Resources, and the Government.

17. The CRPR has published the following forecast guidelines in its annual reports:

- (a) ... the ultimate object of the whole [forecasting] process is to produce, in the long term, an adequate supply of electricity without excessive expenditure of resources (43).
- (b) ... [the CRPR] understands it to be Government policy to provide for an adequate supply of electricity to facilitate the achievement of its social and economic objectives (43).
- (c) ... We believe that the committee must endeavour to produce the best possible estimates of future requirements; it is for others to decide whether the country can afford to meet these requirements (39).

18. The accuracy of the CRPR forecasts has been studied in the report of the FFGNP (4) and in submissions presented to us. The forecasts have usually been over-estimates, and the DSIR pointed out:

It seems that the CRPR sees its task as one of not underestimating future electricity requirements, since developments based on underestimates would be difficult to accelerate, whereas over-development can readily be slowed down to more closely match the demand (44).

19. Electricity generation figures over the past 40 years show an almost constant annual increase of 7.2 percent, that is, they double every 10 years. As has been repeatedly pointed out to us, this exponential (compound interest) growth cannot proceed indefinitely when the resources on which it depends are finite.

20. The greater complexity introduced into forecasting in the last two years, and the slowing down of economic growth, have reduced the forecast percentage increase in energy demand, thus:

#### Table 6.1

## PROJECTIONS OF AVERAGE ANNUAL PERCENTAGE INCREASE IN TOTAL ENERGY DEMAND IN NEW ZEALAND

Period of				Year of Projection			
Increase			ratory w	1975	1976	1977	
1977-81	i brests	X	ini lison	8.6	7.3	omplicated b	
1981-86				6.2	6.0	5.6	
1986-91				6.1	5.4	5.1	

#### THE NZED SUBMISSIONS

21. References to nuclear power generation first appeared in official reports in 1957 the year after Calder Hall, the world's first commercial nuclear power plant, started operation in Britain. The Combined Committee on the New Zealand Electric Power Supply concluded that:

New Zealand has better sources of power available to meet its needs for some time to come. This is indeed a fortunate circumstance for this country which can thus reap the benefit of further experience in this very new and promising field (184).

But by 1964 an appendix to the Power Plan stated that in 1968 or 1969 investigations into timing of a large thermal station using either coal or nuclear fuel must start. In 1968 the Power Plan included a 250 MWe nuclear unit scheduled for commissioning in 1977, but noted that the nuclear programme "could be significantly affected in the event of early large scale discoveries of natural gas". After the Kapuni (1959) and Maui (1969) gas fields were discovered, and large amounts of coal were confirmed in the Huntly area, the projected commissioning date for New Zealand's first nuclear power station was put back in a number of steps from 1977 to 1990. The 1975 Power Plan initiated the concept of a decision in principle on the introduction of nuclear power to New Zealand.

22. The 1976 Power Plan forecast for the year 1990–91 an electrical power requirement of 10 026 MW, and an energy requirement of 49 774 GWh. Estimates of electricity generation from hydro, geothermal, natural gas, and coal, and a consideration of the state of development of wind and solar power generation, led the PCEPD to consider that nuclear power should be commissioned in 1990. They saw no way in which the forecast power requirement could be met other than by a  $2 \times 600$  MWe nuclear power station.

23. The Power Plan pointed out the lack of precise knowledge of the extent of our indigenous energy resources, of the rate at which they could be economically used, and of the optimum amount which could be allocated to power generation. It stressed that high priority should be given to obtaining this information, but concluded that "there are no clear indications that any such [alternative indigenous energy] resource[s] will be sufficiently developed in time to significantly delay the introduction of the first nuclear stations"

#### "Decision in Principle"

24. In its first submission (40) the NZED spelled out what it meant by the "decision in principle" for a nuclear power programme that it was seeking from the Government, and gave a detailed timetable of the steps it would take when the Government gave its approval. The NZED argued that the great amount of preparatory work needed before a new complicated technology could be introduced into New Zealand inevitably meant very long lead times. A nuclear licensing authority would have to be set up to formulate safety standards; and, because nuclear power generation was a contentious issue, the department wished to receive assurances that it was an acceptable means of generation. However, it was never made clear to whom this means of generation was to be acceptable.

25. The precise meaning of a "decision in principle" and its implications were not at all clear to us, and indeed the meaning the NZED attached to the phrase altered during our inquiry. In its first submission the NZED contended that a decision in principle was not an irreversible commitment to nuclear power. Such a commitment would not be sought from the Government until 5 years after an approval in principle was received. According to the NZED, even at this stage the Government might decide not to make a commitment to nuclear power. Many of those opposed to the introduction of nuclear power did not accept this contention. They argued that the existence of a group of highly trained experts, together with plans for a licensing and regulatory body, would constitute a powerful argument for the continuation of a nuclear programme. We think this is a valid point.

26. In the light of the changed power-demand forecasts for the early 1990s, the NZED in its later submission 128 modified its first stand. It saw no clear indication that New Zealand could become self-sufficient in indigenous energy without excessive economic or environmental cost. The NZED therefore considered that nuclear power must continue to be investigated as an important energy option.

27. The level of activity which the NZED considered to be the minimum needed to maintain nuclear power as an energy option differs substantially from the detailed timetable of the "decision in principle". One would need, as it stated in its submission 138:

- (a) to monitor world activity in unresolved areas (e.g., waste-disposal facilities, the development of multinational fuel-cycle centres, uranium availability, cost escalation);
- (b) to study other developments in nuclear energy (e.g., new technologies, standardised designs);
- (c) to establish the viability of reactor sites in New Zealand;
- (d) to investigate the disposal of radioactive wastes, including spent fuel, in a New Zealand context;
  - (e) to send staff overseas for training in nuclear technology in order to maintain a small core of staff with a suitable depth of knowledge and experience;
  - (f) to actively promote public understanding and discussion of the issues associated with nuclear power and energy generally.

28. Mr K. D. McCool (Chief Engineer—Development) in crossexamination after presenting the NZED final submission stated quite clearly what was now meant by the term "decision in principle", a meaning that was not at all apparent earlier in our inquiry. The Chairman . . . Do I understand that you no longer seek a decision in principle, or do you consider that what you ask in the final paragraphs of your submission really amounts to what you originally meant when you sought the decision in principle.

Mr McCool... I think the point I am making is that the decision in principle is no longer an urgent requirement. The decision in principle was really an acceptance of the fact that nuclear power technology was something that the country was prepared to proceed with (*Evidence* p. 2484).

29. The MER in its final submission merely said that it was essential for the relevant State departments to keep up-to-date with nuclear technology; but did not itemise what it considered a desirable level of activity. It did not believe "that the case against nuclear power is such that it should be rejected completely, as an approval in principle could be warranted at a later date" (45).

#### The Scope of the Proposal

30. In its first submission the NZED gave a detailed 15-year timetable of activities up to the commercial operation of the first nuclear power unit (40). The first 5 years were to be taken up with activity governed by the "decision in principle". The governmental approval to construct the station was scheduled for the end of the fifth year. According to the NZED there was no irrevocable commitment to nuclear power until this point. 31. In the first 5 years \$4.9 million were to be spent, including the

salaries of the staff, some of whom would have to be recruited overseas. A project consultant was to be appointed in the first year to advise and assist in all phases of the first nuclear station. During this time a project team of about 40 engineers and scientists would be assembled within the NZED. Two-thirds of these would be sent overseas for training, or possibly recruited overseas. They would work with specialists in State departments, especially the MWD and the DSIR, as well as with private consultants in New Zealand.

32. The NZED would be responsible for investigation and design studies, and would in the first 5 years have to carry out planning and implementation in manpower and nuclear aspects; to carry out site studies leading to the selection of a specific site; to go through the environmental impact reporting procedures to the audit stage; to comply with town and country planning and water rights requirements; to prepare specifications for the reactor system, fuel, and the turbogenerators; to call tenders and evaluate them; and to carry out a continuing training programme for scientists and engineers.

33. A licensing authority independent of the NZED would be set up by first appointing a head, key experienced staff, and a consultant. Their preparatory work could include: legislation on liability and licensing; siting criteria; safety criteria, codes, and standards; preliminary safety analysis report procedures which would describe how designers are to meet the safety criteria; quality assurance and control requirements, and audit procedures.

34. To give it effectiveness and independence the licensing authority should be adequately staffed to carry out its own work as early as possible. Overseas experts would certainly be needed at first, but there would be a need for a strong New Zealand influence on the authority. The NZED estimated that 15 to 20 people would be needed by the start of construction of the first station. These matters are discussed in more detail in chapter 13. 35. Under cross-examination the NZED admitted (*Evidence* p. 83) that a nuclear power programme would not end with the building of the one station forecast for 1990. Its nuclear power programme would comprise several stations, but the exact number was said to be impossible to determine at present. It would not be realistic to contemplate setting up a licensing authority or to retain the highly trained staff needed both in the infrastructure and in the nuclear power plant itself if the country had one station only.

36. It would follow then, that a final governmental commitment to one nuclear power station would inevitably and eventually lead to New Zealand's having several stations. As Mr K. D. McCool stated under cross-examination, "Our programme in a sense is a preparation for a longer term involvement in a succession of nuclear power stations" (*Evidence* p. 83).

#### Problems Raised by the Proposal

37. The NZED founded its proposal to introduce nuclear power by 1990–91 on the forecast of electricity demand for that time. NZED forecasts were often criticised, for example, by Professor R. H. Court for the Environmental Defence Society (28) who would not agree that the NZED was forecasting at all but only formulating self-fulfilling plans, and by those who considered that too much reliance was placed on the extrapolation of previous exponential-type trends. Because electricity use depends on unquantifiable social and economic factors, no great precision can be expected in long-term forecasting. An accurate forecast of electricity demand for 1990 would need a perfect forecast of the nature of New Zealand society between 1977 and 1990.

38. Uncertainties in forecasting are introduced by: changes in population which depend on migration and fertility rate; changes in the economy and the future levels of economic activity; possible extent and effect of changes in electricity prices; the extent to which natural gas will replace electricity; the acceptance of the need for conservation, and the economics of conservation.

39. As it is not known how these factors will vary in the next 25 years, it is not surprising that estimates of electricity demand for the year 2000 vary widely. The FFGNP report (4) gives 12 graphs of the growth of electricity demand to the year 2001. The forecast figures for that year range from 19 444 GWh per annum to 124 000 GWh. From somewhere within this range a figure or sub-range of figures must be chosen as the present "best" estimate.

40. The NZED, after considering possible changes in domestic commercial, and industrial electricity demand, and allowing for economic growth continuing in the medium term, concluded "that for planning purposes it is prudent to allow for the possibility that 60–70 000 GWh of generation could be required in the year 2000 bearing in mind all the uncertainties inherent in the long term" (53). In arriving at this conclusion, the NZED studied three scenarios of future electricity use. These were not forecasts but models to illustrate the effects of different assumptions on levels of future electricity use.

41. Two basic scenarios, "Static" and "Normal Growth", were devised and assumptions made about growth of electricity use in the domestic, commercial, industrial, and large industrial sectors which included the forest-based and metal-smelting industries. In each scenario it was

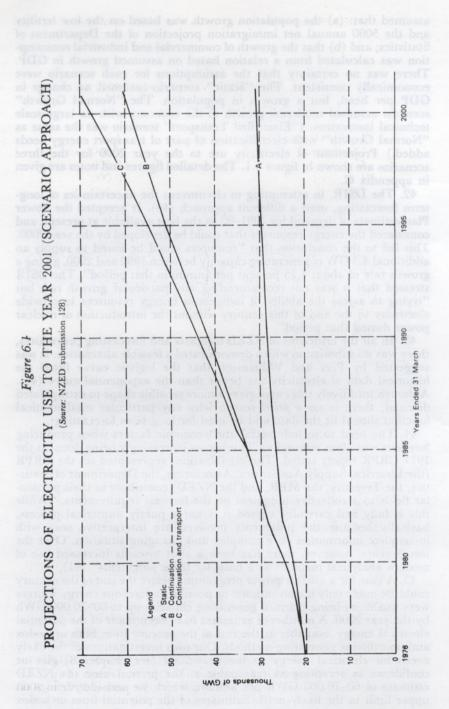
assumed that: (a) the population growth was based on the low fertility and the 5000 annual net immigration projection of the Department of Statistics; and (b) that the growth of commercial and industrial consumption was calculated from a relation based on assumed growth in GDP. There was no certainty that the assumptions for each scenario were economically consistent. The "Static" scenario assumed no change in GDP per head, but a growth in population. The "Normal Growth" scenario assumed moderate growth in the economy with no large-scale technical innovation. ("Electrified Transport" scenario was the same as "Normal Growth" with electrification of part of transport energy needs added.) Projections of electricity use to the year 2000 for the three scenarios are shown in figure 6.1. The detailed figures and notes are given in appendix C.

42. The DSIR, in attempting to circumvent the uncertainties of longterm forecasting, used a different approach (46). It accepted the Power Plan estimate of demand for 1991–92 as the best available at present, and considered the energy resources that could be developed by the year 2000. This led to the conclusion that "resources could be found to supply an additional 4.5 GW of generating capacity between 1992 and 2000, giving a growth rate of about 4.25 percent per annum in that period". The DSIR stressed that it was not recommending any particular growth rate but "trying to assess the ability of indigenous energy resources to provide electricity to the end of this century without the introduction of nuclear power during that period".

43. In all the criticisms of NZED forecasts and forecasting procedures, there was no submission which demonstrated a feasible alternative. It was suggested by Peet and Williamson that the logistic curve fitted the historical data of electricity use better than the exponential curve (47). Although intuitively this curve gives a more sensible shape to extrapolated demand, there is no *a priori* reason why any particular mathematical function should fit the data and be used for long-term forecasting.

44. The need to include social and economic factors when producing forecasts was often referred to. This is now increasingly being done, as the 1977 CRPR report stated. The organisations represented on the CRPR (the Electrical Supply Authorities' Association, the Department of Statistics, the Treasury, the MER, and the NZED) contribute in their particular fields to a collective judgment on the forecast requirements. "While this is fully and carefully argued it is not a purely numerical process, basically because the judgments involved are interpretive ones with incomplete information on a complex and changing situation. Over the last 5 years, however, there has been a shift towards increased use of modern analytical methods as a basis for these judgments" (41).

45. A case for a nuclear power programme before the end of the century could be made only if conventional or possible indigenous energy sources were unable to bring planned generating capacity up to 60–70 000 GWh by the year 2000. A number of estimates have been made of the potential electrical energy available at the end of the century from both orthodox and unorthodox generating methods. Our own investigations of the likely needs for electrical energy in the year 2000 (see chapter 8) give us confidence in accepting as reasonable at the present time the NZED estimate of 60–70 000 GWh per annum, which we consider defines an upper limit to the likely need. Estimates of the potential from orthodox sources of electricity generation in the year 2000 have been given by the FFGNP, the NZED, and the DSIR.



130

CHAPTER 6

46. The FFGNP gave the following as the maximum annual energy potential:

### Table 6.2

#### MAXIMUM ANNUAL ENERGY POTENTIAL

(Source: FFGNP Report, 1977)

Hydro-electric		1 6 (19 (M))	Annual GWh 34 000
Geothermal			11 000
Coal-fired			13 500
Gas-fired			10 000
Oil-fired	cida.vel n		2 000
			Zo dand minate
			70 500

It pointed out that the energy given as available from hydro and geothermal sources, and from coal-fired stations, could be realised only with a substantially accelerated rate of development of partially investigated sources. The FFGNP expected unorthodox generation methods to make small but increasing contributions on which a figure could not be placed because of lack of firm information.

47. The NZED listed the possible electrical energy contributions from various sources additional to the 48 460 GWh per annum shown in the 1976 Power Plan and excluding any from a nuclear station, as (53):

#### Table 6.3

#### ELECTRICAL ENERGY SOURCES ADDITIONAL TO 1976 POWER PLAN

(Source: NZED)

		GWh per annum
Coal-fired	 	 6 000
Expanded hydro development	 	 13 400
Small hydro	 	 3 000-4 000
Expanded geothermal	 	 7 000
Unorthodox sources	 	 5 500
		34 900-35 900

The NZED concluded that, while full development of the above indigenous resources would enable the projected demand of 60–70 000 GWh per annum to be met, such development was unlikely because of environmental and feasibility restrictions.

48. The DSIR reviewed the resources that could be made available for electric power development and suggested that the equivalent of up to 4.5 GW of generating capacity could be supplied in the period 1992 to 2000 from the following (46): 2.5 GW additional hydro-electricity and geothermal combined; 1 GW coal-fired station in the North Island; and 1 GW coal-fired station in the South Island based on open-cast coal. In each of

these three estimates, a total potential of at least 60-70 000 GWh per annum of generation capacity is indicated for the year 2000. Thus these recent DSIR and NZED estimates confirm the findings of the FFGNP that there is the potential to provide 70 000 GWh per annum from conventional energy sources. However, as the report of the FFGNP pointed out:

From an environmental viewpoint, however, this is hardly comforting since it means that the comparison is no longer between a nuclear programme and possible alternatives, but between a nuclear programme and total commitment of all alternatives. In terms of resource utilisation such a plan would close an alarming number of options for succeeding generations (4).

49. The NZED, with its recent experience of the effects of environmental restrictions on electricity generation is pessimistic about meeting a target of 60–70 000 GWh per annum by the end of the century. It argues that New Zealand must continue to consider nuclear energy along with imported coal, as options for electricity generation. Even if it were found that nuclear power was not needed before the year 2001, it may well be needed after that date. The present departmental view has been summarised thus:

The NZED believes that it is necessary to continue with the groundwork that would permit a move to nuclear power in the event that it is required. It seems clear that effective preparation for a nuclear option will not be possible without a large measure of public acceptance that such a policy is in New Zealand's best interest (53).

# Chapter 7. ELECTRICITY GENERATION IN NEW ZEALAND

#### INTRODUCTION

1. To appreciate the need or otherwise for nuclear power it is essential to have a clear understanding of the overall characteristics of the present and the likely future power system. In this chapter we summarise the present methods of production and discuss the extent to which indigenous resources may cope with future demand. In doing this we comment on various associated environmental aspects, though many of these are considered in greater detail in other chapters.

2. Electricity was first transmitted in New Zealand in 1885 when the Phoenix Quartz Mining Company built a small station near Skippers on the banks of the Shotover River, Central Otago. The electricity was used for lighting. However, it was not until 1888 that the first public electricity system was introduced by a private company at Reefton, Westland. For the next 27 years various local bodies and private companies undertook generation from both steam and small hydro plants.

3. The first State-owned power station was opened at Lake Coleridge, Canterbury, in 1915, and from then on the State assumed responsibility for electricity supply. At first the Public Works Department (now MWD) was responsible for design, construction, and operation. It was not until 1945 that a separate department called the State Hydro-Electric Department was established. By 1958 it was obvious that not all our electricity could be generated from hydro resources and the name was changed to the New Zealand Electricity Department. In 1968, along with certain amendments, the role of the NZED was consolidated in the Electricity Act. In essence the NZED was required to provide "an adequate economical supply of electricity and the promotion of measures for economy and efficiency in the use of electricity".

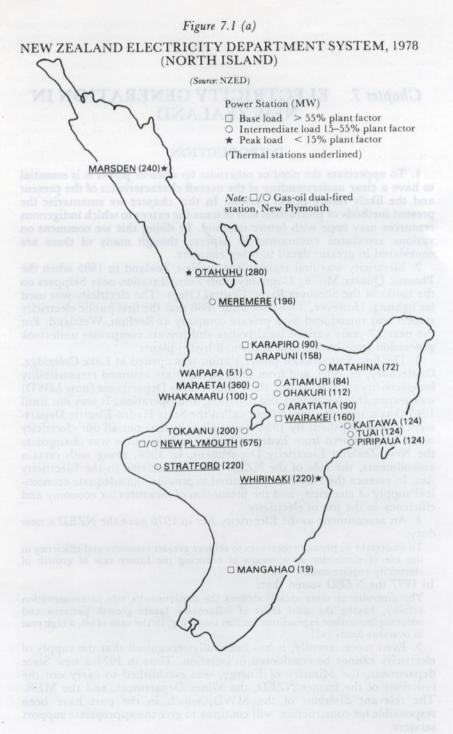
4. An amendment to the Electricity Act in 1976 gave the NZED a new duty:

To undertake or promote measures to achieve greater economy and efficiency in the use of electricity as a means of reducing the future rate of growth of electricity requirements.

In 1977 the NZED stated that:

The amendment more clearly defines the department's role in conservation activity, having the dual effect of influencing future growth patterns and reducing immediate expenditure on fuel involving, in the case of oil, a high cost in overseas funds (48).

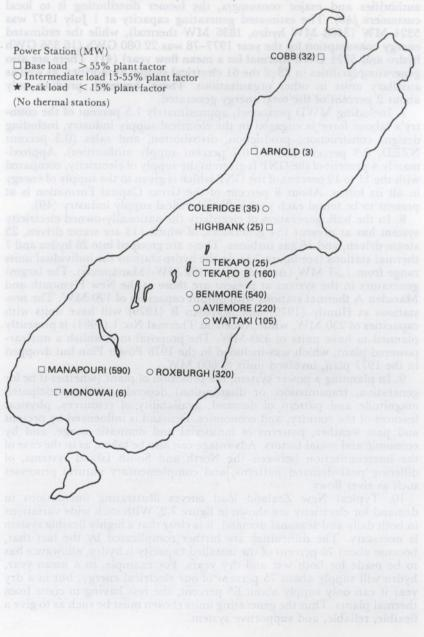
5. Even more recently, it has been fully recognised that the supply of electricity cannot be considered in isolation. Thus in 1977 a new State department, the Ministry of Energy, was established to carry out the functions of the former NZED, the Mines Department, and the MER. The relevant divisions of the MWD, which in the past have been responsible for construction, will continue to give the appropriate support services.



# Figure 7. 1 (b)

# NEW ZEALAND ELECTRICITY DEPARTMENT SYSTEM, 1978 (SOUTH ISLAND)

(Source: NZED)



#### THE PRESENT POWER SYSTEM

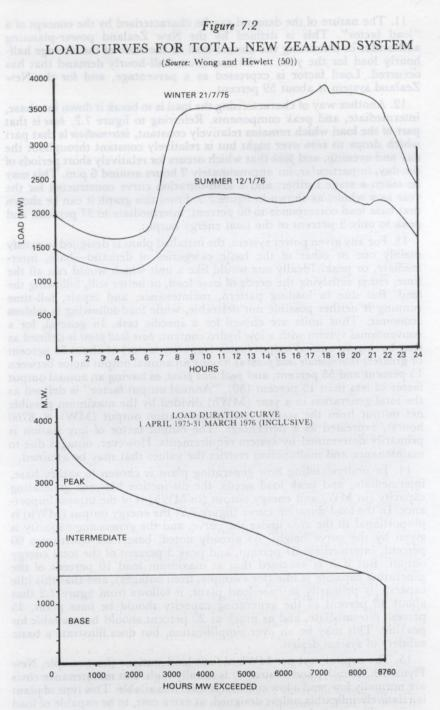
6. At present the NZED operates 33 stations (see figures 7.1 (a) and (b)). The energy generated is transmitted over a route of about 13 000 kilometres of extra-high-voltage transmission lines to the 61 supply authorities and major consumers, the former distributing it to local customers (48). The estimated generating capacity at 1 July 1977 was 5324 MW (3488 MW hydro, 1836 MW thermal), while the estimated energy consumption for the year 1977–78 was 22 080 GWh (16 356 GWh hydro and 5724 GWh thermal for a mean flow year) (41). There are also generating facilities in 23 of the 61 electrical supply authorities, as well as auxiliary units in other organisations. These, however, produce only about 2 percent of the total energy generated.

7. Including MWD personnel, approximately 1.5 percent of the country's labour force is engaged in the electrical supply industry, including design, construction, production, distribution, and sales (0.5 percent NZED, 0.3 percent MWD, 0.7 percent supply authorities). Approximately 4 percent of the GNP is given to the supply of electricity, compared with the 11 to 12 percent of the GNP which is given to the supply of energy in all its forms. About 8 percent of the Gross Capital Formation is at present to be found each year in the electrical supply industry (49).

8. In the bulk generation of electricity the nationally-owned electricity system has at present 154 generators, of which 113 are water driven, 25 steam driven, and 16 gas turbines. These are grouped into 26 hydro and 7 thermal stations (see figure 7.1). In the hydro stations the individual units range from 1.53 MW (Arnold) up to 100 MW (Manapouri). The largest generators in the system at present are those at the New Plymouth and Marsden A thermal stations with output capacities of 120 MW. The new stations at Huntly (1979) and Marsden B (1979) will have units with capacities of 250 MW, while Auckland Thermal No. 1 (1984) is presently planned to have units of 350 MW. The proposal to establish a nuclear-powered plant, which was included in the 1976 Power Plan but dropped in the 1977 plan, involved units of 600 MW.

9. In planning a power system, the provision of plant (whether it be for generation, transmission, or distribution) depends on the anticipated magnitude and pattern of demand, availability of resources, physical features of the country, and economics. Demand is influenced by present and past weather, patterns of industrial and domestic usage, and by economic and social factors. Advantage can also be taken, as in the case of the interconnection between the North and South Island systems, of differing peak-demand patterns, and complementary natural processes such as river flows.

10. Typical New Zealand load curves illustrating fluctuations in demand for electricity are shown in figure 7.2. With such wide variations in both daily and seasonal demand, it is clear that a highly flexible system is necessary. The difficulties are further complicated by the fact that, because about 70 percent of the installed capacity is hydro, allowance has to be made for both wet and dry years. For example, in a mean year, hydro will supply about 75 percent of our electrical energy, but in a dry year it can only supply about 65 percent, the rest having to come from thermal plants. Thus the generating units chosen must be such as to give a flexible, reliable, and supportive system.



11. The nature of the demand can be characterised by the concept of a "load factor". This is defined by the New Zealand power-planning authorities in discussing the annual load as the ratio of the average half-hourly load for the year to the maximum half-hourly demand that has occurred. Load factor is expressed as a percentage, and for the New Zealand system is about 59 percent.

12. Another way of characterising the load is to break it down into base, intermediate, and peak components. Referring to figure 7.2, base is that part of the load which remains relatively constant, *intermediate* is that part which drops to zero over night but is relatively constant throughout the day and evening, and *peak* that which occurs for relatively short periods of the day, in particular, for approximately 2 hours around 6 p.m. This may be taken a stage further, and a load-duration curve constructed for the year as a whole, as shown in figure 7.2. From this graph it can be shown that base load corresponds to 60 percent, intermediate to 37 percent, and peak to only 3 percent of the total energy output.

13. For any given power system, the installed plant is designed to satisfy mainly one or other of the basic categories of demand-base, intermediate, or peak. Ideally one would like a unit which would run all the time, either satisfying the needs of base load, or better still, following the load. But due to loading pattern, maintenance, and repair, full-time running is neither possible nor desirable, while load-following is seldom economic. Thus units are chosen for a specific task. In general, for a conventional system with a low hydro content, base load plant is defined as that having an annual output factor (capacity factor) of about 55 percent or greater; intermediate load plant as having an annual output factor between 15 percent and 55 percent; and peak load plant, as having an annual output factor of less than 15 percent (50). "Annual output factor" is defined as the total generation in a year (MWh) divided by the maximum possible net output from the station (maximum station output (MW) × 8760 hours), expressed as a percentage. The output factor of any station is primarily determined by system requirements. However, outages due to maintenance and malfunction restrict the values that may be attained.

14. In understanding how generating plant is chosen to satisfy base, intermediate, and peak load needs, the distinction between generating capacity (in MW) and energy output (in MWh) is of the utmost importance. In the load-duration curve (figure 7.2) the energy output (MWh) is proportional to the area under the curve, and the generating capacity is given by the curve height. As already noted, base load constitutes 60 percent, intermediate 37 percent, and peak 3 percent of the total energy output. But if it is assumed that at maximum load 10 percent of the generating capacity is idle (for example, from outages), and that this idle capacity is primarily in base-load plant, it follows from figure 7.2 that about 45 percent of the generating capacity should be base plant, 35 percent intermediate, and as much as 20 percent should be available for peaking. This may be an over simplification, but does illustrate a basic subtlety of system design.

15. The capital cost per MWh of base-load stations (for example, New Plymouth, Huntly, and Wairakei) is usually high. But maintenance costs are normally low, and a low cost fuel is used if available. This type of plant is relatively inflexible unless designed, at extra cost, to be capable of load cycling. The capital cost per unit of energy output is usually lower in intermediate plants, but maintenance and operational costs are normally

higher (for example, in Marsden and Meremere power stations). Peaking stations (for example, the gas turbine plants at Otahuhu, Stratford, and Whirinaki) have low capital costs, but also low efficiencies, high fuel costs, and possibly high operational and maintenance costs. In general, baseload plant should be designed to be capable of changing its function, and is relegated to intermediate load duty as it ages. Hydro stations may be designed to perform any of the basic functions. Because of this, the present New Zealand system differs somewhat from more conventional overseas systems in having some overlap in function design.

16. The New Zealand electricity system is fully interconnected, the 33 power stations feeding into a common transmission system with the two Islands linked by the 500 kV DC transmission system. Power is transmitted at 220 kV, 110 kV, 66 kV, and 50 kV through approximately 13 000 kilometres of transmission line route to about 130 substations, from which it is supplied by the electrical supply authorities to the consumer. The NZED, in selling to the supply authorities, sets rates for both maximum demand and total energy use, thus ensuring that optimal use is made of the generating capacity available. The supply authorities commonly use remote control of water-heating systems and space heating to smooth demand, and thus maximise the load factor.

17. The North Island and South Island power systems are supervised from control centres respectively at Whakamaru and Islington, the object being to optimise the use of water and fuel and to ensure effective transmission under normal and emergency conditions. Senior engineering staff at the NZED head office in Wellington co-ordinate this work and lay down policy guide-lines.

18. Changing patterns of consumption, due to either technological innovation or social change, could have marked effects on future growth and development. As already noted, the rate of growth in consumption is uncertain, two schedules, rather than one, being presented by the CRPR in their 1977 report. However, in planning, the PCEPD have based their recommended programme for development on the more rapid of the two. corresponding to an estimated generating capacity of 11 087 MW and a generating capability of 47 664 GWh per annum for the year 1991-92 (42). If this programme is fulfilled, the system will then consist of 38 hydro and 12 thermal stations (counting Marsden A and B separately). These will be supplemented by 112 MW from about 40 small auxiliary hydro plants. The greater dependence on thermal plant implicit in the plan is of considerable importance. Of the total 47 664 GWh generated in 1991-92, for a mean flow year, 21 976 would come from thermal plant. For a dry flow year this figure would be 25 830 GWh. It appears that little change in annual load factor is anticipated over the next 15 years, although the output factors for both existing and new plant, especially thermal, could change significantly from one year to the next.

19. Irrespective of the date when the present power plan is completed, whether this be 1991–92 or say 1993–94, the prime concern of our inquiry is with developments beyond that date. Our terms of reference relate to the introduction of nuclear power and are therefore orientated towards the introduction and type of further base-load plant. The NZED proposal for a nuclear power programme implied that on completion of the present plan, base-load plant should be added in steps of 600 MW with commissioning periods of about 2 years (50). This raises the inter-related questions—Is there an alternative to a nuclear power programme? and, To what extent can indigenous resources satisfy future needs?

#### INDIGENOUS ENERGY RESOURCES

20. The main indigenous energy resources which may be used to produce electricity are coal, natural gas, hydro, and geothermal. There are other possibilities, most of which, however, depend on as yet unproven technologies. These include: solar, wind, tidal, waves, biomass, and oil shale.

21. The rate of utilisation of any natural resource at a particular time may be limited by constraints other than the size of the resource. Society may decide that it will not accept the environmental consequences of exploitation. The public reaction to the optimal use of Lake Manapouri and certain features of the Clutha plan for hydro-generation are examples. The weight given to environmental objections can, of course, change with circumstances and with time. Again, the shortage of trained manpower may also limit the rate of exploitation. The Secretary of Mines pointed out (*Evidence* p. 154) that there is a world-wide shortage of trained and experienced underground coal-mining staff to take positions of responsibility within the next 10 years. New Zealand shares in the shortage, and thus a greatly increased use of indigenous coal for electricity generation, even if desirable, may not be practicable in the near future.

22. Other environmental factors such as the production of waste heat, or of oxides of sulphur, nitrogen, and even carbon, produced in the burning of fossil fuels, can all influence the social acceptability of a particular method of electricity generation. Problems of this nature may be sometimes alleviated by present or future technological innovation (such as the reticulation of hot water, the use of scrubbers, fluidised bed combustion, etc.). These aspects will be dealt with in other parts of our report. The magnitude of a resource only is discussed in this section.

23. As well as its absolute magnitude, efficiency of use of a resource must also be considered, in particular the matching of the resource to its end use. Relevant aspects are discussed in chapters 4 and 8. We summarise here several of the more important points. In fossil-fuelled conventional electricity plants, after allowing for transmission losses, only about 30 percent of the energy content of the fuel is usefully used at present. However, the direct use of the fuel does not always lead to an improvement. In the case of Kapuni gas, the net efficiency associated with the production and domestic use of electricity is about 27 percent, while for the direct use of the gas for similar purposes it is about 44 percent, an improvement of 63 percent. However, the present use of coal for space heating is only 18 percent efficient (see chapter 8).

24. The use of combined cycle plant with Maui gas to produce electricity will raise the overall efficiency from about 30 percent to 35 percent, while further technological developments in dual system operation could result in major changes by the beginning of the next century. Such developments could include improvements to the present type of combined cycle plant, the successful development of magneto-hydrodynamic (MHD) plant to a level that can be used in public utilities, and similar developments in the area of fluidised bed combustion. There is at present a joint United States - Soviet project on MHD, and the possibilities of fluidised bed combustion are being vigorously pursued in the United States. We were in fact told during our visit to the United States that fluidised bed plants of between 5 and 50 MW were already being used by private organisations for the co-generation of electricity and

heat. In this latter type of application, efficiencies of total fuel use of up to 85 percent may be achieved (see chapter 8).

25. By comparison, the present use of our hydro resources is already highly efficient. Not only does the turbo-generator convert well over 90 percent of the potential energy to electricity, but the utilisation of the associated water flows is also high, there being little by-passed down spillways. For example, in 1976–77, the overall utilisation in the North Island was over 99 percent and that in the South Island 97.4 percent (48).

#### Coal

26. No definitive figure can be given for New Zealand's coal reserves. The updating of reserve estimates is carried out from time to time, and this, together with new mining techniques, makes estimates of recoverable coal of temporary value only. Reserves are usually quoted in an international system of four categories of decreasing order of accuracy: "measured", "indicated", "inferred", and "speculative" (51). Accuracy limits of the last two are plus or minus 50 percent. A revised estimate by the MER in 1974 of coal resources in New Zealand, based on information obtained by the Mines Department and the DSIR, gave the recoverable reserves in the "measured", plus "indicated", plus "inferred" categories as 940 million tonnes (5).

27. The need for a greater knowledge of our coal reserves has been recognised by governmental approval for the Mines Department to step up exploration in the Waikato and in Southland. However, to prove the coals presently classified as "indicated" or "inferred" up to the "measured" category would entail many years' work, and an expenditure of about \$40 million (5).

28. At present no attempts are made to include the social acceptability of mining operations in the estimates of recoverable reserves. It is interesting to note the suggestion of the Secretary of Mines for reserves in future to be multiplied by a factor (ranging from 0 for "unacceptable" to 1 for "acceptable") which would take account of social acceptability and give a more realistic figure (32). It is proposed to publish results for each coal deposit after approval of the social-acceptability factor by the Commission for the Environment. The estimates would show the amounts of coal "measured", "indicated", and "inferred" in the ground. They would also show how much could be technically and economically extracted and exploited, and the probability that the mining operation would be socially acceptable. The amount of coal that it is believed could actually become available would finally be given.

29. The efficiency of extraction also affects the estimation of reserves. In underground mining, efficiency ranges from 10 to 75 percent, though for opencast mining it may be 90 percent (*Evidence* p. 156). Changes in mining technology could increase estimates of coal reserves, just as changes in social acceptability of mining operations may alter estimates one way or the other.

30. When the New Zealand coal reserves are considered in the light of the needs of a large coal-fired power station, they are seen to be quite modest. A 1300 MW station in its 30 years of operation at an average 57 percent output factor needs about 100 million tonnes of coal. Therefore, nine only such stations would use all our coal reserves, both opencast and underground. Planning for a coal-fired station can be done only in terms of "measured" coal, and less than 25 percent of the resource is in this category. 31. Over and above the present commitments to new mines for the Huntly power station, the Mines Department cannot before 1990 open any new large underground mines for power generation supply. There are also limitations on the amounts available from opencast mines. The department could supply 1 to 2 million tonnes of opencast coal a year from 1987. This would require a new mine, north of Huntly, which would put about 1800 hectares of farm land out of production for 30 years and cause pits of about 300 metres deep which may not be environmentally acceptable (52).

32. The amount of coal that can be committed to electricity generation should be determined only when New Zealand's overall energy needs and resources have been considered. The matter cannot be settled in isolation. When coal is at present used for metallurgical purposes, and may in the future be needed as a replacement for liquid fuels as well as for the production of liquid fuels, it is clearly a valuable resource which should not be squandered.

33. The NZED places an upper limit of 3000 MW for the North Island for coal-fired generation of electricity for the year 2000 (53). The ultimate upper limit for coal generation has been placed considerably higher by the DSIR. The realisation of the DSIR estimate, however, depends on a number of constraints which include completion of a great deal of exploration, and the proving of reserves, as well as social and environmental problems. Subject to the successful solution of these problems, the coal reserves which might become available for thermal electricity generation are (46): Waikato coal, 2 GW; Waikato peat, 1–2 GW; and South Island coal, 2–3 GW. (The equivalent powers indicated correspond to plant running at 70 percent output factors.) These reserves are additional to those already committed by the existing power plan.

34. The use of imported coal to conserve our own very limited coal reserves was suggested to us several times. The NZED had done no serious study of the possibility (*Evidence* p. 141) but is now investigating imported coal which might meet its future needs (42).

35. The PCEPD reported in 1977 that:

A 1200 MW power station would consume about 3 million tonnes [of coal] per annum and this would require major shipping facilities. The coal which has been investigated has an energy content slightly higher than that of New Zealand coal and has a relatively low sulphur content. On the information available, the generation cost per kWh from imported coal would be only marginally higher than from indigenous coal.

Although imported coal would not bring the environmental disadvantages of using local coal, it would involve substantially increased overseas costs, most of which would be vulnerable to fuel price increases, and uncertainties concerning the reliability of fuel supply.

The Secretary of Mines also pointed out that ships of about 50 000 tonnes would be needed to transport the coal, together with a deep water port and transport to get the coal to the power station.

36. There are other New Zealand coal reserves on the West Coast of the South Island and an intermediate-type plant is planned for Buller at some time beyond the present power plan (42). However, though the Waikato and Southland coals have low sulphur content, much of the West Coast coal does not. Thus development of electricity generation could be limited there.

# Natural Gas

37. Without the large assured market for natural gas in electricity generation, New Zealand's gas fields would not have been developed as they are now. Natural gas was discovered at Kapuni in 1959, and on the Maui field in 1969. The gas resource is estimated to be 490 PJ for Kapuni and 6370 PJ for Maui (54). One PJ yields 100 GWhe at 33 percent efficiency, and hence if all available gas reserves were given to electricity generation at the maximum calculated deliverability, 30 100 GWh per annum could be generated to the year 2000 (44). This is to be compared with the 1976–77 demand of 20 915 GWh per annum and the "forecast" 47 664 GWh per annum for 1991–92.

38. Under present plans the output is expected to increase up to 1989, and then to fall slowly, with a cut-off date in the year 2008. The extent to which natural gas is made available for electric power will depend on policy decisions relating to alternative uses. The direct use of natural gas in domestic or industrial markets utilises this important resource at a significantly higher efficiency than that achieved through conventional electricity generation. The use of combined cycle plant may modify this situation, perhaps even to the extent of making electricity generation preferable to the direct use of gas in domestic applications (see chapter 8).

39. The Natural Gas Corporation expressed the opinion that electricity generation from gas should be kept to the minimum compatible with the economics of an adequate market (55). The MER in its 1977 annual report said that, as a result of a 1976 interdepartmental study of gas allocation, the Minister of Energy Resources was to offer the Natural Gas Corporation specific annual quantities of Maui gas for a rolling period of 15 years. The report says:

The quantities offered the Corporation increase from 13 percent of the gas the Crown contracted to purchase in 1978–79 to 20 percent in 1985–86 and even greater quantities in later years. This compares with an expected 10 percent that would be available for general use. The quantities are to be reviewed annually by the Minister in consultation with the Corporation and the New Zealand Electricity Department (18).

40. The increase in use of gas for other than electricity generation depends on the availability of capital and manpower, on technical developments, and on the economics of substitution. The use of gas in the domestic sector is inhibited at present by the high cost of gas appliances, and the limited extent of reticulation. The substitution of gas for electricity is dealt with at greater length in chapter 8.

41. As a petrochemical feedstock, natural gas would provide a wide range of materials both for import substitution and as a valuable source of export income. Transport fuels may be replaced by natural gas in various forms, but each of the many options must be evaluated in terms of an overall national energy policy.

42. The discovery of further gas fields in the New Zealand area would have great economic benefits. The DSIR, on geological grounds, considers (44) that there is a reasonable probability of discovering by the year 2000-01 further resources equivalent to 2.5 times the known reserves in the Maui and Kapuni fields.

# Hydro

43. The expected hydro energy (mean year) generation for 1977-78 is 16 356 GWh, out of a prospective total electric energy generation of 22 075 GWh. These figures include the New Zealand Aluminium Smelters' requirement.

44. There are a number of undeveloped hydro sources in both the North and South Islands. The MER estimates that as well as the schemes given in the 1976 Power Plan, an additional 4000 GWh per annum from the North Island and about 15 000 GWh per annum from the South Island are possible (5). This takes no account of small hydro schemes of less than 50 MW for which there has been no systematic review. These could probably generate a further 3000 GWh per annum.

45. There are many constraints on the realisation of this hydro potential, the main ones being: the completion of engineering investigations; the solution of soft rock and seismic problems at a number of sites; and, the evaluation of the social, safety, environmental, and economic aspects of each site.

46. Within the North Island, the prospective schemes will be the last major ones to be developed. In the South Island, the Clutha, Waitaki, and Rakaia schemes involve multi-purpose plans for water use which could affect the amount of water available for power generation. The high bedloads of shingle in West Coast rivers also pose engineering difficulties.

47. Added to these are the constraints imposed by the social acceptability of individual schemes. These constraints are usually based on environmental grounds. If any scheme had to be abandoned or restricted in size for environmental reasons, there would be a corresponding reduction in the energy available, and this energy could not necessarily be replaced by alternative schemes.

48. The MWD submitted to us a programme for the development of hydro and geothermal resources up to the year 2000 which it considered to be feasible only if the assumed resources of manpower, time, and finance could be made available (56). This programme, along with possible accelerated geothermal development, is given in table 7.1, the relevant submission having already been presented as an appendix to the 1977 CRPR and PCEPD reports. The hydro programme would produce 4000 GWh per annum from the North Island and 9400 GWh per annum from the South Island. The figures are not precise since in no component of the programme is investigation of site complete, and in many cases little has been done beyond reconnaissance. It was noted that, as North Island hydro has very little storage capability, alternative sources of energy have to be available to meet dry seasons. South Island hydro could meet North Island needs only with additional transmission across Cook Strait.

49. The possible advantages of small hydro schemes, which are not included in the MWD's suggested programme of hydro development, were mentioned to us several times, especially by Professor J. T. Salmon, who pointed out that there were 108 rivers in New Zealand with some potential (30). The NZED has been reluctant in the past to become involved in small hydro schemes, doubtless because financial and manpower resources were fully committed to major hydro development. However, though the potential of small hydro is not great in terms of total electricity needs, proposals to assist supply authorities with investigations and construction are being discussed with the Government (53).

# Table 7.1

# POSSIBLE PROGRAMME FOR FURTHER HYDRO AND GEOTHERMAL DEVELOPMENT TO THE YEAR 2000 AD Note: Stations listed in appendix V of the 1976 Power Planning Report are

not included.

(Source: MWD Submission 104)

				Annual Energy Production	Potential Additions
				(GWh/year) At 2000 AD	Beyond 2000 AD
North Island	Hydro-				
Kaituna				270	of waste goothers
Mohaka				1 000	-
Wanganui	od moreare	ermai.go		1 600	3186 3d + 10
Rangitikei	omorni por			700	200
Other				430	600
Su	b-total	od (		4 000	
South Island	Hvdro-				
Upper Clut				2 190	Million and and
Lower Clut				610	1 670
Lower Wait				3 600	400
Buller	C sitte d			3 000	1 000
Su	ıb-total	a vehich a		9 400	
Geothermal ( Seven static				7 000	5 600
T	otal	1010	1	20 400	

#### Geothermal

50. The Wairakei geothermal station has proved to be one of New Zealand's most reliable electricity generating plants. It has been in service 85 percent of the time to generate 80 percent of the energy that could be generated if it were run at maximum rating. Wairakei first fed electricity into the grid in 1958 and was completed in 1964 operating at 150 MW. Since then, it has generated 16 percent of the electric power produced in the North Island. A 150 MW geothermal station at Broadlands is in the power plan, scheduled for commissioning in 1983–84.

51. The efficiency of a geothermal station is only about 10 percent. Ideally, a geothermal plant should be used to produce hot water for industry as well as electricity. This is done to some extent at the Tasman Pulp and Paper plant at Kawerau, and hot water is used for lucerne drying at Broadlands. The distances of the bores from possible industrial users hinder an extension of the scheme.

52. The DSIR estimates that, in addition to the present Wairakei and proposed Broadland stations, there is 1390-2160 MW available from other known geothermal sources in 13 places. It considers that, subject to

technical studies being completed, certain environmental and safety questions being solved, and a more aggressive investigation programme, it would be possible to produce from 0.5 to 1 GW by 1991. An extra 2 GW could also be produced, part in 1991–2000 from known sources, and the remainder after 2000 from various future developments (46).

53. The major environmental problem raised by the use of geothermal steam has been associated with arsenic and other toxic constituents in the waste hot water. Experiments have been carried out at Broadlands both on the removal of these substances and the reinjection of the waste water back into the ground. Successful experiments together with other studies suggest that the problem is solved (57). However, we believe that there is need for an early practical demonstration on site of the adequate disposal of waste geothermal waters.

54. The DSIR considered that geothermal generation could have made a greater contribution to New Zealand's power requirements than it has done. It was critical of the NZED for not pursuing this option more vigorously. The NZED argued that the PCEPD would not consider geothermal as an option until wells had been drilled and the field measured (*Evidence* p. 87). There does not appear to have been NZED pressure for increased exploration and proving of new fields.

55. The MWD view of the geothermal potential that can be realised by the year 2000 is somewhat more conservative than that of the DSIR. It considers that seven stations producing 7000 GWh per annum would be a realistic estimate of what can be done (42). Much of the DSIR estimate is made up of contributions from sources which are still in the "indicated" and "inferred" categories rather than "measured".

### Unorthodox Sources of Electricity Generation

56. Besides energy sources which are at present being used for producing electricity, there are a number of other indigenous resources which in principle could also be used. Economics or technological factors may make exploitation on a large scale not viable. It is conceivable, however, that in the not too distant future, electricity could be produced in New Zealand from solar radiation, wind, waves, urban wastes, and plant material. The FFGNP discusses these and concludes:

Some of these sources have very considerable power potential. However, no firm evidence has been produced that they will be harnessed to a sufficient extent by the end of this century to permit them to be classed as viable alternatives to nuclear power station generation (4).

57. The DSIR considered that wind, solar energy, and urban wastes may contribute to New Zealand's electric power generation either directly, or indirectly through substitution. Although likely to be valuable the contribution is not expected to be large—an estimated 0.5 GW by the end of the century. Nothing is expected from waves unless developments overseas show the way. Electricity generation from burning plant material is estimated as less than 0.5 GW (46).

58. Because these unorthodox energy sources were mentioned to us on many occasions, we shall discuss briefly their extent where it is known. Other aspects of the use of these resources are treated elsewhere in our report.

#### Solar Energy

59. The sun's energy is unlimited, but there are two distinct disadvantages to its use: the energy is diffuse, and it is intermittent needing some form of storage.

60. The maximum intensity of solar radiation received at the surface of the earth is about 1 kWm<sup>-2</sup>. But in New Zealand, even for a surface having the optimum tilt and orientation, only 170 Wm<sup>-2</sup> would be received as a daily average. For a 10 percent conversion of this energy to electricity, which is a probable value, it follows that large areas would be needed for the direct conversion by photovoltaic methods. Nevertheless, there is considerable interest in this possibility in the United States, although present indications are that capital costs could be high, and that there is unlikely to be any significant contribution to electrical energy requirements before the end of the century.

61. The direct use of solar energy to run conventional steam cycles is also being considered in several areas in the United States, and deserves watching. It is questionable whether New Zealand has either the appropriate land areas or insolation necessary to ever make such applications viable.

62. Solar energy would most likely be applied in New Zealand to water heating and space heating. Since these come under the heading of conservation techniques, they will be discussed in the next chapter.

#### Wind Power

63. From an analysis of the wind records of the Meteorological Service, Dr N. J. Cherry has estimated that the potential installed capacity for wind-power generation in New Zealand is in excess of 20 000 MW (58, 59). Sites with a high average wind speed include the west coast of the North Island, Cook Strait, Foveaux Strait, the Otago-Southland coast, Banks Peninsula, Rakaia Gorge, and coastal areas that are elevated and exposed to winds from the west or south.

64. The natural variability of wind complicates the use of wind power. Although there have been proposals to connect wind generators into the national grid (59), most schemes entail a complementary system with storage. It seems feasible to use hydro-electric storage lakes for this purpose.

65. Utilising the potential for wind-power generation means solving technological problems of windmill design, and of systems analysis to integrate such a scheme into the NZED network. The economics of wind-power generation and its integration would need to be investigated more exhaustively than they have been so far. Environmental considerations are by no means negligible. It has been pointed out that the generation of 5 percent of New Zealand's energy needs for the year 2000 would require  $350 \times 2$  MW wind generators operating at 55 percent plant factor (42). Each generator would have a tower height of 55 metres and a rotor diameter of 80 metres.

66. Although windmill development would be an imported technology, local research and development is appropriate in some areas. The NZERDC has funded two major projects on wind energy: one to measure and analyse wind conditions at a number of sites, and the other to investigate the integration of wind-power generation into the supply system.

### Wave Power

67. There is a considerable amount of interest and activity overseas in the development of wave energy systems, especially in Britain where a number of the approaches were noted by members of the Royal Commission. Averaged over a year, there are about 80 kW of power in each metre of wave front approaching Britain from the Atlantic. The total power available is close to 120 GW and it is believed that a very large fraction of this could be converted to electricity. There are, however, large variations (by a factor of 10 or more) in the wave-front energy due to storms, seasonal changes, etc. Because of this, some kind of storage system is necessary, and the conversion structures must be steel-stressed. Also, it has been estimated that in Britain the cost of electricity from wave power could be five times or more than that from nuclear sources (60).

68. The properties and magnitude of wave power on New Zealand coasts is being investigated at present. The NZED is supporting a programme of wave measurement to assess the potential (42). By comparison, the small tidal range in this country is not considered to be adequate for electricity production.

### Biomass

69. Wood or woodwaste has been suggested as a renewable resource that could be used for the generation of electricity. Troughton and Cave give 19.66 GJ per tonne as the energy content of dry radiata pine, and quote the annual dry matter production at 15 tonnes per hectare (61). If a 1200 MW thermal power station operated at 70 percent output factor and 35 percent thermal efficiency, a pine forest of 260 000 hectares would be needed to supply the wood fuel (3). This corresponds to about 2 percent of New Zealand's arable land.

70. Forestry need not compete with agricultural land. However, according to the NZED, 40 percent of the present forest area and 10 percent of the land area thought suitable for forestry development (at the 1974 Forestry Conference) would be needed to fuel a 1000 MW station (53). With the present high value placed on sawn logs, and on the pulp and paper industry, direct competition for forest products from the electricity industry may not be in the national interest.

71. Combined timber milling and energy farming may be possible in some areas. There are also areas set aside for forestry which are not ideally suitable for exploitation by the pulp and paper industry. Based on scheduled planting rates until 1980, Northland, Gisborne, and Canterbury could support a total generation of 1800 GWh by the year 2000; ultimate capacity could be from 5000 to 7000 GWh.

72. Both the economics and social acceptability of growing timber for fuel in electricity generation present problems, the former being discussed later in this chapter.

73. The most serious energy problem that New Zealand will have to face towards the end of the century is the provision of a substitute liquid fuel for transport. Present technology can produce methanol and ethanol from biomass. Whether it will be appropriate to use large areas to produce fuel for electricity generation rather than liquid fuel for transport is a question that must be faced.

S

### FUTURE DEVELOPMENT

74. Table 7.2 summarises the basic characteristics of the fully completed 1977 Power Plan (42, 38).

# Table: 7.2

# THE COMPLETED 1977 POWER PLAN

(Source: PCEPD Reports 1976, 1977)

Station		Fuel	Generating Capacity in MW				
North Island—		1 1 4 10					
Meremere		coal	196				
Huntly		gas/coal	960				
Auckland No. 1		gas	1 340				
Auckland No. 2		gas/coal	1 005				
New Plymouth		gas/oil	575				
Wairakei		geothermal	160				
Broadlands		geothermal	150				
Marsden A		heavy oil	240				
Marsden B		heavy oil	240				
Gas turbines, Otahul	hu	light oil	280				
Gas turbines, Whirin		light oil	220				
Gas turbines, Stratfo		gas	220				
		0		5	586		
Hydro South Island—	- ···			2	331		
Hydro				3	505		
Total	HE 8			11	422		
Possible Gene	erating Caj	pability GWh .		49	000		

75. The main points to note are the predominance of the thermal plant in the North Island, and its absence in the South. However, as already noted, a 240 MW intermediate coal-fired plant is being planned for Buller. The individual generating capabilities have not been indicated since these could depend on weather patterns and changes in demand characteristics. However, from the PCEPD 1976 report it is apparent that, for the anticipated load pattern, a system of this nature is capable of producing about 49 000 GWh a year.

76. Both Auckland No. 1 and No. 2 are scheduled as base-load stations, and Huntly is scheduled as an intermediate-load station, although it could also be used for base-load operation if need be. If present intentions are followed, no further gas (or oil) base-load plants will be built beyond the completion of this plan, although it is conceivable that additional plant for either peak or intermediate application could use these fuels.

77. It is notable that, apart from the use of relatively small amounts of oil, this system relies entirely on the use of indigenous resources. For developments beyond this plan, possible contributions from the further use of such resources are summarised in table 7.3 which is taken from a NZED submission (53) with the addition of the South Island coal which was considered to be also possible by the DSIR (46).

POSSIBLE ELECTRICAL ENERGY CONTRIBUTIONS IN THE YEAR 2000 FROM VARIOUS SOURCES; (additional to those shown in table 7.2)	(Source: NZED submission 128 amended and modified)	Note: By way of comparison the 1200 MWe nuclear station shown in the 1976 Power Plan is expected to produce 7400 GWh per year when it is fully commissioned.	Comment on Limitations on Development, Enviromental Impact, ect.		Commitment of coal for stations beyond those already in plan in doubt.	Increased allocation of resources to hydro development required. Lack	Full development would probably require more than 50 small hydro	stations. A number of schemes each requiring enviromental clearance. Proof of enviromental solutions not finalı Possible land subsidence/conflict with	tourist industry. Technical feasibility and economics yet to be demonstrated.	Large land areas involved need to be fully investigated.	Overall potential not great.	
NERGY CONT) (addition	(Source: NZE)	e nuclear station sho	Annual Energy Contribution in GWh		6 000 6 000	13 400	3 000-4 000	2 000	Possibly 3 400	1 800	350 (in Auckland)	
ICAL E		200 MW				ent					:	
ELECTR		rison the 1	urce ttion ue.		: :	evelopm	÷	mal			:	
POSSIBLE F		Note: By way of compa commissioned.	Energy Source or Generation Technique.	Coal-	North Island South Island	Expanded Hydro Development	Small Hydro	Expanded Geothermal	Wind	Energy Farming	Ketuse	

Table 7.3

Ja

78. The table shows a total of about 41 to 42 000 GWh per annum, which means that by the year 2000, 90 000 GWh per annum could conceivably be generated from indigenous sources. This is considerably more than the 60 to 70 000 GWh which the NZED has stated it would be prudent to plan for. However, from the point of view of planning a power system (for reasons given in the preceding section and summarised in table 7.3) the sources listed in table 7.3 can, for the moment, be regarded only as speculative. Again, there are economic factors and load matching to be taken into account.

79. The MWD has stated that the capital costs for the development of the hydro and geothermal sources shown in table 7.1 (up to 2000 only) are \$940 per kW and \$620 per kW respectively at 1976 values (56). The comparable cost for nuclear power is \$770 per kW, interest and decommissioning costs being ignored in all cases (62). On taking into account all costs, the NZED has stated that the new geothermal would cost 1.6 cents per kWh, and the new hydro 2.5 cents per kWh (53). The costing refers to base-load type operation, and for comparison the NZED gives 1.9 cents per kWh for coal, 2.9 cents per kWh for nuclear, and 3.1 cents per kWh for oil (62). In a letter to the Royal Commission in reply to some of Treasury's criticism, the NZED stated that capital costs for the individual schemes in the MWD hydro programme cover the range 1.87 to 3.12 cents per kWh. The approved small hydro schemes are expected to cost about the same as that for the new major State schemes, but it is believed that further developments of small hydro could be more expensive (53). In the absence of storage, wind (if technically feasible) could be competitive with nuclear (53), but wood-fired power stations could be relatively expensive, in the range 4 to 5 cents per kWh. This, presumably, is associated with the fact that, due to furnace design, a small unit size of 60 MW is dictated at present (53). On the other hand, more recent studies have shown that, even with reinjection of waste water, the Broadland's geothermal costs could be less than the 1.6 cents per kWh given by the NZED, being in fact nearer 1.4 cents per kWh (57). It follows that, apart from the use of wood and perhaps small hydro, direct economic factors are not in themselves an impediment to the further use of indigenous resources. In fact the further use of hydro, geothermal, and coal is to be preferred to the use of imported nuclear or oil fuels. A discussion on the economics of nuclear, coal, and oil plants is given in chapter 14.

### Load Matching

80. The problem of load matching is a highly technical subject. Not only must the consumption pattern be taken into account, but among other factors a merit order of operation and minimum plant factors must be assigned to the individual elements of the system. There are, however, a number of general comments that can be made. The completed existing power plan will presumably match the then existing load. Assuming that a further 21 000 GWh is needed for the year 2000, corresponding to the upper limit of 70 000 GWh suggested by the NZED, one reaches the requirement of about a further 14 000 GWh for the North Island and about a further 7000 GWh for the South, if, as assumed, present geographic patterns of consumption persist. From tables 7.3 and 7.1 we have for the North Island: geothermal, 7000; coal, 6000; major hydro, 4000. Thus, with the development of these resources alone, the North Island needs could be met. Furthermore, assuming that base plant must supply 60 percent of the load, this could be covered by geothermal, and by "fine tuning" of the system. Similarly, in the South Island with 9400 GWh of major hydro and 6000 GWh of coal, there appears to be no major problem. In the absence of the coal, however, there could be difficulties, although these could be alleviated by a second Cook Strait cable costing \$160 million for a capacity of 1200 MW (53), and the development of small hydro. If the accelerated hydro and geothermal programme put forward by the MWD is vigorously pursued (which incidentally could lead to over-capacity in earlier years), and if there is a significant but by no means full exploitation of the remaining Waikato coal fields, it would seem to be possible to provide the 70 000 GWh for the year 2000 which would match our needs. This assumes no great environmental objections, and that the necessary resources of manpower and finance will be made available (see chapter 15). The South Island base-load requirements would still have to be met by hydro. Whether there is any great objection to this is uncertain, but it has been stated by Wong and Hewlett:

The aim now is to build future hydro stations wherever possible for low load factor operation to complement the base load operation of future large thermal stations which cannot perform the load cycling role as easily as hydro (50).

81. Whether or not this statement is relevant to the South Island power system, it is of considerable importance to the aims of our Royal Commission. Taken at its face value, it implies that future hydro plant is not to be used for base-load purposes, and is not therefore an alternative to nuclear. We accept this, believing that the appropriate alternatives are either geothermal or coal with the former being preferred for reasons already given. We note with interest that accelerated programmes for both geothermal investigation and coal exploration were included in the 1977 Budget.

#### Beyond 2001

82. Developments beyond the year 2001 are uncertain. Tables 7.1 and 7.3 show that there would still be about 25 000 GWh a year left, over and above the 70 000 assumed for the year 2000. It is, of course, doubtful whether wood will ever be regarded as a suitable fuel, and the use of wind has still to be proved. Further, stations like Auckland No. 1 and Huntly would have to be replaced as base-load plant by about 2010, and Auckland No. 2 not long after.

83. The DSIR has considered a number of possibilities including other major hydro schemes, the full development of the Otago-Southland coal fields, developments in geothermal technology, and possible future petroleum discoveries (46). Major developments in solar energy and wave power are also possible. Again, a slower growth in the use of electricity in this century could lead to consumption rates of less than 70 000 GWh a year by 2000 leaving known reserves to be carried into the next century. On the other hand, economic, environmental, and social factors could restrict the further use of indigenous resources. Taking everything into account, we are forced to agree with the following two statements made by the NZED that: "Even if nuclear power is not essential before the year 2000 it may well be required beyond that date" (53); and that:

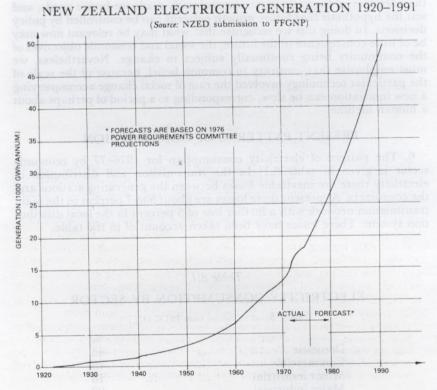
There is as yet no clear indication that by utilising indigenous energy supplies New Zealand can become self sufficient in energy without excessive economic and environmental cost. Until this is the case nuclear power must be considered as a possible option for the future, and investigations into its utilisation must continue at a level commensurate with its potential importance (63).

# Chapter 8. ELECTRICITY CONSUMPTION IN NEW ZEALAND

# INTRODUCTION

1. Since the commercial acceptance of electricity as an energy source at the beginning of this century there has been an extremely rapid increase in its consumption. From the 1930s to the present day the growth in demand for electricity has doubled about once every 10 years (see figure 8.1). Departures from this rate of growth have occurred but these have produced little more than an oscillation about the basic 10-year doubling time.





Years ended 31 March

2. Public awareness of this pattern of exponential growth has come only with the realisation of an impending oil shortage, the necessity for generation by means which, it is feared, might irrevocably affect the environment, and the alleged inevitability of nuclear generation with all its peculiar ethical and social problems.

3. Although an ever accelerating increase in growth is unlikely to continue indefinitely, we do not know when there will be a flattening in the growth curve. It is generally accepted that our present pattern of electricity consumption will eventually turn out to be part of a logistic or "S-shaped" curve rather than a simple exponential. However, we can say little about the ultimate shape of this curve which will be determined by population and industrial growths, social and economic standards, and the possible substitution of some other energy source for electricity.

4. Presumably because it has been clean, convenient, cheap, and relatively safe, electricity has largely displaced its competitors (oil, gas, coal, and wood) from the lighting, cooking, and water heating markets, and is now making major inroads into the space heating field. Within industry it has become the major supplier of mechanical power. However, the electronics field including communications and computers is the only market for which electricity cannot be replaced by some other energy source.

5. In this chapter, with these points in mind, besides discussing the general pattern of consumption, we speculate on the ultimate size and nature of the market for electricity. In this way we arrive at a measure of the adequacy of the various estimates already made for future needs, and test the hypothesis that future growth patterns can be controlled by policy decisions. In doing this we recognise that what may be relevant now may be of little consequence in the future, the social and economic objectives of the community being continually subject to change. Nevertheless, we must emphasise that, contrary to common belief, because of the scale of the particular technology involved the rate of social change accompanying a new innovation can be slow, corresponding to a period of perhaps about a human lifetime.

# PRESENT PATTERNS OF CONSUMPTION

6. The pattern of electricity consumption for 1976–77 by economic sector is given in table 8.1. In the transmission and distribution of electricity there are inevitable losses between the generating stations and the consumers. At present these losses are about 5 to 7 percent in the main transmission network with a further loss of 5 percent in the local distribution system. These losses have been taken account of in the table.

# Table 8.1

# ELECTRICITY CONSUMPTION BY SECTOR

(Source: Based on figures from PFUC (41) )

		%
Domestic	 	45
Commercial	 	15
Minor industrial	 	18
Major industrial	 	22

7. "Commercial" includes public services such as hospitals, universities, etc.; "major industrial", the forest-based, and metal-smelting industries; "industrial", manufacturing, mining, food processing, farming, and construction. (Food processing accounts for about 5 percent and farming about 2 percent of the total electricity consumed.) It is also interesting to note that public lighting accounts for only 0.6 percent and traction about 0.3 percent of the total (53). Much of the electricity used in public transport (for trolley buses, etc.) is produced by the local authority concerned and is not accounted for in the table. The quantities involved, however, are believed to be relatively small (*Evidence* p. 2255).

8. The most rapidly growing sector over the past.10 years has been the major industrial, the growth being about 21 percent in 1976–77 (41). In fact, as pointed out by the Friends of the Earth (64), from 1969 to 1976 the major industries were responsible for 42 percent of the increment in consumption. However, the PFUC does not anticipate any significant change in this sector's percentage share of the total over the next 5 years (41), while the scenarios of the NZED, referred to in chapter 6, actually imply a relatively large decrease by the year 2001 (65).

9. In the domestic sector the average consumption for each household is about 8000 kWh with close to 90 percent of all households being equipped for both electric cooking and water heating. On the other hand, only about one-third of all houses are heated solely by electricity, corresponding to half the existing homes in the North Island and 20 percent in the South. The typical electricity consumption for an average all-electric home in the middle region of New Zealand is summarised in the following table (53):

# Table 8.2

# TYPICAL ELECTRICITY CONSUMPTION FOR AN AVERAGE ALL-ELECTRIC HOME (Middle region of New Zealand)

(Source: NZED submission 128-Summary of table 2)

			kW	h per annum	%
Water heati	ng		 	4 000	39
Space heating			 	2 000	19
Cooking			 	1 200	12
Lighting			 	700	7
Appliances			 	2 400	23
Total		11. 10	 	10 300	

Although the energy consumption in space heating given in the above table is not one of the highest items, it could conceivably become the highest, possibly up to 10 000 kWh per annum, if widespread whole-house resistance heating became popular (see paragraphs 20 ff).

10. Overall, on a national basis, about 60 percent of domestic electricity is used at present for low-grade heat (in the ratio of about 3 for hot water and 1 for space heating), and about 12 percent for high-grade heat, that is for cooking (33). The ratios are probably similar for commercial buildings although, with this sector also including public services such as hospitals, etc., the percentage used for low-grade heat could perhaps be nearer 50 than 60 percent.

# Table 8.3

# HEAT USE IN INDUSTRY (GWh per year)

#### (Source: NZED submission 128)

Note: That the total electricity use for all purposes in the South Auckland area for the industries surveyed was 450 GWh, and that in the Hutt area was 50 GWh.

	Heat at Temperature								
	Up to 90°C	Up to 120°C	Up to 150°C	Up to 180°C	Up to 240°C	Up to 240°C and above			
South Auckland	(Penrose,	Otahuhu,	Panmure,	Mt. Wellin	ngton, Wir	i)			
Total heat demand Heat supplied by electricity	126 22	244 23	345 23	429 23	746 23	1049 98			
	Lo	wer Hutt (C	Gracefield)						
Total heat demand Heat supplied by electricity	70 0.9	111 1.0	134 1.1	231 1,1	231 1.1	256 7.7			

11. Table 8.3, based on recent surveys of the industrial sectors, implies that only 5 percent of electricity consumption of those sectors goes into low-grade heat (that is less than 120°C) and about 16 percent into highgrade heat (greater than 240°C). The lack of an intermediate category suggests that the use of electricity for high-grade heat is probably "nonsubstitutable". It is also interesting to note that the total process heat used in industries of the type surveyed corresponds to over twice their total electricity consumption. Whether these observations are true for all industry is uncertain, but the survey included freezing works, pulp and paper manufacture, sawmilling, textile manufacture, glass and steel manufacture, chemical works, and food and beverage processing (53).

12. Using these considerations, and table 8.1, we have estimated in table 8.4 the pattern of electricity consumption in terms of end-use rather than of economic sector. Our estimate assumes that the pattern of consumption in the commercial sector is the same as that in the domestic sector and that the use of electricity for the production of heat in all industry is adequately represented by table 8.3.

13. According to this analysis 48 percent of the electrical energy at present consumed in New Zealand is "fixed", that is, essentially non-substitutable. In fact, assuming that industrial high-grade heat is also fixed, this figure becomes 54 percent with only 46 percent being used in a way which would readily permit replacement. This is an interesting observation. For a practical situation, if we assume that half the domestic and commercial buildings obtain half their hot water from solar panels, that half the high-grade heat for cooking is provided by gas, and half the space heating by either gas or heat pumps, the total saving is only 15 percent. This is considerably less than the 50 percent or more suggested to us in several submissions.

ELEC

	14	ore o.	T						
TRICITY CON	SUMPT	TION	IN	TER	MS	OF	END	USE	
(Source: Royal )	Commission	on Nuc	lear I	Power	Genera	tion)			
				%					%
Low Grade Ho Domestic Commercial Industrial		ni edi 0001 		21 7 2			acions that b		30
Space Heating Domestic Commercial	 			72			50000 100 b		9
High Grade He Domestic Commercial Industrial	eat		82 11 1101	5 2 6					13
Fixed (Lighting Domestic Commercial Industrial		nces, e  	etc.)	13 4 31			insen solety 1976 ( C) E		48

Table 84

# THE POTENTIAL MARKETS FOR ELECTRICITY

14. Many submissions pointed out that electricity should be little different from any other consumable item. Like any such item it should follow an S-type curve, a "saturation" level\* being determined by the size of the market and the activities of other competitors within it. In the case of electricity, in terms of normal commercial expectancy, the rate of market penetration has been relatively slow. The result has been that the real growth characteristics have become confused by concurrent population growth, technological developments, and increases in standards of living, all of which have continually tended to increase the market size. The potential market for electricity, a premium fuel, should be almost the entire energy field. However, over any period the market can be limited by both economic and technological factors, while the fraction of the potential available can be controlled by both pricing and policy decisions.

15. The apparent rapid growth of electricity in the past has been largely due to its suitability as a substitute for other fuels. It should follow therefore that both present and foreseeable markets should already be reasonably well defined and identifiable, thus permitting planning as distinct from forecasting. Unfortunately, this does not appear to be the case, a point emphasised by the second submission of the Campaign for Non-Nuclear Futures (66). The domestic sector has been extremely well researched, even down to the consumption by individual household appliances (33, 53), but the same cannot be said to be true of other sectors. It was, however, apparent from cross-examination during our

157

<sup>\*</sup>That is, not a true saturation as growth could still occur after the curve had passed through a knee.

hearings that this deficiency is well recognised, and present and past research by both the NZED and NZERDC is going a long way towards filling this need. Subject to these restrictions, we attempt to estimate for ourselves an upper limit for the consumption of electricity in the various economic sectors for the year 2000. The prime object in doing this is not so much to produce our own forecast for that year but more to understand the limitations and appreciate the inherent assumptions in the many forecasts that have been brought to our attention during our hearings.

### Domestic Sector

16. The basic components of the domestic sector are well defined—water heating, lighting, cooking, appliances, and space heating. The market for the first three is close to saturation, and the use of appliances is also approaching saturation. There appears, however, to be enormous scope for space heating (and perhaps cooling) (53). To obtain an estimate of a possible upper limit for the domestic sector in the year 2000, we assume that all houses are all-electric, with space heating provided solely by electricity.

17. In 1976 there were 1.03 million housing units in New Zealand (see appendix C). Ignoring demolitions (which are about 2000 a year (51)) by the year 2001 this could increase by about another 700 000, corresponding to 28 000 new units a year, which is close to the average over the past 5 years. From table 8.2, a typical all-electric house uses about 8000 kWh per annum for water heating, lighting, cooking, and appliances implying a total consumption of about 13 600 GWh by the domestic sector for these purposes alone in the year 2000. At present the average (as distinct from the "typical") all-electric house uses about 2500 kWh per annum for space heating (53). The MER has pointed out:

In the past the growth rate in heating consumption per household is estimated to have been in the range 1.5 to 3 percent per annum, giving a doubling time of between 23 and 46 years. This growth rate is expected, without conservation, to continue at the lower end of the range so that the average consumption after about 40 years will approach the amount consumed by the larger domestic users today (33).

18. Choosing the fastest growth rate referred to in this statement, the average all-electric house could use 5000 kWh per annum by the year 2001 corresponding to a total of 8500 GWh for the postulated 1.7 million housing units. It follows that the total consumption for all purposes in the domestic sector for the year 2000 could be about 22 000 GWh. Since, however, the average of 2500 kWh for present day space heating is weighted towards the North Island (as pointed out previously), 22 000 GWh could be an underestimate for all houses all-electric. Furthermore, it has been pointed out on a number of occasions that the present incidence of high-comfort space heating in New Zealand is relatively low. O'Malley has stated:

The study revealed that the incidence of high comfort space heating was not high. Moreover, it is highly income related—much more so than other forms of consumption. It is also particularly sensitive to fuel pricing, perhaps because the substitution alternatives are more numerous, or because the running costs are more noticeable. Clearly it means that energy consumption could potentially continue to increase faster than real income (67).

19. For an increase in real GDP of 3.5 percent per annum the real GDP per head will have increased by 1.81 by the year 2001 (see appendix C). We could therefore have underestimated the real demand for 2001 by allowing for only a factor of 2 increase in space heating by then. Since the problems inherent in resistance space heating were emphasised on several occasions, especially by the Friends of the Earth (64) and Ecology Action (Otago) (3), we believe that further discussion on this matter is warranted.

20. Shaw and Stephenson in their NZERDC report on heat pumps express the opinion that a suitable level of thermal comfort in New Zealand could correspond to temperatures of 20°C (68°F) in living areas and 15°C (59°F) elsewhere. They concluded that to reach these conditions a fully insulated average New Zealand house (the average being over all climate regions and housing types) needs about 11 000 kWh per annum, and a house uninsulated except for ceilings, about 19 000 kWh per annum for space heating (68). These figures are irrespective of the form of heating, being the actual heat values over and above any thermal gain from solar input, people, appliances, cooking, etc., necessary to maintain the appropriate temperature difference between inside and out. In an attempt to obtain an upper limit to the domestic space heating market we assume that all houses are fully heated to the comfort level defined above, with new houses being fully insulated and existing houses uninsulated (except for ceilings). For the 1.03 million houses existing in the base-year of 1976, 20 000 GWh would be needed for their space heating in the year 2000. Allowing for a 20 percent increase in size of an average new house (the average three-bedroom house is at present only 102 square metres (68)), the addition of another 700 000 houses would require a further 9000 GWh, giving a total of 29 000 GWh for space heating for that year. If this heat was to be provided by electrical resistance methods only, the then total domestic electricity consumption for the year 2000 could be 43 000 GWh, over twice the present consumption for all economic sectors.

21. If, however, such levels of thermal comfort were desired, the relative economics would almost certainly lead to refitting of existing houses to levels of insulation comparable with those of new houses. That is, the space-heating need for the year 2000 could drop to about 20 000 GWh rather than being 29 000 GWh. Furthermore, at these levels of heating it is quite probable that heat pumps would be economic, reducing this figure further to 10 000 GWh (for a coefficient of performance of 2, see paragraph 39), a value little different from the originally estimated value of 8500 GWh. This means that on an overall national basis, conservation techniques (discussed in detail later) are more likely to achieve the house warmth required than the direct use of more electricity in purely resistance heating devices.

22. One other aspect that should be taken into account is a possible increase in summer air-conditioning. However, it has been pointed out by Shaw and Stephenson (68) that in North American conditions air-conditioning systems usually only operate at temperatures above 24°C. In Auckland a daily average of more than 24°C comes only on 0.2 days a year. Shaw and Stephenson thus consider domestic air-conditioning unwarranted.

23. It therefore appears that our original estimate of 22 000 GWh, or from the above discussion, say 23 500 GWh per annum, is a reasonable estimate for the domestic sector in the year 2000. We are not saying that

all houses will be or should be all-electric by that year, nor that all existing houses should be refitted or even that those houses with a high spaceheating load should use heat pumps. We are merely remarking that there appear to be sound economic incentives why the domestic load should not exceed 23 500 GWh per annum in the year 2000, and pointing out the potential impact that resistance space heating could have. We believe furthermore, that because of the large demands that could be made on the energy sector as a whole, the question of space heating deserves further investigation with, as the Friends of the Earth have asked (64), emphasis being placed on the general criteria for thermal comfort.

### Commercial and Industrial Sectors

24. The individual components of the non-domestic sector cannot be as readily identified as those for the domestic. There are, however, exceptions. The major consumers buy their electricity in bulk from the NZED, the greater part of which is for specific well-defined purposes. Again, electricity use in the transport sector is specific. There are uncertainties, if any, only in the commercial and minor industrial sectors. Within the former the pattern of consumption could still, by the year 2001, be similar to that within the domestic sector. However, as noted by the NZED: "The general trend . . . towards increased automation of process will be a significant if small contributor to an increased use of electricity in commerce" (53).

25. In the case of the industrial sector, as implied in the previous section, consumption is essentially for "fixed" purposes. That is, apart from its use for the production of small quantities of specialist process heat, its primary use must be in the area of plant and machinery. This means, in particular, that any question of "saturation" hinges on the extent to which further appliances may be used in the future. We assume, of course, that electricity will not for economic reasons be used for the general production of process heat. On the other hand, as with the commercial sector, automation could be important. The NZED stated:

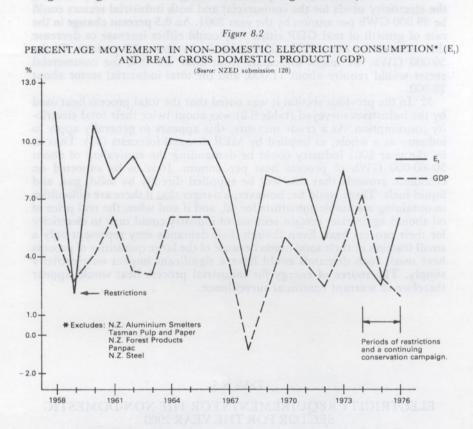
Analysis has shown that electricity consumption per unit of industrial output is rising . . . This continuing trend is interpreted as being the result of the automation of process, the increased use of plant and machinery and improvements in working conditions (53).

26. In a sense this statement stresses that the mode of consumption is not well identified. However, the NZED has also shown for past patterns of consumption (excluding the large forest-based and metal-smelting industries) that there is a strong relationship between the rate of growth of electricity consumption in the non-domestic sector and the rate of growth of real GDP. This is shown in figure 8.2. A mathematical model using the data from 1958 to 1976 has been developed to fit this relationship, and the fit is good (53). This model is discussed in detail in appendix C and considered again later in this chapter.

27. The nature of the model, and the data in figure 8.2 on which it is based, are such that for a constant rate of change in real GDP the rate of growth of electricity in the non-domestic sectors, excluding the large industries, decreases with time, the change being in fact about 0.12 percent a year. That is, for example, for a growth rate of real GDP of 4 percent a year for all years, the model gives the present (1978) growth rate for electricity at 6.6 percent but 7.8 percent for 1968. If the model should be applicable to future growth patterns, then for the same rate of change

of GDP, the corresponding growth rate of electricity will be 4 percent by 2001, implying a saturation level, that is zero growth, in about 60 years.

28. Higher and lower rates of change in real GDP give higher and lower growth rates for electricity, and again since the rate of change of real GDP actually fluctuates from year to year, so does electricity consumption. Table 8.5 gives predictions on this model for the year 2000, corresponding to the requirements of 6500 GWh (including an anticipated 10 percent for transmission losses) in the year 1976 for the non-domestic sector (excluding the large forest-based and metal-smelting industries).



29. Whether the model will still be valid by the year 2001 is of course questionable. However, table 8.5 does give an indication on past patterns of behaviour of the sensitivity of electricity growth to changes in the rate of growth of real GDP. As a reference point, the OECD has implied that for about the next decade the average rate of economic growth in New Zealand could be in the range 3.3–3.5 percent a year (69).

30. If we assume that the ratios implicit in table 8.1 are still relevant to the year 2000, then for a 3.5 percent rate of change of real GDP a year, we would expect from table 8.5 that for the year 2000 the major industries would consume 15 500 GWh, transmission losses included. This is, of course, a completely arbitrary assumption and is merely applying the same model to the forest-based and metal-smelting industries as to the